

About Stockland

We have a long and proud history of creating places that meet the needs of our customers and communities.

OUR STORY

When Stockland was founded in 1952, Ervin Graf had a vision "to not merely achieve growth and profits, but to make a worthwhile contribution to the development of our cities and great country". Pursuing that vision has seen Stockland grow to become one of Australia's largest diversified property groups. We develop and manage retail town centres, logistics, workplace properties, residential communities and retirement living villages. With the benefit of our diverse property skills, we connect different types of properties in shared locations, to create places that inspire people to gather, to share and to live life. We recognise our responsibilities to the environment and are a leader in sustainable business practices. For over 65 years, we have worked hard to grow our portfolio of assets and projects. We have a long and proud history of creating places that meet the needs of our customers and communities.



OUR PROPERTY PORTFOLIO

Stockland is one of Australia's leading diversified property groups. We're active in retail, logistics, workplace properties, residential communities and retirement living villages. This portfolio identifies all of our properties across Australia.

More information on Stockland's activities and an online version of the portfolio data is available at **www.stockland.com.au**

Image: Green Hills, NSW

Property Portfolio

Commercial Property

LogisticsPAGE 10

31 assets

1,297,505 sqm GLA^{1,2}

\$2.9bn ownership interest value³ **\$3.1bn** gross book value³

Workplace

4 assets

PAGE 26

88,005 sqm NLA¹ **\$1.0bn** ownership interest value **\$1.0bn** gross book value

Retail Town Centres

PAGE 32

30 properties

983,609 sqm GLA¹

\$6.0bn ownership interest value

\$6.2bn gross book value

Communities

Residential Communities

PAGE 46

Retirement Living

PAGE 64

51 communities

over 74,000 lots remaining

\$19.8bn end-market value

63 established villages

Over 9,400 units

Over 3,300 units in the development pipleline

\$1.3bn funds employed

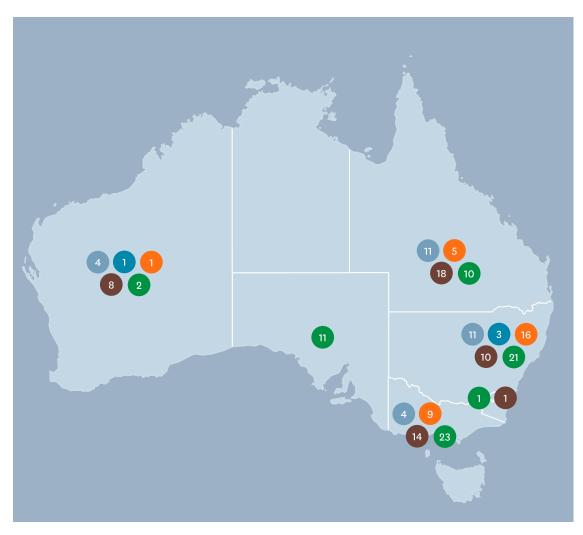
¹ Reflects 100% interest

² GLA excludes development and inventory land

³ Value excludes inventory land

AUSTRALIA

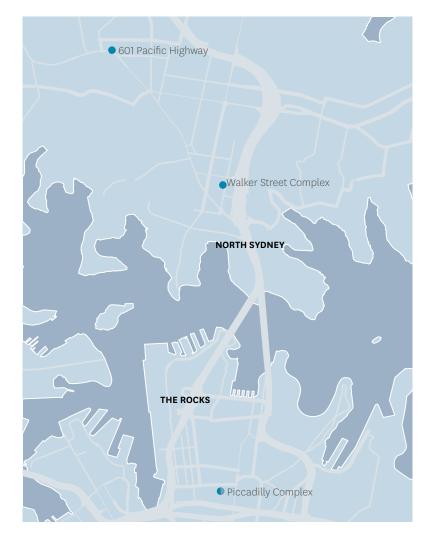
Property portfolio



- Logistics
- Residential Communities
- Retail Town Centres
- Retirement Living
- Workplace

NEW SOUTH WALES

Sydney CBD and North shore

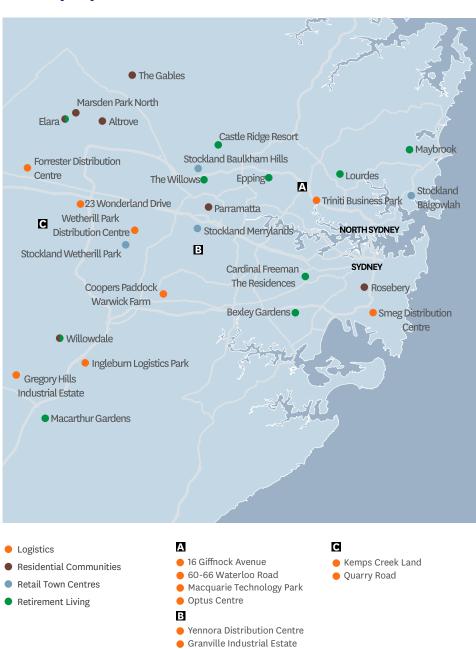


- Retail Town Centres
- Workplace

5

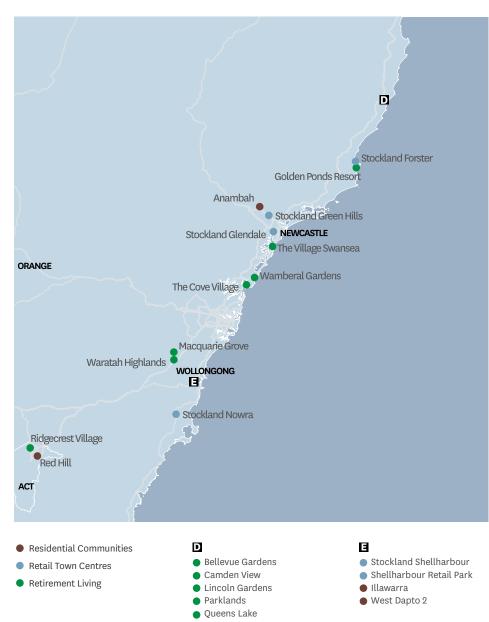
NEW SOUTH WALES

Greater Sydney



NEW SOUTH WALES

North/South Coast Canberra and surrounds



QUEENSLAND

Greater Brisbane



- Residential Communities
- Retirement Living

- Pallara
- 787 Boundary Road, Richlands
- Willawong Distribution Centre

QUEENSLAND

Gold Coast



- Residential Communities
- Retail Town Centres
- Retirement Living

QUEENSLAND

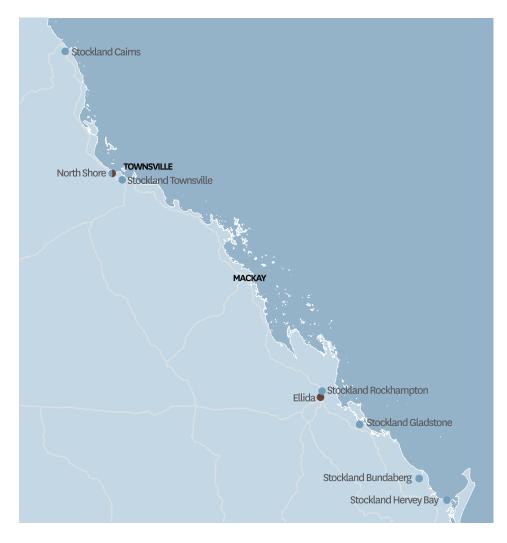
Sunshine Coast



- Residential Communities
- Retail Town Centres
- Retirement Living

QUEENSLAND

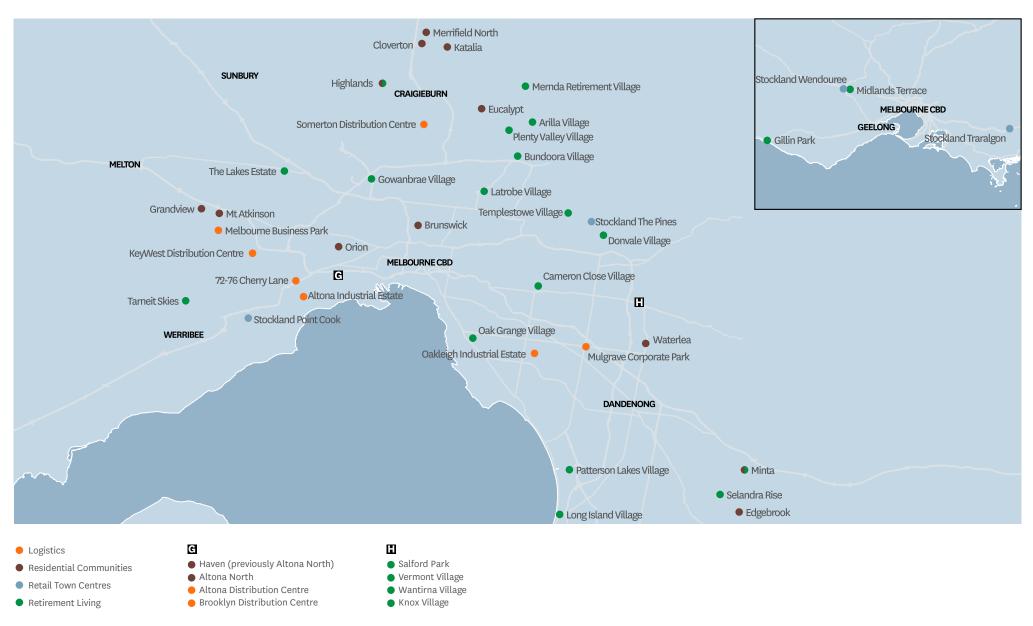
Far North



- Residential Communities
- Retail Town Centres

VICTORIA

Greater Melbourne



9

WESTERN AUSTRALIA

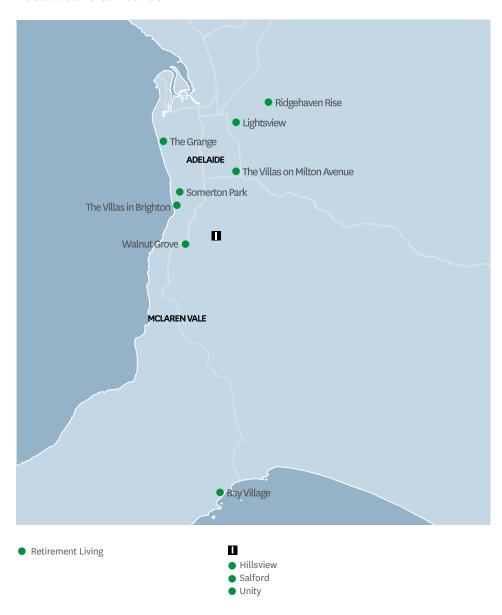
Perth and surrounds



- Logistics
- Residential Communities
- Retail Town Centres
- Retirement Living
- Workplace

SOUTH AUSTRALIA

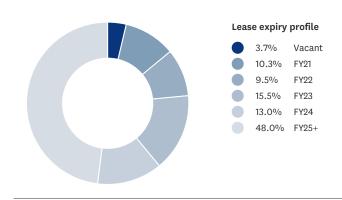
Adelaide and surrounds

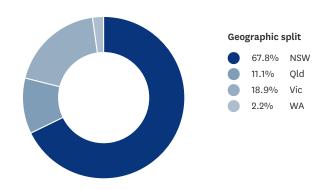


Logistics

Properties are strategically positioned in key locations for logistics, infrastructure and employment.

LOGISTICS PORTFOLIO





Assets

31

¹ Value excludes inventory land.

Ownership interest value¹

\$2.9bn

Gross book value¹

\$3.1bn



Somerton Distribution Centre, Somerton, Vic

This property consists of three warehouse facilities with adjacent boundaries: 20-50 Fillo Drive, a 31,000sqm warehouse; 10 Stubb Street, a modern 21,000sqm distribution facility; and 76-82 Fillo Drive, a modern 19,000sqm industrial building with future expansion potential.



LOGISTICS PORTFOLIO

Page	Property	State	Gross lettable area*	Book value	Funds from operations	FY20 val. Incr/ (decr)	Change	Capitalisation rate	% of Logistics Portfolio#
	Logistics					7 (7			
15	23 Wonderland Drive, Eastern Creek	NSW	23,159 sqm	\$55.0m	\$2.9m	\$7.2m	14.9%	5.00%	1.9%
15	89 Quarry Road, Erskine Park	NSW	11,725 sqm	\$30.0m	\$1.5m	\$2.2m	8.0%	4.75%	1.0%
15	Coopers Paddock, Warwick Farm	NSW	51,102 sqm	\$113.0m	\$5.8m	\$15.6m	16.0%	5.00%	4.0%
16	Forrester Distribution Centre, St Marys	NSW	60,239 sqm	\$78.0m	\$6.7m	\$1.2m	1.6%	6.25%	2.7%
16	Granville Industrial Estate	NSW	48,699 sqm	\$81.3m	\$5.1m	\$7.4m	9.9%	5.75-6.00%	2.8%
16	Ingleburn Logistics Park [†]	NSW	66,004 sqm	\$200.6m	\$10.2m	\$16.5m	8.9%	5.25%	7.0%
17	Smeg Distribution Centre, Botany	NSW	9,492 sqm	\$36.0m	\$1.7m	\$3.9m	12.0%	4.75%	1.3%
17	Wetherill Park Distribution Centre	NSW	16,112 sqm	\$37.0m	\$2.1m	\$4.1m	12.4%	5.75%	1.3%
17	Yennora Distribution Centre	NSW	301,224 sqm	\$523.5m	\$31.1m	\$44.2m	9.3%	5.50%	18.3%
18	787 Boundary Road, Richlands	Qld	7,466 sqm	\$14.0m	\$0.5m	\$(1.4)m	(9.2)%	6.50%	0.5%
18	Hendra Industrial Estate, Brisbane	Qld	84,023 sqm	\$114.0m	\$7.3m	\$(1.0)m	(0.9)%	6.75%	4.0%
18	Willawong Distribution Centre	Qld	18,512 sqm	\$32.0m	\$1.2m	\$15.5m	31.6%	6.00%	1.1%
19	Yatala Distribution Centre	Qld	28,005 sqm	\$42.5m	\$1.2m	\$1.9m	4.1%	6.25%	1.5%
19	72-76 Cherry Lane	Vic	20,492 sqm	\$33.5m	\$2.6m	\$1.0m	3.1%	6.25%	1.2%
19	Altona Distribution Centre	Vic	35,945 sqm	\$43.0m	\$2.6m	\$2.6m	6.5%	5.75-6.00%	1.5%
20	Altona Industrial Estate	Vic	34,270 sqm	\$51.2m	\$3.3m	\$1.3m	2.5%	6.00%	1.8%
20	Brooklyn Distribution Centre	Vic	130,227 sqm	\$134.5m	\$7.1m	\$5.9m	4.6%	5.75%	4.6%
20	KeyWest Distribution Centre, Truganina	Vic	30,488 sqm	\$45.8m	\$1.1m	\$9.1m	24.9%	5.13%	1.6%
21	Oakleigh Industrial Estate, Oakleigh South	Vic	45,490 sqm	\$70.0m	\$4.2m	\$2.6m	3.9%	5.75%	2.5%
21	Somerton Distribution Centre, Somerton	Vic	71,341 sqm	\$64.5m	\$4.9m	\$0.8m	1.3%	6.25-6.50%	2.3%
21	Balcatta Distribution Centre	WA	26,392 sqm	\$63.5m	\$3.5m	\$5.7m	9.8%	6.25%	2.2%
			1,120,407 sqm	\$1,862.9m	\$106.6m				65.1%
	Logistics Inventory Land ⁺								
22	Gregory Hills Industrial Estate	NSW	N/A	N/A	N/A	N/A	N/A	N/A	N/A
22	Melbourne Business Park	Vic	N/A	N/A	N/A	N/A	N/A	N/A	N/A
				N/A	N/A				
	Logistics Development Land [§]								
22	Kemps Creek Land^	NSW	N/A	N/A	N/A	N/A	N/A	N/A	N/A
23	39 Silica Street, Carole Park	Qld	60,000 sqm	\$75.3m	N/A	\$(2.2)m	(2.7)%	5.25%-6.00%	2.7%
	Yatala Distribution Centre	Qld	16,000 sqm	\$5.8m	N/A			N/A	0.2%
	Willawong Distribution Centre	Qld	80,000 sqm	\$32.7m	N/A			N/A	1.1%
			156,000 sqm	\$113.8m					4.0%

LOGISTICS PORTFOLIO (CONTINUED)

Page	Property	State	Gross lettable area*	Book value	Funds from operations	FY20 val. Incr/ (decr)	Change	Capitalisation rate	% of Logistics Portfolio#
	Business Parks								
23	16 Giffnock Avenue, Macquarie Park	NSW	11,525 sqm	\$69.0m	\$4.0m	\$4.5m	7.00%	6.00%	2.4%
23	60-66 Waterloo Road, Macquarie Park	NSW	17,407 sqm	\$130.0m	\$7.8m	\$14.7m	12.70%	5.875-6.00%	4.6%
24	M_Park, Macquarie Park ^{††}	NSW	15,111 sqm	\$61.0m	\$3.3m	\$2.9m	5.00%	N/A	2.1%
24	Optus Centre, Macquarie Park [‡]	NSW	84,194 sqm	\$291.7m	\$16.7m	\$53.0m	22.20%	5.00%	10.2%
24	Triniti Business Park, North Ryde	NSW	27,798 sqm	\$213.0m	\$13.5m	\$19.4m	9.10%	5.75%	7.5%
25	Mulgrave Corporate Park	Vic	21,063 sqm	\$98.0m	\$4.8m	\$(1.4)m	(1.40)%	6.75%	3.4%
			177,098 sqm	\$862.7m	\$50.1m				30.2%
	Business Parks Development Land [§]								
	Triniti Business Park, North Ryde (Dev)	NSW	N/A	\$19.6m	N/A				0.7%
			1,297,505 sqm	\$19.6m					0.7%

- * Excludes hardstand and vehicle storage and reflects 100% interest. NLA refers to Business Parks only
- # Book value
- † Includes Stage 3 development land of 15.5 hectares
- + Assets are held as inventory therefore not included in total lettable area or book value
- § Lettable area is estimated on completion, not included in total lettable area
- Exercise of the options is subject to conditions including rezoning and FIRB approval
- †† Book value represents asset valued as a development site
- # Book value represents Stockland's 51% ownership interest



23 WONDERLAND DRIVE, EASTERN CREEK

Located in the key western Sydney industrial market of Eastern Creek with excellent access to the M4 and M7 interchange, the property consists of a modern freestanding warehouse with a GLA of $\sim\!23,000\text{sqm}$. The property is fully leased to Icehouse Logistics.



89 QUARRY ROAD, ERSKINE PARK

This 11,700sqm contemporary warehouse is in Erskine Park, one of Sydney's premier industrial locations. The property is close to the M4/M7 interchange and is fully leased to Viscount Plastics.



COOPERS PADDOCK, WARWICK FARM

Situated at Warwick Farm in the heart of south west Sydney, the site offers excellent access to metropolitan Sydney and interstate markets. The 11 hectare prime industrial estate has four buildings totalling 51,100sqm, of which 33,500sqm is leased to Daikin Australia, with the balance leased to Orora Packaging and Colette.

Location: Western Sydney, NSW

15

Acquisition date	Sep 2015
Ownership/title	100%/Freehold
Cost including additions	\$37.1m

Last independent valuation

Date	Jun 2020
Valuation	\$55.0m
Valuation per sqm	\$2,375/sqm
Capitalisation rate	5.00%
Discount rate	6.50%
Gross lettable area	23,159 sqm
Site area	4.3 Ha
Hardstand	-
Weighted average lease expiry	6.2
NABERS	-
Green Star rating	-
Major Tenants	GLA

Icehouse Logistics F	23,159 sqm	

Location: Western Sydney, NSW

Acquisition date	Jan 2016
Ownership/title	100%/Freehold
Cost including additions	\$19.7m

Last independent valuation

Date	Jun 2020
Valuation	\$30.0m
Valuation per sqm	\$2,559/sqm
Capitalisation rate	4.75%
Discount rate	6.25%
Gross lettable area	11,725 sqm
Site area	2.2 Ha
Hardstand	-
Weighted average lease expiry	7.2
NABERS	-
Green Star rating	-

major renants	GLA
Viscount Plastics Pty Ltd	11,725 sqm

Location: South-West Sydney, NSW

Acquisition date	Apr 2015
Ownership/title	100%/Freehold
Cost including additions	\$67.0m

Last independent valuation

Date	Jun 2020
Valuation	\$113.0m
Valuation per sqm	\$2,211/sqm
Capitalisation rate	5.00%
Discount rate	6.25%
Gross lettable area	51,102 sqm
Site area	11.0 Ha
Hardstand	-
Weighted average lease expiry	5.9
NABERS	-
Green Star rating	-

Major Tenants	GLA
Daikin Australia Pty Ltd	33,299 sqm
Orora Packaging Australia Pty Ltd	9,582 sqm
CBCH Australia Pty Ltd (Colette)	8,221 sqm

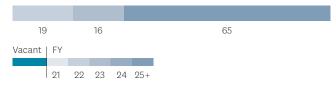
Lease expiry profile %



Lease expiry profile %

Major Toponto

Vacant	FY				
	21	22	23	24	25+





FORRESTER DISTRIBUTION CENTRE, ST MARYS

A modern and flexible facility conveniently located close to rail, the Great Western Highway and the M4 and M7 motorways. The 12 hectare site features drive-around access to all three buildings. The property is currently occupied by O-I Operations, a US Fortune 500 company, and Shaw Fabrics.



Acquisition date	Dec 2013
Ownership/title	100%/Freehold
Cost including additions	\$78.8m

Last independent valuation

Date	Jun 2020
Valuation	\$78.0m
Valuation per sqm	\$1,295/sqm
Capitalisation rate	6.25%
Discount rate	6.75%
Gross lettable area	60,239 sqm
Site area	12.0 Ha
Hardstand	-
Weighted average lease expiry	0.6
NABERS	-
Green Star rating	-

Major Tenants	GLA
O-I Operations Australia Pty Ltd	54,699 sqm
Shaw Fabrics (NSW) Pty Ltd	5,540 sqm



GRANVILLE INDUSTRIAL ESTATE

Situated on a nine hectare site in the established industrial suburb of Granville, 20 kilometres west of the Sydney CBD, Granville Industrial Estate has two modern office and warehouse buildings and a manufacturing facility. The properties are fully leased.

Location: Western Sydney, NSW

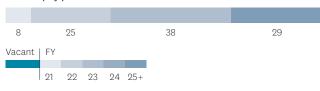
Acquisition date	Apr 2003/Jun 2003
Ownership/title	100%/Freehold
Cost including additions	\$59.3m

Last independent valuation

Date	Jun 2020
Valuation	\$81.3m
Valuation per sqm	\$1,669/sqm
Capitalisation rate	5.75-6.00%
Discount rate	6.75%
Gross lettable area	48,699 sqm
Site area	9.0 Ha
Hardstand	-
Weighted average lease expiry	2.9
NABERS	-
Green Star rating	-

Major Tenants	GLA	
VIP Plastic Packaging Pty Ltd	17,547 sqm	
Ive Group Australia Pty Ltd (Bluestar Gro	oup) 13,203 sqm	
DH Gibson Pty Ltd	10,897 sqm	
Gateway Liquor Wholesalers Pty Ltd	3,434 sqm	

Lease expiry profile %





INGLEBURN LOGISTICS PARK

This 28 hectare site is in the established industrial precinct of Ingleburn, close to the M5 Motorway and other key south western Sydney industrial markets. Stage 1 was completed in 2016 and features a ~29,000sqm logistics facility. Stage 2 was completed in 2018 and features two buildings with a total area of ~37,000sqm. Tenants in the estate include BGC, Bitzer, Next Logistics and TIFS. The balance of the site ~15.5 hectares is leased to Autocare Services until 2024.

Location: South-West Sydney, NSW

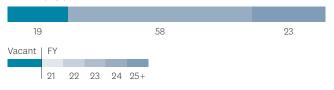
Acquisition date	Jun 2014
Ownership/title	100%/Freehold
Cost including additions	\$129.5m

Last independent valuation

Date	Jun 2020
Valuation	\$200.6m
Valuation per sqm	\$1,939/sqm*
Capitalisation rate	5.25%
Discount rate	6.25%
Gross lettable area	66,004 sqm
Site area	28.0 Ha
Hardstand	-
Weighted average lease expiry	4.3
NABERS	-
Green Star rating	-

Major Tenants	GLA
Next Logistics Pty Ltd	15,687 sqm
Metodiolineum Pty Ltd (TIFS Warehousing & Distribution)	13,346 sqm
BGC (Australia) Pty Ltd	10,439 sqm
Bitzer Australia Pty Ltd	5,115 sqm

^{*} Excluding the value of development land









SMEG DISTRIBUTION CENTRE, BOTANY

The site is located 11 kilometres south of the Sydney CBD and is in close proximity to Port Botany. The property includes a large showroom, office and warehouse with a GLA of ~9,500sqm and is fully leased to Smeg Australia.



WETHERILL PARK DISTRIBUTION CENTRE

Located in the well-established industrial precinct of Wetherill Park, this modern office and warehouse building has drive-around access and a large hardstand. The building is fully leased to Stora Enso Australia and Freight Specialists.



YENNORA DISTRIBUTION CENTRE

One of the largest distribution centres in the southern hemisphere, with more than 300,000sqm of warehousing and 67,000sqm of dedicated container hardstand. The 70 hectare site is located 29 kilometres west of Sydney and operates as an 'intermodal' terminal with rail sidings connected to the Main Southern Rail Line. The site is made up of 11 buildings and around 40 tenancies including Toll Group, Austpac, Qube, AWH, Doble Express, Epson and Silk Contract Logistics.

Location: Western Sydney, NSW

Acquisition date	Jul 2000/Nov 2010
Ownership/title	100%/Freehold
Cost including additions	\$319.1m

Last independent valuation

Date	Jun 2020
Valuation	\$523.5m
Valuation per sqm	\$1,738/sqm
Capitalisation rate	5.50%
Discount rate	6.38%
Gross lettable area	301,224 sqm
Site area	70.0 Ha
Hardstand	67,100 sqm
Weighted average lease expiry	2.9
NABERS	-
Green Star rating	-

Major Tenants	GLA
AWH Pty Ltd (Australian Wool Handlers)	59,385 sqm
Qube Logistics Pty Ltd	44,677 sqm
Austpac Logistics Pty Ltd	38,026 sqm
Toll Transport Pty Ltd	26,052 sqm

Location: South-East Sydney, NSW

Acquisition date	Mar 2015
Ownership/title	100%/Freehold
Cost including additions	\$23.4m

Last independent valuation

Date	Jun 2020
Valuation	\$36.0m
Valuation per sqm	\$3,793/sqm
Capitalisation rate	4.75%
Discount rate	6.25%
Gross lettable area	9,492 sqm
Site area	1.6 Ha
Hardstand	-
Weighted average lease expiry	3.0
NABERS	-
Green Star rating	-

492 sqm

Location: Western Sydney, NSW


Acquisition date	Apr 2003
Ownership/title	100%/Freehold
Cost including additions	\$24.3m

Last independent valuation

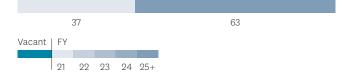
•	
Date	Jun 2020
Valuation	\$37.0m
Valuation per sqm	\$2,296/sqm
Capitalisation rate	5.75%
Discount rate	6.50%
Gross lettable area	16,112 sqm
Site area	4.0 Ha
Hardstand	9,000 sqm
Weighted average lease expiry	3.1
NABERS	-
Green Star rating	-

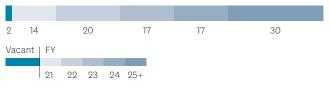
Major Tenants	GLA
Freight Specialists Pty Ltd	10,152 sqm
Stora Enso Australia Pty Ltd	5,960 sqm

Lease expiry profile %



Lease expiry profile %







787 BOUNDARY ROAD, RICHLANDS

Located 250m South of the Ipswich Motorway, 787 Boundary Road was acquired alongside the Carole Park site. Currently occupied by MaxiTRANS, there are plans to expand the site from ~7,500sqm to ~12,500sqm when the tenant relocates into their new Carole Park facility in late 2020.

Location: South Brisbane, Qld

Acquisition date	Dec 2019
Ownership/title	100%/Freehold
Cost including additions	\$15.4m

Last independent valuation

Date	Jun 2020
Valuation	\$14.0m
Valuation per sqm	\$1,875/sqm
Capitalisation rate	6.50%
Discount rate	7.00%
Gross lettable area	7,466 sqm
Site area	2.2 Ha
Hardstand	-
Weighted average lease expiry	3.7
NABERS	-
Green Star rating	-

Major Tenants	GLA
Maxitrans Australia Pty Ltd	7,466 sqm

 $^{^{\}ast}$ Lease expiry subject to break clause to enable tenant to relocate to Carole Park



HENDRA INDUSTRIAL ESTATE, BRISBANE

This industrial estate, with more than 83,000sqm across multiple buildings, is undergoing progressive refurbishment. Most recently, base building upgrades were completed in buildings 20, 21 and 1A. The 15 hectare site is well situated in Brisbane's Trade Coast precinct and boasts excellent road, port and air accessibility. Major tenants include AHG, CV Services and Aramex.

Location: North Brisbane, Qld

Acquisition date	Jul 2000
Ownership/title	100%/Freehold
Cost including additions	\$63.5m

Last independent valuation

Date	Jun 2020
Valuation	\$114.0m
Valuation per sqm	\$1,356/sqm
Capitalisation rate	6.75%
Discount rate	7.25%
Gross lettable area	84,023 sqm
Site area	15.0 Ha
Hardstand	5,100 sqm
Weighted average lease expiry	4.0
NABERS	-
Green Star rating	-

Major Tenants	GLA	
Easy Auto123 Pty Ltd (AHG)	14,810 sqm	
Aramex	9,851 sqm	
CV Services Group Pty Ltd	8,881 sqm	
Queensland Rail Limited	7,902 sqm	



WILLAWONG DISTRIBUTION CENTRE

Willawong Distribution Centre is located 19.5 kilometres south of the Brisbane CBD, midway between the Logan Motorway and the Acacia Ridge Rail Marshalling Yards. The 20 hectare estate can deliver up to 100,000sqm of prime warehousing space. Stage one (~18,500sqm) is fully tenanted by Dotmar, Medline and Apergy. Stage two, comprising ~25,500sqm is currently under construction and is scheduled for completion in late 2020. A further 14 hectares of land is available for future development.

Location: South Brisbane, Qld

Acquisition date	March 2016
Ownership/title	100%/Freehold
Cost including additions	\$43.2m

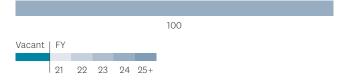
Last independent valuation

Date	Jun 2020
Valuation	\$32m ^{††}
Valuation per sqm	\$1,729/sqm
Capitalisation rate	6.00%
Discount rate	6.50%
Gross lettable area	18,512 sqm
Site area	20.0 Ha
Hardstand	-
Weighted average lease expiry	4.9
NABERS	-
Green Star rating	-

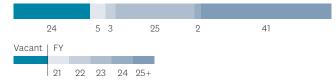
m
III
m
m
-

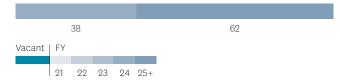
⁺⁺ Valuation figure excludes development land

Lease expiry profile %



Lease expiry profile %







YATALA DISTRIBUTION CENTRE

Yatala Distribution Centre is located 33 kilometres south of the Brisbane CBD and has direct access to the Pacific (M1) Motorway via Darlington Drive. The site has potential for more than 44,000sqm of prime warehousing and distribution facilities. Stages one and two (~28,000sqm) were completed in 2019 and house Crimsafe, Simtech Creations and Ozwide Trading Group with Stage three (~16,000sqm) yet to be constructed.

Location: South Brisbane, Qld

Acquisition date	Nov 2006
Ownership/title	100%/Freehold
Cost including additions	\$63.9m

Last independent valuation

Date	Jun 2020
Valuation	\$42.5m ^{††}
Valuation per sqm	\$1,518/sqm
Capitalisation rate	6.25%
Discount rate	6.75%
Gross lettable area	28,005 sqm
Site area	9.0 Ha
Hardstand	-
Weighted average lease expiry	9.4
NABERS	-
Green Star rating	-

Major Tenants	GLA	
Simtech Creations Pty Ltd	8,784 sqm	
Crimsafe Security Systems Pty Ltd	5,457 sqm	
Oz Wide Trading Group Pty Ltd	4,752 sqm	

++ Valuation figure excludes development land

21 22 23 24 25+

Lease expiry profile %

32

Vacant | FY



72-76 CHERRY LANE

This ten hectare property located in Melbourne's western industrial precinct, 18 kilometres from the CBD, is wholly occupied by Toll Group. The site has a large warehouse with a significant container-rated hardstand and has scope for further redevelopment due to low site coverage.

Location: Melbourne West, Vic

Acquisition date	Feb 2015
Ownership/title	100%/Freehold
Cost including additions	\$31.8m

Last independent valuation

Date	Jun 2020
Valuation	\$33.5m
Valuation per sqm	\$1,635/sqm
Capitalisation rate	6.25%
Discount rate	6.75%
Gross lettable area	20,492 sqm
Site area	9.8 Ha
Hardstand	45,000 sqm
Weighted average lease expiry	0*
NABERS	-
Green Star rating	-

Major Tenants	GLA
Toll Transport Pty Ltd	20,492 sqm

 $^{^{\}star}$ Terms agreed for lease extension of Toll Group.

Lease expiry profile %





ALTONA DISTRIBUTION CENTRE

This fully leased asset in Melbourne's booming west consists of two modern warehouse and distribution facilities with good access to the Port of Melbourne and Western Ring Road. The Toll-Nike warehouse is Australia's first carbon neutral building and the first Green Star Performance rating for the logistics portfolio.

Location: Melbourne West, Vic

Acquisition date	Sep 2006
Ownership/title	100%/Freehold
Cost including additions	\$41.9m

.... 0000

Last independent valuation

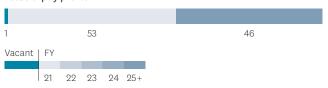
Date	Jun 2020
Valuation	\$43.0m
Valuation per sqm	\$1,196/sqm
Capitalisation rate	5.75-6.00%
Discount rate	6.50-6.75%
Gross lettable area	35,945 sqm
Site area	13.0 Ha
Hardstand	-
Weighted average lease expiry	4.3
NABERS	-
Green Star rating	2 (Performance)

-	
ll Transport Pty Ltd	18,727 sqm
aleo Personal Care Pty Ltd	16,888 sqm
	oll Transport Pty Ltd saleo Personal Care Pty Ltd

GLA

Lease expiry profile %

Major Tenants





ALTONA INDUSTRIAL ESTATE

This nine building industrial estate is located in Melbourne's rapidly growing western industrial precinct, close to the Western Ring Road. The fully leased estate offers low site coverage with future redevelopment potential.



BROOKLYN DISTRIBUTION CENTRE

Located just ten kilometres west of the Melbourne CBD, this flexible estate is adjacent to the four-way interchange of West Gate Freeway and the Princes Highway. It features ten warehouses over 22 hectares with future development potential.



KEYWEST DISTRIBUTION CENTRE, TRUGANINA

This recently developed ~30,500sqm warehouse and office facility on a ~five hectare site is currently occupied by two tenants, JB Hi-Fi and BrandLink. The property is located in the key western Melbourne industrial precinct of Truganina with excellent access to metropolitan Melbourne and interstate markets via the Ring Road network.

Location: Melbourne West, Vic

Acquisition date	Jul 2000
Ownership/title	100%/Freehold
Cost including additions	\$31.0m

Last independent valuation

Date	Jun 2020
Valuation	\$51.2m
Valuation per sqm	\$1,493/sqm
Capitalisation rate	6.00%
Discount rate	6.75%
Gross lettable area	34,270 sqm
Site area	15.0 Ha
Hardstand	63,700 sqm
Weighted average lease expiry	2.9
NABERS	-
Green Star rating	-

Major Tenants	GLA
Autonexus Pty Ltd	9,863 sqm
Freight Assist Australia Pty Ltd	5,222 sqm
Monza Imports Pty Ltd	5,049 sqm
Petrogas Pty Ltd	4,877 sqm

Location: Melbourne West, Vic

Acquisition date	Jun 2003
Ownership/title	100%/Freehold
Cost including additions	\$77.2m

Last independent valuation

Date	Jun 2020
Valuation	\$134.5m
Valuation per sqm	\$1,033/sqm
Capitalisation rate	5.75%
Discount rate	6.75%
Gross lettable area	130,227 sqm
Site area	22.0 Ha
Hardstand	10,600 sqm
Weighted average lease expiry	2.4
NABERS	-
Green Star rating	-

Major Tenants	GLA
New Aim Pty Ltd	53,979 sqm
Easy Auto 123 Pty Ltd	8,750 sqm
Novo Shoes Group Pty Ltd	8,523 sqm
Fashion Movers	8,225 sqm

Location: Melbourne West, Vic

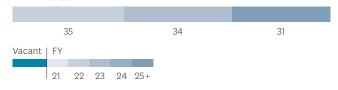
Acquisition date	May 2018
Ownership/title	100%/Freehold
Cost including additions	\$30.9m

Last independent valuation

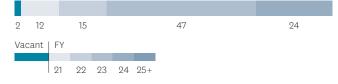
Date	Jun 2020
Valuation	\$45.8m
Valuation per sqm	\$1,502/sqm
Capitalisation rate	5.13%
Discount rate	6.25%
Gross lettable area	30,488 sqm
Site area	5.1 Ha
Hardstand	-
Weighted average lease expiry	6.6
NABERS	-
Green Star rating	-

riajor renants	ULA
JB Hi-Fi Group Pty Ltd	18,011 sqm
Brandlink Pty Ltd	12,477 sqm

Lease expiry profile %



Lease expiry profile %







OAKLEIGH INDUSTRIAL ESTATE, OAKLEIGH SOUTH

This eight hectare industrial estate is well located in Melbourne's south-eastern suburbs, 17 kilometres from the CBD. Recently refurbished, the estate is fully leased to tenants including Specialty Packaging, Avery Dennison and Australia Post.



SOMERTON DISTRIBUTION CENTRE, SOMERTON

This property consists of three warehouse facilities with adjacent boundaries: 20-50 Fillo Drive, a 31,000sqm warehouse; 10 Stubb Street, a modern 21,000sqm distribution facility; and 76-82 Fillo Drive, a modern 19,000sqm industrial building with future expansion potential.

.....

BALCATTA DISTRIBUTION CENTRE

This ten hectare dairy processing plant is located in one of Western Australia's premier industrial precincts, 12 kilometres north of the Perth CBD. It is the largest, single industrial site in Balcatta and is home to the Brownes Dairy head office, processing and distribution centre. The site includes ~two hectares of surplus land available for further development.

Location: Melbourne South East, Vic

Acquisition date	Feb 2007
Ownership/title	100%/Freehold
Cost including additions	\$68.8m

Last independent valuation

Date	Jun 2020
Valuation	\$70.0m
Valuation per sqm	\$1,539/sqm
Capitalisation rate	5.75%
Discount rate	6.50%
Gross lettable area	45,490 sqm
Site area	8.0 Ha
Hardstand	-
Weighted average lease expiry	3.5
NABERS	-
Green Star rating	-

Major Tenants	GLA
Specialty Packaging Group Pty Ltd	22,204 sqm
Australian Postal Corporation	8,730 sqm
Sello Products Pty Ltd	8,334 sqm
Avery Dennison Materials Pty Ltd	4,668 sqm

Location: Melbourne North, Vic

Acquisition date	Jul 2006/Sep 2006
Ownership/title	100%/Freehold
Cost including additions	\$68.7m

Last independent valuation

•	
Date	Jun 2020
Valuation	\$64.5m
Valuation per sqm	\$904/sqm
Capitalisation rate	6.25-6.50%
Discount rate	6.75-7.00%
Gross lettable area	71,341 sqm
Site area	16.0 Ha
Hardstand	-
Weighted average lease expiry	3.6
NABERS	-
Green Star rating	-

Major Tenants	GLA
Toll Transport Pty Ltd	31,185 sqm
Pro-Pac Packaging Group (Aust) Pty Ltd	21,330 sqm
Mainfreight Distribution Pty Ltd	18,826 sqm

Location: North Perth, WA

Acquisition date	Jun 2014
Ownership/title	100%/Freehold
Cost including additions	\$52.0m

Doc 0010

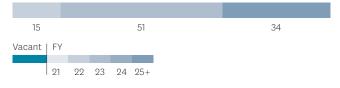
Last independent valuation

Date	Dec 2019
Valuation	\$61.5m
Valuation per sqm	\$2,141/sqm*
Capitalisation rate	6.25%
Discount rate	7.75%
Gross lettable area	26,392 sqm
Site area	10.0 Ha
Hardstand	-
Weighted average lease expiry	14.0
NABERS	-
Green Star rating	-

Major Tenants	GLA
Brownes Food Operations Pty Ltd	26,392 sqm

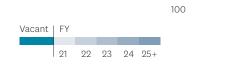
^{*} Excluding the value of development land

Lease expiry profile %



Lease expiry profile %







GREGORY HILLS INDUSTRIAL ESTATE

Gregory Hills Industrial Estate is a 14 hectare master planned industrial estate located between the Gregory Hills bulky goods and Smeaton Grange industrial precincts in south west Sydney. The development site is proposed to be subdivided into small lots ranging from 2,000sqm to 5,500sqm, offering businesses the opportunity to purchase, design and construct customised facilities. Stockland has seen significant early interest in the project.

Location: South-West Sydney, NSW

Acquisition date	Apr-19 (based on date of deposit paid)
Ownership/title	100%/Freehold
Cost including additions	N/A
Last independent valuation	
Date	N/A
Valuation	N/A
Valuation per sqm	N/A
Capitalisation rate	N/A
Discount rate	N/A
Gross lettable area	N/A
Site area	N/A
Hardstand	N/A
Weighted average lease expiry	N/A
NABERS	N/A
Green Star rating	N/A
Major Tenants	GLA



MELBOURNE BUSINESS PARK

Acquired in a joint venture partnership with Mt Atkinson Holdings, this 260 hectare logistics and business park project is set to become one of the largest of its kind in Melbourne. Located around 25 kilometres west of Melbourne's CBD in the suburb of Truganina, the site benefits from excellent existing and proposed infrastructure including the Western Freeway diamond interchange, and the future Outer Metropolitan Ring Road (OMR) and Western Interstate Freight Terminal (WIFT).

Location: Melbourne West, Vic

Dec-18*
Property Development Agreement/50% freehold on partial land
N/A
N/A
GLA

^{*} Property Development Agreement entered into with options to acquire land parcels



KEMPS CREEK LAND^

Under a joint venture arrangement with Fife Group, Stockland holds an interest# to acquire land at Kemps Creek within the Western Sydney Employment Area to develop more than 70 hectares of prime logistics facilities with the future estate expected to benefit from Government infrastructure investment. The early stages of master planning are underway on a multi stage warehouse development, subject to completing the acquisition by the JV trust currently estimated for 1H21, and all relevant approvals being obtained.

Location: Western Sydney, NSW

Acquisition date	Est. 1H21 (subject to exercise of the options)
Ownership/title	50% / Freehold (subject to completion of the acquisition)
Cost including additions	N/A
Last independent valuation	
Date	N/A
Valuation	N/A
Valuation per sqm	N/A
Capitalisation rate	N/A
Discount rate	N/A
Gross lettable area	N/A
Site area	N/A
Hardstand	N/A
Weighted average lease expiry	N/A
NABERS	N/A
Green Star rating	N/A
Major Tenants	GLA

[#] The Joint Venture trust holds an interest under conditional option agreements to acquire the land. Stockland hold a 50% share of the JV trust

[^] Exercise of the options is subject to conditions including rezoning and FIRB approval



39 SILICA STREET, CAROLE PARK

Note: Lease expiry profile not included for a greenfield site

Located 19km from the Brisbane CBD and surrounded by the Western Industrial hubs of Redbank and Richlands, this ~ten hectare site will house 60,000sqm of new logistics and manufacturing space. Warehouse 1 will provide ~14,000sqm of high clearance industrial space. Warehouse 2 is expected to be completed in late 2020 and will house MaxiTRANS on a 15 year lease for their 14,500sqm manufacturing facility. Warehouse 3 comprising of ~30,000sqm is the next planned stage of construction.

Dec 2019

Location: South Brisbane, Qld

Acquisition date

Ownership/title	100%/Freehold
Cost including additions	\$77.4m
Last independent valuation	
Date	Jun 2020
Valuation	\$75.3m
Valuation per sqm	\$1,263/sqm
Capitalisation rate	5.25%-6.00%
Discount rate	6.75%-7.25%
Gross lettable area	60,000 sqm
Site area	10.0 Ha
Hardstand	-
Weighted average lease expiry	N/A
NABERS	N/A
Green Star rating	N/A
Major Tenants	GLA



16 GIFFNOCK AVENUE, MACQUARIE PARK

Located in Macquarie Park, 12 kilometres north west of the Sydney CBD, the building includes a modern commercial office, an ancillary warehouse and parking for 270 vehicles.

Location: North-West Sydney, NSW

Acquisition date	Jul 2000
Ownership/title	100%/Freehold
Cost including additions	\$35.4m

Last independent valuation

-accimacponaciic rataacion	
Date	Jun 2020
Valuation	\$69.0m
Valuation per sqm	\$5,987/sqm
Capitalisation rate	6.00%
Discount rate	6.50%
Gross lettable area	11,525 sqm
Site area	1.3 Ha
Hardstand	
Weighted average lease expiry	2.9
NABERS	4.5 (Energy) 3.5 (Water)
Green Star rating	2 stars (Performance)
Major Tenants	GLA
Apotex Ptv I td	1.951 sam

1,820 sqm

1,777 sqm

1,672 sqm



60-66 WATERLOO ROAD, MACQUARIE PARK

The property is located in Macquarie Park, 12 kilometres north west of the Sydney CBD. 60 Waterloo Road comprises a modern office, laboratory and warehouse building leased to Laverty Pathology. 66 Waterloo Road offers A-grade office accommodation and is fully leased to Yokogawa, Becton Dickinson and Janssen Cilag.

.....

Location: North-West Sydney, NSW

Acquisition date	Oct 2000
Ownership/title	100%/Freehold
Cost including additions	\$56.6m

Last independent valuation

Date	Jun 2020
Valuation	\$130.0m
Valuation per sqm	\$7,468/sqm
Capitalisation rate	5.875-6.00%
Discount rate	6.38%
Gross lettable area	17,407 sqm
Site area	1.8 Ha
Hardstand	
Weighted average lease expiry	4.0
NABERS	5.5* (Energy) 4.5* (Water)
Green Star rating	3 stars (Performance)

Major Tenants	GLA
Idameneo Ltd (Laverty Pathology)	7,260 sqm
Janssen Cilag Pty Ltd	4,857 sqm
Becton Dickinson	3,506 sqm
Yokogawa Pty Ltd	1,764 sqm

^{* 66} Waterloo Road only

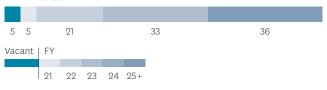
Lease expiry profile %

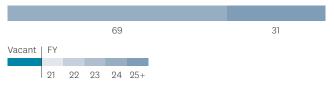
Sonartech Atlas Pty Ltd

Pty Ltd

Alstom Transport Australia Pty Ltd

Nokia Solutions and Networks Australia





RETAIL TOWN RESIDENTIAL RETIREMENT LOGISTICS WORKPLACE 24 **Commercial Property CENTRES COMMUNITIES** LIVING



M_PARK, MACQUARIE PARK

Located in Macquarie Park, this under-developed three hectare site is 12 kilometres north west of the Sydney CBD. The site currently consists of two buildings, 33-39 Talavera Road and 11-17 Khartoum Road. Development approval has now been received for the masterplan and first stage of the M_Park development on this site. The new commercial precinct will integrate office, retail and conference facilities. The first stage of development is expected to commence in late 2020.

Oct 2000

100%/Freehold

Location: North-West Sydney, NSW

Acquisition date

Ownership/title

NABERS

Green Star rating

Cost including additions	\$47.6m
Last independent valuation	
Date	Jun 2020
Valuation	\$61.0m
Valuation per sqm	\$4,037/sqm
Capitalisation rate	N/A
Discount rate	N/A
Gross lettable area	15,111 sqm
Site area	3.0 Ha
Hardstand	
Weighted average lease expiry	3.0

Major Tenants	GLA
Chubb Security Holdings Australia Pty Ltd	9,147 sqm
Wise Medical Pty Ltd	859 sqm
TRED Australia Pty Ltd	678 sqm

N/A

1 stars (Performance)



OPTUS CENTRE, MACQUARIE PARK

One of Australia's largest single tenant office campuses, this prime ~eight hectare site is located in Macquarie Park, 12 kilometres north west of Sydney CBD. Close to key amenities, this integrated campus comprises six low-rise A-grade buildings with more than 84,000sqm of campus space and 2,100 car parking spaces. Optus has agreed to remain in the campus for a further 12 years with the option to extend for up to 10 years, with Stockland to undertake upgrade works to enhance the facilities.

.....

Location: North-West Sydney, NSW

Acquisition date	Jul 2000
Ownership/title	51%/Freehold
Cost including additions	\$177.6m

Last independent valuation

Date	Jun 2020
Valuation	\$291.7m
Valuation per sqm	\$6,794/sqm*
Capitalisation rate	5.00%
Discount rate	6.63%
Gross lettable area	84,194 sqm
Site area	7.6 Ha
Hardstand	
Weighted average lease expiry	13.0
NABERS	5.0 (Energy) NA (Water)
Green Star rating	3 stars (Performance)
Major Tenants	GLA
Optus Administration Pty Ltd	84,194 sqm



TRINITI BUSINESS PARK, NORTH RYDE

Triniti Business Park comprises three A-grade office buildings across three hectares, with a total net lettable area of 27,000sgm. The campus is adjacent to the North Ryde metro station and provides Sydney CBD and district views, housing blue chip companies including Boral Construction Materials, CSR, Downer and Nick Scali. The adjacent site provides opportunity for further development.

Location: North-West Sydney, NSW

Acquisition date	Jun 2001
Ownership/title	100%/Freehold
Cost including additions	\$158.1m

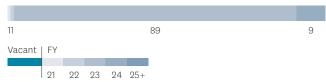
Last independent valuation

Major Tonante	GLA
Green Star rating	3/3/3 [†] star (Performance)
NABERS	5.5 Combined (Energy) 3.5 Combined (Water)
Weighted average lease expiry	5.7
Hardstand	
Site area	2.7 Ha
Gross lettable area	27,798 sqm
Discount rate	6.50%
Capitalisation rate	5.75%
Valuation per sqm	\$7,662/sqm*
Valuation	\$232.6m
Date	Jun 2020

Major Tenants	GLA
Downer EDI Ltd	10,198 sqm
CSR Ltd	5,752 sqm
Boral Construction Materials Ltd	4,962 sqm
Nick Scali Ltd	1,241 sqm

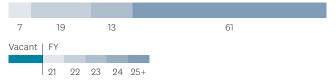
^{*} Excluding the value of development land + Triniti 1, Triniti 2 and Triniti 3 respectively

Lease expiry profile %



Lease expiry profile %





^{* 100%} interest



MULGRAVE CORPORATE PARK

This two hectare business park is in the south eastern suburb of Mulgrave, 25 kilometres from Melbourne CBD. The site enjoys excellent access to the Monash Freeway and arterial roads, Springvale Road, Wellington Road and Ferntree Gully Road. The business park is predominantly leased as the head offices for Kmart Australia and DoTerra.

Location: Melbourne South East, Vic

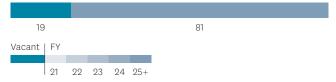
Acquisition date	Apr 2016
Ownership/title	100%/Freehold
Cost including additions	\$99.4m

Last independent valuation

Date	Jun 2020
Valuation	\$98.0m
Valuation per sqm	\$4,653/sqm
Capitalisation rate	6.75%
Discount rate	6.75%
Gross lettable area	21,063 sqm
Site area	2.2 Ha
Hardstand	
Weighted average lease expiry	6.7
NABERS	Exempt/3.0/3.0* (Energy)
	Exempt/4.5/3.5* (Water)
Green Star rating	2/2/1 [*] stars (Performance)

Major Tenants	GLA
Kmart Australia Ltd	15,626 sqm
doTerra Australia Pty Lrd	1,724 sqm
Y & G Garment Pty Ltd	350 sqm

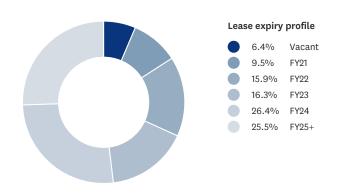
^{* 350} Wellington Road, 352 Wellington Road and 690 Springvale Road respectively

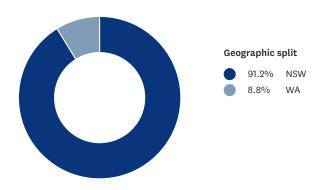


Workplace

Our focus is on growing the portfolio through development and maximising investment returns across the portfolio.

WORKPLACE PORTFOLIO





Assets

4

Ownership interest value

\$1.0bn

Gross book value

\$1.0br



601 Pacific Highway, St Leonards, NSW

A high-profile, 14 storey A-grade office tower located 200 metres east of St Leonards railway station and a short walk to the future Crows Nest Metro station. The property benefits from a ground floor showroom and basement car parking, with the recent addition of a café. IBM occupies eight floors across 7,200sqm, with all upper levels providing district and harbour views. The site has future development potential.



WORKPLACE PORTFOLIO

Page	Property	State	Net lettable area	Book value	FY20 val. Incr/ (decr)	Change	Capitalisation rate	Funds from operations	% of Workplace Portfolio#
30	601 Pacific Highway, St Leonards	NSW	12,600 sqm	\$125.0m	\$8.1m	6.9%	6.00%	\$7.9m	12.0%
30	Piccadilly Complex, Sydney*	NSW	42,108 sqm	\$632.0m	\$4.1m	0.7%	5.25-5.75%	\$27.5m	60.9%
30	Walker Street Complex, North Sydney [†]	NSW	8,165 sqm	\$190.0m	\$17.3m	10.0%	N/A	\$3.8m	18.3%
31	Durack Centre, 263 Adelaide Terrace and 2 Victoria Ave, Perth	WA	25,132 sqm	\$91.2m	\$(15.6)m	(14.6)%	8.75-9.00%	\$11.3m	8.8%
			88,005 sqm	\$1,038.2m				\$50.5m	100%

- # Book value
- Book value and NLA, office component only. Retail component included in Retail Portfolio
- † Book value represents 110, 118 and 122 Walker St as a consolidated development site



601 PACIFIC HIGHWAY, ST LEONARDS

601 Pacific Highway is a high-profile, 14 storey A-grade office tower located 200 metres east of St Leonards railway station and a short walk to the future Crows Nest Metro station. The property benefits from a ground floor showroom and basement car parking, with the recent addition of a café. IBM occupies eight floors across 7,200sqm, with all upper levels providing district and harbour views. The site has future development potential.

Location: St Leonards, NSW

Acquisition date	Jun 2003
Ownership/title	100%/Freehold
Cost including additions	\$76.3m

Last independent valuation

Date	Jun 2020
Valuation	\$125.0m
Valuation per sqm	\$9,921/sqm
Capitalisation rate	6.00%
Discount rate	7.00%
Car parking spaces	154
Net lettable area	12,600 sqm
Weighted average lease expiry	1.2
NABERS	5.0 (Energy) 3.5 (Water)
Green Star rating	3 stars (Performance)

Major Tenants	NLA
IBM Australia Ltd	7,283 sqm
Fleet Partners Pty Ltd	1,818 sqm
Incorp Property Solutions Group Pty Ltd	434 sqm
Vertex Pharmaceutical (Australia) Pty Ltd	424 sqm

Lease expiry profile %





PICCADILLY COMPLEX, SYDNEY*

The Piccadilly Complex includes Piccadilly Tower, an A-grade 32-storey office building, Piccadilly Court, a B-grade 14 storey office building, as well as a two-level retail shopping centre and around 270 car parking spaces. Home to Stockland's head office, the company has acquired 100% ownership of the site and intends to submit a Planning Proposal in 2020 to create an opportunity for future site redevelopment.

Location: 133-145 Castlereagh Street, Sydney CBD, NSW

Acquisition date	Oct 2000
Ownership/title	100%/Leasehold (Expiry 2091)
Cost including additions	\$449.3m

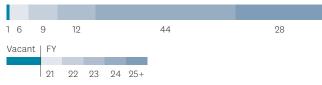
Last independent valuation

Date	Jun 2020
Valuation	\$632.0m
Valuation per sqm	\$15,009/sqm
Capitalisation rate	5.25-5.75%
Discount rate	6.25-6.50%
Car parking spaces	274
Net lettable area	42,108 sqm
Weighted average lease expiry	3.7
NABERS	5.0/4.5† (Energy) 4.0/4.0† (Water)
Green Star rating	6 (Office Interiors - Stockland Office) 3/3† stars (Performance)

Major Tenants	NLA
Stockland Development Pty Ltd	10,250 sqm
The Uniting Church of Australia	4,954 sqm
Property Trust	
GHD Services Pty Ltd	4,567 sqm
The University of Sydney	3,942 sqm
Smartgroup Benefits Pty Ltd	3,264 sqm

^{*}Excludes Retail +Piccadilly Tower and Piccadilly Court respectively

Lease expiry profile %





WALKER STREET COMPLEX, NORTH SYDNEY

Located in the prime North Sydney CBD, 110 Walker Street has 4,400sqm of office and ground floor retail space across seven levels. It includes several sweeping terraces, a thriving café and 80 basement car parking spaces. Stockland's recent acquisitions of the adjacent office buildings at 118 Walker St and 122 Walker St has unlocked exciting opportunities for redevelopment, with a development application expected to be lodged in late 2020 for the consolidated site.

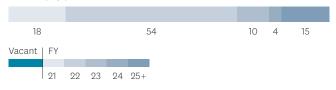
Location: North Sydney CBD, NSW

Acquisition date	Oct 2000/Nov 2019*
Ownership/title	100%/Freehold
Cost including additions	\$156.2m

Last independent valuation

Date	Jun 2020
Valuation	\$190.0m†
Valuation per sqm	\$18,964/sqm+
Capitalisation rate	N/A
Discount rate	N/A
Car parking spaces	120
Net lettable area	8,165 sqm
Weighted average lease expiry	1.9
NABERS	5.0 / N/A* (Energy) 3.0 / N/A* (Water)
Green Star rating	3 stars / N/A* (Performance)

^{*110} Walker St and 118 Walker St respectively



⁺Valuation represents 110, 118 and 122 Walker St as a consolidated development site



DURACK CENTRE, 263 ADELAIDE TERRACE AND 2 VICTORIA AVE, PERTH

Durack Centre is a 13 storey building with 140 car parks. Close to Perth CBD and recreational parks, the complex includes a second building at 2 Victoria Avenue, now known as Optus Centre. This building has a 5-Star Green Star As Built rating and cutting-edge end-of-trip facilities. Both buildings enjoy large floor plates and expansive views across the Swan River.

Location: Perth CBD, WA

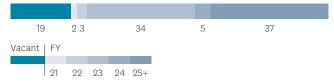
Acquisition date	Oct 2006
Ownership/title	100%/Leasehold (Expiry 2051)
Cost including additions	\$115.6m

Last independent valuation

Date	Jun 2020
Valuation	\$91.2m
Valuation per sqm	\$3,629/sqm
Capitalisation rate	8.75-9.00%
Discount rate	7.25-7.50%
Car parking spaces	140
Net lettable area	25,132 sqm
Weighted average lease expiry	3.6
NABERS	4.5/4.0* (Energy) N/A / N/A* (Water)
Green Star rating	5 (As Built - 2 Victoria Avenue) 2/1*
	star (Performance)

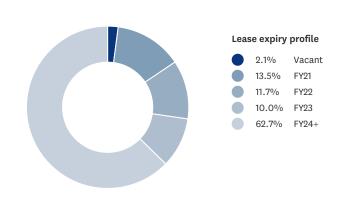
Major Tenants	NLA
Jacobs Group	6,626 sqm
Australian Bureau of Statistics	3,044 sqm
Minister for Works (Main Roads)	2,005 sqm
Optus Administration Pty Ltd	1,908 sqm
Linkforce Hire Pty Ltd	1,757 sqm

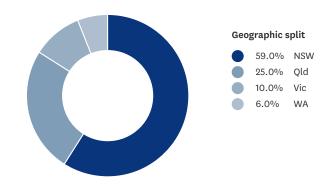
^{*263} Adelaide Tce and 2 Victoria Ave respectively



Stockland is one of the largest retail property owners and managers in Australia.

RETAIL TOWN CENTRE PORTFOLIO





Retail centres

30

Ownership interest value

\$6.0bn

Gross book value

\$6.2bn

Tenants

~3,200

Retail sales

~\$6.2bn



Stockland Baringa, Qld

Opened in August 2019, Stockland Baringa is a neighbourhood centre including a full-line IGA, 13 specialty retailers, commercial floorspace, a tavern and over 300 car spaces. The centre is located in Stockland Aura, one of the largest masterplanned communities in Australia. Plans are also underway to deliver a medical centre and swim school to the community in early 2021.



RETAIL PORTFOLIO

Page	Property	Location	State	Gross lettable area	Book Value	FY20 val. Incr/ (decr)	Change	Capitalisation rate	Funds from operations	% of Retail Portfolio	Annual sales June 2020	Specialty occupancy cost*	Specialty sales†
36	Stockland Balgowlah	Balgowlah	NSW	12,832 sqm	\$145.0m	\$(10.5)m	(6.8)%	6.00%	\$7.6m	2.4%	\$139.5m	18.5%	\$ 7,664/sqm
36	Stockland Baulkham Hills	Baulkham Hills	NSW	18,003 sqm	\$140.1m	\$(14.9)m	(9.6)%	6.50%	\$9.0m	2.3%	\$142.2m	16.6%	\$ 7,195/sqm
36	Stockland Forster	Forster	NSW	38,978 sqm	\$178.0m	\$(13.3)m	(6.9)%	6.50%	\$10.5m	3.0%	\$244.1m	13.2%	\$ 7,939/sqm
37	Stockland Glendale	Newcastle	NSW	51,316 sqm	\$290.0m	\$(43.3)m	(13.0)%	6.25%	\$17.7m	4.9%	\$322.0m	17.5%	\$ 8,814/sqm
37	Stockland Green Hills	East Maitland	NSW	75,136 sqm	\$754.0m	\$(61.5)m	(7.5)%	5.75%	\$37.5m	12.6%	\$518.4m	18.0%	\$ 9,209/sqm
37	Stockland Merrylands	Merrylands	NSW	59,727 sqm	\$513.0m	\$(64.9)m	(11.2)%	5.75%	\$26.8m	8.6%	\$389.4m	18.9%	\$ 9,336/sqm
38	Stockland Nowra	Nowra	NSW	15,658 sqm	\$107.0m	\$(14.4)m	(11.8)%	6.75%	\$6.7m	1.8%	\$155.9m	13.9%	\$ 12,626/sqm
38	Stockland Piccadilly†	Sydney CBD	NSW	3,001 sqm	\$64.6m	\$(17.3)m	(21.1)%	5.50%	\$3.1m	1.1%	\$23.3m	30.8%	\$ 7,952/sqm
38	Stockland Shellharbour§	Shellharbour	NSW	86,005 sqm	\$619.8m	\$(115.1)m	(15.7)%	5.75%*	\$33.3m	10.3%	\$432.6m	16.0%	\$ 8,776/sqm
39	Shellharbour Retail Park [‡]	Shellharbour	NSW	22,118 sqm	\$68.0m	\$(0.5)m	(0.7)%	7.00%	\$4.3m	1.1%	\$114.8m	N/A	N/A
39	Stockland Wetherill Park	Western Sydney	NSW	66,929 sqm	\$648.0m	\$(74.6)m	(10.3)%	5.50%	\$31.9m	10.9%	\$368.8m	20.2%	\$ 8,599/sqm
39	Stockland Baringa [‡]	Baringa	Qld	6,501 sqm	\$21.6m	\$(1.7)m	(7.2)%	6.00%	\$0.8m	0.4%	N/A	N/A	N/A
40	Stockland Birtinya [‡]	Birtinya	Qld	11,509 sqm	\$70.7m	\$(4.9)m	(6.5)%	5.75%-6.25%	\$3.3m	1.2%	\$87.5m	N/A	N/A
40	Stockland Bundaberg	Bundaberg	Qld	23,382 sqm	\$136.5m	\$(9.0)m	(6.2)%	6.75%	\$8.5m	2.3%	\$178.6m	10.4%	\$ 10,982/sqm
40	Stockland Burleigh Complex+	Burleigh Heads	Qld	36,379 sqm	\$178.8m	\$(12.5)m	(6.6)%	6.75% - 7.00%	\$12.1m	3.0%	\$226.0m	12.3%	\$ 8,831/sqm
41	Stockland Cairns	Cairns	Qld	48,856 sqm	\$162.0m	\$(24.1)m	(13.0)%	6.75%	\$10.4m	2.7%	\$258.6m	12.1%	\$ 9,272/sqm
41	Stockland Caloundra	Caloundra	Qld	17,419 sqm	\$93.1m	\$(17.4)m	(15.8)%	6.50%	\$6.6m	1.6%	\$131.8m	12.4%	\$ 12,187/sqm
41	Stockland Gladstone	Gladstone	Qld	29,151 sqm	\$127.1m	\$(9.5)m	(6.9)%	6.75%-7.00%	\$8.4m	2.1%	\$189.9m	13.1%	\$ 10,919/sqm
42	Stockland Hervey Bay	Hervey Bay	Qld	37,070 sqm	\$164.5m	\$(22.1)m	(11.8)%	7.00%	\$10.1m	2.8%	\$225.8m	12.4%	\$ 8,882/sqm
42	Stockland North Shore	North Shore	Qld	5,716 sqm	\$15.2m	\$(2.2)m	(12.4)%	7.00%	\$1.1m	0.3%	\$53.9m	8.4%	\$10,888/sqm
42	Stockland Rockhampton	Rockhampton	Qld	58,305 sqm	\$351.0m	\$(12.3)m	(3.4)%	6.00%	\$18.6m	5.9%	\$354.0m	12.7%	\$ 9,308/sqm
43	Stockland Townsville#^	Townsville	Qld	59,427 sqm	\$164.0m	\$(20.1)m	(10.9)%	6.00%-6.75%	\$8.9m	2.7%	\$328.7m	14.5%	\$ 8,821/sqm
43	Stockland Point Cook	Point Cook	Vic	44,120 sqm	\$210.0m	\$(28.4)m	(11.9)%	6.75%	\$13.8m	3.5%	\$243.0m	14.0%	\$ 6,558/sqm
43	Stockland The Pines	Doncaster East	Vic	25,107 sqm	\$148.6m	\$(40.2)m	(21.3)%	6.25%	\$10.6m	2.5%	\$172.2m	22.8%	\$ 6,103/sqm
44	Stockland Traralgon	Traralgon	Vic	20,007 sqm	\$83.0m	\$(14.1)m	(14.5)%	7.50%	\$7.2m	1.4%	\$142.2m	14.3%	\$ 7,593/sqm
44	Stockland Wendouree [‡]	Wendouree	Vic	27,741 sqm	\$158.0m	\$(21.6)m	(12.0)%	6.75%	\$10.2m	2.6%	\$193.0m	N/A	N/A
44	Stockland Baldivis [‡]	Baldivis	WA	34,919 sqm	\$182.0m	\$(7.0)m	(3.7)%	6.50%	\$10.0m	3.0%	\$243.5m	N/A	N/A
45	Stockland Bull Creek	Bull Creek	WA	16,644 sqm	\$67.4m	\$(22.1)m	(24.7)%	6.75%	\$5.2m	1.1%	\$108.7m	12.8%	\$ 10,415/sqm
45	Stockland Harrisdale	Newhaven	WA	11,783 sqm	\$57.0m	\$(0.6)m	(1.0)%	6.50%	\$3.6m	1.0%	\$101.5m	12.4%	\$ 7,410/sqm
45	Stockland Riverton	Riverton	WA	19,870 sqm	\$54.0m	\$(8.5)m	(13.6)%	6.75%	\$4.2m	0.9%	\$131.3m	14.9%	\$ 7,332/sqm
				983,609 sqm	\$5,972.0m				\$342.0m	100%			

^{*} Occupancy cost has been adjusted for COVID related abatements and capped occupancy rebates, and tenants that have been on leases less than 12 months have been excluded from the calculation

NB Excludes capital works in progress and sundry properties

[†] This is based on the MLA calculation

[‡] Assets under development or still in stabilisation mode; Transitional MAT

Book value includes Lamerton House and Greater Union Cinema

[#] Includes Townsville Nathan Street

Book value represents Stockland's 50% ownership

⁺ Includes Stockland Burleigh Central



STOCKLAND BALGOWLAH

Located in the northern suburbs of Sydney, the centre occupies 13,000sqm of a mixed-use development with 240 residential apartments. The centre includes Coles, Harbord Growers Market, Fitness First Platinum and more than 60 specialty stores, including a quality fresh food market, a fashion precinct and more than 700 car parking spaces. The second level is an open air plaza with a number of restaurants and service offerings.

Location: Balgowlah, NSW

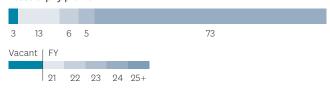
Acquisition date	2001
Ownership/title	100%/Freehold
Cost including additions	\$136.8m
Refurbishment history	2007

Last independent valuation

Jun 2020
\$145.0m
\$11,300/sqm
6.00%
7.00%
736
12,832 sqm
\$139.5m
18.5%
5.6
1.5 (Energy) 2.0 (Water)
N/A

Major tenants	GLA	Lease Expiry
Coles	4,443 sqm	Jun 2029

Lease expiry profile %





STOCKLAND BAULKHAM HILLS

Conveniently located near the intersection of two arterial roads within the Hills Shire, Stockland Baulkham Hills is 30 kilometres north west of the Sydney CBD. The centre features Woolworths, Coles, ALDI, Panetta Mercato and Red Dollar. The centre also includes more than 75 specialty stores and services including a 200 seat food precinct, more than 800 car parking spaces and an outdoor children's play area supported by surrounding retailers Little Rock Café and Charlie Lovett.

Location: Baulkham Hills, NSW

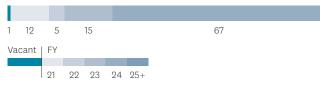
Acquisition date	Sep 1982
Ownership/title	100%/Freehold
Cost including additions	\$101.2m
Refurbishment history	2020, 2008

Last independent valuation

Date	Dec 2019
Valuation	\$152.0m
Valuation per sqm	\$8,443/sqm
Capitalisation rate	6.50%
Discount rate	7.25%
Car parking spaces	840
Gross lettable area	18,003 sqm
Annual sales June 2020	\$142.2m
Specialty occupancy cost	16.6%
Weighted average lease expiry	5.2
NABERS	4.5 (Energy) 2.0 (Water)
Green Star rating	3.0 (Performance)

Major tenants	GLA	Lease Expiry
Woolworths	3,855 sqm	Jul 2027
Coles	3,034 sqm	Jun 2027
ALDI	1,495 sqm	Sep 2029

Lease expiry profile %





STOCKLAND FORSTER

Located on the mid-north coast of NSW, this town centre includes Coles, Woolworths, ALDI, Kmart and Cotton On Mega. The centre has 80 specialty stores, an outdoor take-away food/café precinct, a children's play area and well-equipped parents' facilities. The adjoining retail park has seven large-format retail tenancies including Bunnings Warehouse and Hungry Jacks, which opened in May 2020.

.....

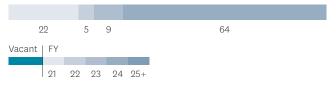
Location: Forster, NSW

Acquisition date	Jul 2003/May 2010
Ownership/title	100%/Freehold
Cost including additions	\$131.0m
Refurbishment history	2020, 2008

Last independent valuation

Date	Jun 2020
Valuation	\$178.0m
Valuation per sqm	\$4,567/sqm
Capitalisation rate	6.50%
Discount rate	7.00%
Car parking spaces	1,409
Gross lettable area	38,978 sqm
Annual sales June 2020	\$244.1m
Specialty occupancy cost	13.2%
Weighted average lease expiry	5.4
NABERS	6.0 (Energy) 4.5 (Water)
Green Star rating	3.0 (Performance)

Major tenants	GLA	Lease Expiry
Bunnings	8,310 sqm	Mar 2024
Kmart	6,938 sqm	Aug 2031
Coles	4,157 sqm	Jun 2033
Woolworths	3,800 sqm	Nov 2030
ALDI	1,570 sqm	Aug 2029





STOCKLAND GLENDALE

Located on the northern fringe of Lake Macquarie, this centre was the first of the true super centre outdoor shopping concepts combining retail, leisure and entertainment on a ~20 hectare site. The centre is anchored by Coles, Woolworths, Kmart, Target, Event Cinemas and 10 mini-majors including TK Maxx, Rebel Sport and Cotton On Mega. There are more than 70 specialty stores and convenient parking for more than 2,300 cars.

.....

Location: Newcastle, NSW

Acquisition date	Mar 1996
Ownership/title	100%/Freehold
Cost including additions	\$117.8m
Refurbishment history	2006

Last independent valuation

Date	Jun 2020
Valuation	\$290.0m
Valuation per sqm	\$5,651/sqm
Capitalisation rate	6.25%
Discount rate	7.00%
Car parking spaces	2,278
Gross lettable area	51,316 sqm
Annual sales June 2020	\$322.0m
Specialty occupancy cost	17.5%
Weighted average lease expiry	3.0
NABERS	6.0 (Energy) 4.0 (Water)
Green Star rating	3.0 (Performance)

Major tenants	GLA	Lease Expiry
Target	8,522 sqm	Jul 2021
Kmart	6,425 sqm	Nov 2020
Events Cinemas	5,324 sqm	Dec 2021
Coles	5,109 sqm	Mar 2026
Woolworths	4,952 sqm	Mar 2026

Lease expiry profile %

	27				3
Vacant	FY				
	21	22	23	24	25+



STOCKLAND GREEN HILLS

This award winning retail town centre underwent a \$421 million expansion in June 2018. Located 26km north west of the Newcastle CBD, this regional centre is anchored by David Jones, Woolworths, Coles, Big W and Target. There are also 13 mini-majors including H&M and JB Hi-Fi, an indoor and outdoor 1,700-seat dining precinct including The Bavarian, a seven-screen HOYTS Lux cinema complex, plus more than 240 specialty stores.

Location: East Maitland, NSW

Acquisition date	Dec 2000
Ownership/title	100%/Freehold
Cost including additions	\$535.0m
Refurbishment history	2018

Last independent valuation

Jun 2020
\$754.0m
\$10,035/sqm
5.75%
6.75%
3,120
75,136 sqm
\$518.4m
18.0%
5.8
5.0 (Energy) 3.0 (Water)
5.0 (As Built) 2.0 (Performance)

Major tenants	GLA	Lease Expiry
Big W	8,024 sqm	Sep 2022
David Jones	6,225 sqm	Mar 2028
Target	5,936 sqm	Nov 2032
Woolworths	4,871 sqm	Sep 2022
Coles	3,702 sqm	Sep 2022

Lease expiry profile %

143			38		
Vacant	FY				
	21	22	23	24	25+



STOCKLAND MERRYLANDS

Twenty five kilometres west of the Sydney CBD and adjacent to rail, this retail town centre is a hub for food and fashion, and has serviced the local community since 1972. The centre includes six major retailers: ALDI, Coles, Woolworths, Big W, Kmart and Target. There are also five mini-majors and more than 200 specialty stores including a child care facility located on the rooftop.

Location: Merrylands, NSW

Acquisition date	Sep 1982
Ownership/title	100%/Freehold
Cost including additions	\$448.6m
Refurbishment history	2013

Last independent valuation

Date	Jun 2020
Valuation	\$513.0m
Valuation per sqm	\$8,859/sqm
Capitalisation rate	5.75%
Discount rate	6.75%
Car parking spaces	2,965
Gross lettable area	59,727 sqm
Annual sales June 2020	\$389.4m
Specialty occupancy cost	18.9%
Weighted average lease expiry	6.2
NABERS	4.5 (Energy) 2.5 (Water)
Green Star rating	4.0 (Design) 3.0 (Performance)

Major tenants	GLA	Lease Expiry
Big W	7,900 sqm	Oct 2032
Kmart	7,159 sqm	Nov 2023
Target	6,088 sqm	Nov 2028
Coles	4,487 sqm	Dec 2031
Woolworths	3,820 sqm	Oct 2032

1 9	10	(9			71	
Vacant	FY						
	21	22	23	24	25+		

38 Commercial Property LOGISTICS WORKPLACE RETAIL TOWN RESIDENTIAL RETIREMENT CENTRES COMMUNITIES LIVING



STOCKLAND NOWRA

A sub-regional centre conveniently located on the Princes Highway, a major arterial road, 160 kilometres south of Sydney. The centre is anchored by Kmart, Woolworths and more than 50 specialty stores. The centre has six hectares of zoned land adjacent to the site with development approval.

Location: Nowra, NSW

Acquisition date	Jun 2003
Ownership/title	100%/Freehold
Cost including additions	\$73.9m
Refurbishment history	

Last independent valuation

Date	Jun 2020
Valuation	\$107.0m
Valuation per sqm	\$6,834/sqm
Capitalisation rate	6.75%
Discount rate	7.50%
Car parking spaces	818
Gross lettable area	15,658 sqm
Annual sales June 2020	\$155.9m
Specialty occupancy cost	13.9%
Weighted average lease expiry	5.8
NABERS	4.5 (Energy) 4.5 (Water)
Green Star rating	3.0 (Performance)

Major tenants	GLA	Lease Expiry
Kmart	7,190 sqm	Nov 2023
Woolworths	4,230 sqm	Jul 2034

Lease expiry profile %



STOCKLAND PICCADILLY+

A two-level shopping centre located in Sydney's premier CBD retail precinct, 100 metres from Pitt Street Mall and opposite the Sheraton Grand Sydney Hyde Park and Hilton Sydney hotels. The centre is situated within Sydney's A-Grade office precinct and benefits from main entrances off Pitt and Castlereagh Streets. Stockland Piccadilly includes more than 30 specialty stores over two levels.

Location: Sydney CBD, NSW

Acquisition date	Oct 2000
Ownership/title	100%/Leasehold
Cost including additions	\$63.9m
Refurbishment history	

Last independent valuation

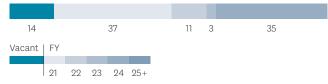
Date	Jun 2020
Valuation	\$64.6m
Valuation per sqm	\$21,526/sqm
Capitalisation rate	5.50%
Discount rate	6.50%
Car parking spaces	N/A
Gross lettable area	3,001 sqm
Annual sales June 2020	\$23.3m
Specialty occupancy cost	30.8%
Weighted average lease expiry	2.6
NABERS	N/A
Green Star rating	N/A

†Retail only	

Lease Expiry

Lease expiry profile %

Major tenants





STOCKLAND SHELLHARBOUR

The major regional centre is located on the south coast of NSW and is the largest retail town centre located within the trade area. It includes Myer, Kmart, Target, Coles, Woolworths, 14 mini-majors and more than 220 specialty stores. The centre boasts a redeveloped alfresco casual dining precinct which includes Hanok Korean BBQ as the newest addition and, an adjacent free-standing Greater Union theatre complex. The centre also includes two play areas and five-star parents' facilities. There is ~three hectares of additional land for future development.

Location: Shellharbour, NSW

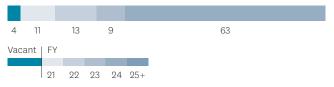
Acquisition date	Jun 2003
Ownership/title	100%/Freehold
Cost including additions	\$529.9m
Refurbishment history	2016, 2013

Last independent valuation

Date	Jun 2020
Valuation	\$619.8m
Valuation per sqm	\$7,207/sqm
Capitalisation rate	5.75%*
Discount rate	6.75%
Car parking spaces	3,607
Gross lettable area	86,005 sqm
Annual sales June 2020	\$432.6m
Specialty occupancy cost	16.0%
Weighted average lease expiry	7.1
NABERS	5.0 (Energy) 2.5 (Water)
Green Star rating	4.0 (As Built) 3.0 (Performance)

Major tenants	GLA	Lease Expiry
Myer	11,939 sqm	May 2038
Target	7,154 sqm	Jul 2025
Kmart	6,600 sqm	May 2032
Coles	4,660 sqm	May 2032
Woolworths	3,876 sqm	Dec 2032

^{*} Retail centre only



39 Commercial Property LOGISTICS WORKPLACE RETAIL TOWN RESIDENTIAL RETIREMENT CENTRES COMMUNITIES LIVING



SHELLHARBOUR RETAIL PARK

A strategically significant property located on a 7.5 hectare site, close to Stockland Shellharbour. This retail park development is anchored by Woolworths, Dan Murphy's and Chemist Warehouse. The centre recently saw the opening of more large format retail tenancies including TK Maxx, Rebel Sport, Baby Bunting, Roni's and Petbarn.

Location: Shellharbour, NSW

Acquisition date	Jun 2003
Ownership/title	100%/Freehold
Cost including additions	\$62.0m
Refurbishment history	2020, 2019, 2018

Last independent valuation

Date	Jun 2020
Valuation	\$68.0m
Valuation per sqm	\$3,074/sqm
Capitalisation rate	7.00%
Discount rate	8.00%
Car parking spaces	789
Gross lettable area	22,118 sqm
Annual sales June 2020	\$114.8m
Specialty occupancy cost	N/A
Weighted average lease expiry	6.6
NABERS	N/A
Green Star rating	N/A

Major tenants	GLA	Lease Expiry
Woolworths	4,417 sqm	Nov 2028
Dan Murphy's	1,503 sqm	Sep 2025

^{*}Transitional MAT

Lease expiry profile %

4 2 4						90			
Vacant	FY								
	21	22	23	24	25+				



STOCKLAND WETHERILL PARK

This retail town centre is a community hub for the Wetherill Park trade area, providing customers with the Kinchin Lane dining precinct. The centre also includes Coles, Woolworths, Big W, Target, 10 mini-majors, over 180 specialty stores and an entertainment and leisure precinct with a 12-screen HOYTS cinema and 24-hour gym. It also offers a full range of medical and dental services.

Location: Western Sydney, NSW

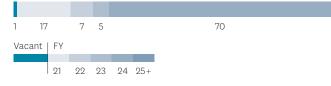
Acquisition date	Aug 1983
Ownership/title	100%/Freehold
Cost including additions	\$359.4m
Refurbishment history	2016

Last independent valuation

Date	Jun 2020
Valuation	\$648.0m
Valuation per sqm	\$9,682/sqm
Capitalisation rate	5.50%
Discount rate	6.75%
Car parking spaces	2,637
Gross lettable area	66,929 sqm
Annual sales June 2020	\$368.8m
Specialty occupancy cost	20.2%
Weighted average lease expiry	7.4
NABERS	4.0 (Energy) 2.0 (Water)
Green Star rating	5.0 (As Built) 3.0 (Performance)

Major tenants	GLA	Lease Expiry
Big W	8,097 sqm	Jun 2025
Target	7,020 sqm	Jul 2028
Hoyts	5,313 sqm	Nov 2043
Woolworths	4,346 sqm	Jun 2021
Coles	4,193 sqm	Dec 2035

Lease expiry profile %





STOCKLAND BARINGA

Opened in August 2019, Stockland Baringa is a neighbourhood centre including a full-line IGA, 13 specialty retailers, commercial floorspace, a tavern and over 300 car spaces. The centre is located in Stockland Aura, one of the largest masterplanned communities in Australia. Plans are also underway to deliver a medical centre and swim school to the community in early 2021.

Location: Baringa, Qld

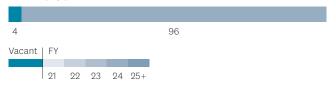
Acquisition date	2004
Ownership/title	100%/Freehold
Cost including additions	\$22.0m
Refurbishment history	2020

Last independent valuation

Date	Jun 2020
Valuation	\$21.6m
Valuation per sqm	\$3,323/sqm
Capitalisation rate	6.00%
Discount rate	7.25%
Car parking spaces	306
Gross lettable area	6,501 sqm
Annual sales June 2020	N/A
Specialty occupancy cost	N/A
Weighted average lease expiry	7.8
NABERS	N/A
Green Star rating	N/A
dicensia rating	N/A

Major tenants	GLA	Lease Expiry
Supa IGA	2,024 sqm	Aug 2029

^{*} Transitional MAT





STOCKLAND BIRTINYA

Stockland Birtinya is centrally located on the Sunshine Coast and is the major retail component of Stockland's Oceanside residential community development. The centre has a GLA of ~11,000sqm including Coles, ALDI, two mini-major tenants and over 30 specialty stores alongside the Malt Shovel Taphouse and the Night Quarter food and entertainment precinct which is due to open in late 2020.

Location: Birtinya, Qld

Acquisition date	2004
Ownership/title	100%/Freehold
Cost including additions	\$86.8m
Refurbishment history	2019

Last independent valuation

Date	Jun 2020
Valuation	\$70.7m
Valuation per sqm	\$6,139/sqm
Capitalisation rate	5.75%-6.25%
Discount rate	7.25%-7.50%
Car parking spaces	571
Gross lettable area	11,509 sqm
Annual sales June 2020	\$87.5m
Specialty occupancy cost	N/A
Weighted average lease expiry	7.2
NABERS	6.0 (Energy) 3.5 (Water)
Green Star rating	5 (Design & As Built)

Major tenants	GLA	Lease Expiry
Coles	3,837 sqm	Dec 2033
ALDI	1,701 sqm	Dec 2028

^{*} Transitional MAT

Lease expiry profile %

3 2						95	
Vacant	FY						
	21	22	23	24	25+		



STOCKLAND BUNDABERG

The centre is a well-established local shopping destination in an expanding retail and commercial precinct. It is anchored by Woolworths, Big W, JB Hi-Fi and Best & Less and has more than 70 specialty stores, including Australia Post and a broad range of services plus an external dining precinct.

Location: Bundaberg, Qld

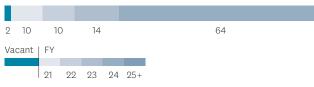
Acquisition date	Oct 2014
Ownership/title	100%/Freehold
Cost including additions	\$140.4m
Refurbishment history	2018

Last independent valuation

Date	Jun 2020
Valuation	\$136.5m
Valuation per sqm	\$5,838/sqm
Capitalisation rate	6.75%
Discount rate	7.50%
Car parking spaces	1,281
Gross lettable area	23,382 sqm
Annual sales June 2020	\$178.6m
Specialty occupancy cost	10.4%
Weighted average lease expiry	7.4
NABERS	6.0 (Energy) 3.5 (Water)
Green Star rating	3.0 (Performance)

Major tenants	GLA	Lease Expiry
Big W	8,173 sqm	Sep 2036
Woolworths	4,184 sqm	Sep 2023

Lease expiry profile %





STOCKLAND BURLEIGH COMPLEX+

A fully enclosed retail town centre located on the Gold Coast, 80 kilometres south of Brisbane. Situated near the intersection of two arterial roads and just 1.4 kilometres from Burleigh Beach, the centre is anchored by Big W, refurbished Woolworths and ALDI. The centre also boasts six mini-majors and more than 90 specialty stores, alongside an external-facing dining precinct. Adjacent to the Stockland Burleigh Heads is Stockland Burleigh Central, which consists of two small, well-located bulky goods sites.

Location: Burleigh Heads, Qld

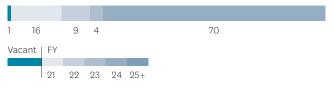
Acquisition date	Aug 2003
Ownership/title	100%/Freehold
Cost including additions	\$165.0m
Refurbishment history	2017

Last independent valuation

Date	Jun 2020
Valuation	\$178.8m
Valuation per sqm	\$4,915/sqm
Capitalisation rate	6.75% - 7.00%
Discount rate	7.50% - 8.00%
Car parking spaces	1,688
Gross lettable area	36,379 sqm
Annual sales June 2020	\$226.0m
Specialty occupancy cost	12.3%
Weighted average lease expiry	3.7
NABERS	5.0 (Energy) 5.0 (Water)
Green Star rating	3.0 (Performance)

Major tenants	GLA	Lease Expiry
Big W	6,673 sqm	Mar 2025
Woolworths	4,356 sqm	Apr 2026
ALDI	1,745 sqm	April 2024

⁺Includes Stockland Burleigh Central





STOCKLAND CAIRNS

Located on the main southern arterial road accessing Cairns, the centre occupies an 11 hectare site. The centre has a Big W, Woolworths, Target, Coles, and more than 100 specialty stores, a 750-seat food precinct and a six-screen cinema.



STOCKLAND CALOUNDRA

Located within the southern part of the Sunshine Coast, Stockland Caloundra sits in a population growth corridor. The centre includes a Coles, Kmart and more than 45 specialty stores.



STOCKLAND GLADSTONE

Located on the Dawson Highway, Stockland Gladstone is the only major shopping centre in the region. The centre comprises a Coles, Woolworths, Big W, Kmart, over 50 specialty stores and more than 1,200 parking spaces.

Location: Cairns, Qld

Acquisition date	Jun 1992
Ownership/title	100%/Freehold
Cost including additions	\$206.9m
Refurbishment history	2017

Last independent valuation

Date	Jun 2020
Valuation	\$162.0m
Valuation per sqm	\$3,316/sqm
Capitalisation rate	6.75%
Discount rate	7.25%
Car parking spaces	2,375
Gross lettable area	48,856 sqm
Annual sales June 2020	\$258.6m
Specialty occupancy cost	12.1%
Weighted average lease expiry	4.6
NABERS	5.5 (Energy) 4.0 (Water)
Green Star rating	3.0 (Performance)

Major tenants	GLA	Lease Expiry
Big W	8,259 sqm	Jun 2024
Target	4,730 sqm	Jul 2022
Woolworths	4,254 sqm	Jun 2036
Coles	3,698 sqm	Mar 2029
Birch Carroll and Coyle Cinemas	3,415 sqm	Nov 2021

Location: Caloundra, Qld

Acquisition date	Jun 2003/Dec 2009
Ownership/title	100%/Freehold
Cost including additions	\$66.7m
Refurbishment history	DA approved, 2019

Last independent valuation

Date	Dec 2019
Valuation	\$105.5m
Valuation per sqm	\$6,057/sqm
Capitalisation rate	6.50%
Discount rate	7.25%
Car parking spaces	846
Gross lettable area	17,419 sqm
Annual sales June 2020	\$131.8m
Specialty occupancy cost	12.4%
Weighted average lease expiry	2.0
NABERS	5.5 (Energy) 5.0 (Water)
Green Star rating	3.0 (Performance)

Major tenants	GLA	Lease Expiry
Kmart	7,069 sqm	Mar 2024
Coles	3,957 sqm	Jul 2025

Location: Gladstone, Qld

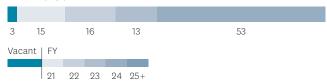
Acquisition date	Oct 2000
Ownership/title	100%/Freehold
Cost including additions	\$111.5m
Refurbishment history	2019, 2014

Last independent valuation

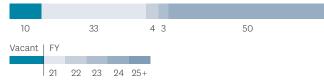
Date	Jun 2020
Valuation	\$127.1m
Valuation per sqm	\$4,360/sqm
Capitalisation rate	6.75%-7.00%
Discount rate	7.00%-7.25%
Car parking spaces	1,280
Gross lettable area	29,151 sqm
Annual sales June 2020	\$189.9m
Specialty occupancy cost	13.1%
Weighted average lease expiry	4.5
NABERS	5.5 (Energy) 4.5 (Water)
Green Star rating	3.0 (Performance)

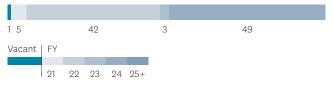
Major tenants	GLA	Lease Expiry	
Kmart	7,513 sqm	Feb 2029	
Big W	7,203 sqm	Aug 2021	_
Coles	3,809 sqm	Feb 2029	
Woolworths	3,609 sqm	Mar 2032	

Lease expiry profile %



Lease expiry profile %







STOCKLAND HERVEY BAY

This single level sub-regional retail town centre is located on the Fraser Coast, 300 kilometres north of Brisbane. The centre is the largest fully enclosed air conditioned mall between Rockhampton and Maroochydore. It is anchored by Target, Kmart, Coles, Petbarn, Spotlight, JB Hi-Fi, Sports First and more than 90 specialty stores.



STOCKLAND NORTH SHORE

A convenient neighbourhood centre located within the Stockland North Shore residential community in Townsville. The centre comprises a Woolworths and 13 specialty stores.



STOCKLAND ROCKHAMPTON

The largest regional shopping centre between Maroochydore and Mackay, Stockland Rockhampton includes Woolworths, Coles, Kmart, Big W, H&M plus 10 mini-majors, more than 160 specialty stores and a six-screen BCC Cinema. The centre features an all-weather casual dining precinct including Guzman Y Gomez, Burger Urge, Schnitz, Lone Star and Gelatissimo.

Location: Hervey Bay, Qld

Acquisition date	Apr 2011
Ownership/title	100%/Freehold
Cost including additions	\$201.7m
Refurbishment history	2017, 2015

Last independent valuation

Jun 2020
\$164.5m
\$4,438/sqm
7.00%
7.75%
1,772
37,070 sqm
\$225.8m
12.4%
6.0
6.0 (Energy) 4.0 (Water)
4.0 (As Built) 3.0 (Performance)

Major tenants	GLA	Lease Expiry
Target	5,573 sqm	Jan 2023
Kmart	5,598 sqm	Jul 2034
Coles	3,955 sqm	Jul 2034

Location: North Shore, Qld

Acquisition date	Mar 2011
Ownership/title	100%/Freehold
Cost including additions	\$22.0m
Refurbishment history	DA approved

Last independent valuation

Date	June 2019
Valuation	\$17.3m
Valuation per sqm	\$3,018/sqm
Capitalisation rate	7.00%
Discount rate	7.50%
Car parking spaces	291
Gross lettable area	5,716 sqm
Annual sales June 2020	\$53.9m
Specialty occupancy cost	8.4%
Weighted average lease expiry	7.2
NABERS	N/A
Green Star rating	4.0 (As Built)

GLA	Lease Expiry
3,544 sqm	Mar 2031

Loggo Evnim

Location: Rockhampton, Qld

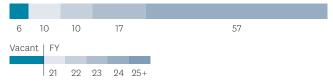
Acquisition date	Jun 2003
Ownership/title	100%/Freehold
Cost including additions	\$300.8m
Refurbishment history	2017, 2010

Last independent valuation

Date	Jun 2020
Valuation	\$351.0m
Valuation per sqm	\$6,020/sqm
Capitalisation rate	6.00%
Discount rate	7.00%
Car parking spaces	2,979
Gross lettable area	58,305 sqm
Annual sales June 2020	\$354.0m
Specialty occupancy cost	12.7%
Weighted average lease expiry	3.8
NABERS	4.0 (Energy) 2.5 (Water)
Green Star rating	3.0 (Performance)

GLA	Lease Expiry
8,211 sqm	Nov 2028
6,000 sqm	Aug 2024
4,223 sqm	Jun 2032
3,642 sqm	Aug 2024
3,392 sqm	Dec 2023
	8,211 sqm 6,000 sqm 4,223 sqm 3,642 sqm

Lease expiry profile %



Lease expiry profile %

Major toponto

10	13	3 1	10		
Vacant	FY				
	21	22	23	24	25+

2	21		6	14	
Vacant	FY				
	21	22	23	24	25+

43 Commercial Property LOGISTICS WORKPLACE RETAIL TOWN RESIDENTIAL RETIREMENT CENTRES COMMUNITIES LIVING



STOCKLAND TOWNSVILLE

A large retail precinct located in the geographic heart of Townsville. The main centre houses the region's only full-line Myer department store and H&M, as well as Woolworths and Big W, while the Nathan Street centre is anchored by Coles and Kmart. Together the complex also has six mini-majors, a 700 seat food precinct and more than 150 specialty stores. There is ~two hectares of adjacent development land.

Location: Townsville, Qld

Acquisition date	Jun 1987/Mar 2012
Ownership/title	50%/Freehold
Cost including additions	\$182.6m
Refurbishment history	2017, 2013

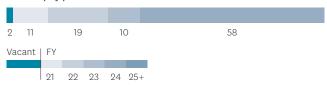
Last independent valuation

Date	Jun 2020
Valuation	\$164.0m
Valuation per sqm	\$5,519/sqm*
Capitalisation rate	6.00%-6.75%
Discount rate	7.00%-7.25%
Car parking spaces	2,965
Gross lettable area	59,427 sqm
Annual sales June 2020	\$328.7m
Specialty occupancy cost	14.5%
Weighted average lease expiry	7.3
NABERS	4.5 (Energy) 4.0 (Water)
Green Star rating	4.0 (As Built) 3.0 (Performance)

Major tenants	GLA	Lease Expiry
Myer	12,023 sqm	Oct 2037
Kmart	7,416 sqm	Sep 2021
Big W	7,205 sqm	Jun 2034
Woolworths	4,200 sqm	Dec 2031
Coles	3,377 sqm	Jul 2023

^{*} Reflects 100% interest

Lease expiry profile %





STOCKLAND POINT COOK

A four-quadrant town centre layout located in a strong population growth corridor west of the Melbourne CBD. The centre is anchored by Target, Coles, Woolworths, ALDI, Dan Murphy's, Rebel Sport, six mini-majors, over 105 specialty stores as well as commercial suites and services. A significant dining precinct lines the main road.

Location: Point Cook, Vic

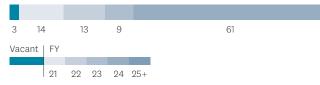
Acquisition date	Jun 2011
Ownership/title	100%/Freehold
Cost including additions	\$225.0m
Refurbishment history	2015

Last independent valuation

Date	Jun 2020
Valuation	\$210.0m
Valuation per sqm	\$4,760/sqm
Capitalisation rate	6.75%
Discount rate	7.00%
Car parking spaces	1,721
Gross lettable area	44,120 sqm
Annual sales June 2020	\$243.0m
Specialty occupancy cost	14.0%
Weighted average lease expiry	5.2
NABERS	4.5 (Energy) 4.5 (Water)
Green Star rating	3.0 (Performance)

Major tenants	GLA	Lease Expiry
Target	6,500 sqm	Aug 2028
Coles	4,008 sqm	Aug 2028
Woolworths	3,995 sqm	Aug 2035
ALDI	1,286 sqm	Holdover

Lease expiry profile %





STOCKLAND THE PINES

This property is located in one of Melbourne's strongest socio-economic trade areas. The retail mix includes Coles, ALDI, Woolworths, Kmart and more than 90 specialty stores. The centre is well regarded within the community for its high level of convenience, complemented by representation from the major banks, Australia Post, a medical clinic and a 250 seat food precinct.

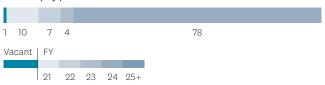
Location: Doncaster East, Vic

Acquisition date	Nov 9004
Ownership/title	100%/Freehold
Cost including additions	\$148.3m
Refurbishment history	DA approved, 2020

Last independent valuation

Date	Dec 2018
Valuation	\$180.1m
Valuation per sqm	\$7,173/sqm
Capitalisation rate	6.25%
Discount rate	7.25%
Car parking spaces	1,298
Gross lettable area	25,107 sqm
Annual sales June 2020	\$172.2m
Specialty occupancy cost	22.8%
Weighted average lease expiry	5.1
NABERS	4.0 (Energy) 3.5 (Water)
Green Star rating	2.0 (Performance)

Major tenants	GLA	Lease Expiry
Kmart	6,829 sqm	Jul 2028
Woolworths	3,830 sqm	Jul 2024
Coles	3,197 sqm	Oct 2024
ALDI	1,521 sqm	Oct 2031





STOCKLAND TRARALGON

Located in the heart of the Traralgon CBD, the centre is anchored by Coles and Kmart as well as three mini-majors and more than 50 specialty stores. The centre includes extensive undercover parking.



STOCKLAND WENDOUREE

Located in the major regional city of Ballarat, 110 kilometres west of Melbourne, this sub-regional retail town centre includes Kmart, Coles, Woolworths, four mini-majors and more than 100 specialty stores. The centre also includes the regional library.



STOCKLAND BALDIVIS

Stockland Baldivis is located in one of the strongest growth corridors in Western Australia. The centre sits within the Settlers Hills residential community, opposite the Affinity Retirement Village, as part of a Stockland masterplanned community. The centre includes a full-line ALDI, Coles, Woolworths, Kmart, four mini-majors, more than 90 specialty stores and a main street restaurant precinct. There is ~eight hectares of land adjacent for future development.

.....

Location: Baldivis, WA

Acquisition date	Aug 2006
Ownership/title	100%/Freehold
Cost including additions	\$153.4m
Refurbishment history	2019, 2015

Last independent valuation

Date	Jun 2020
Valuation	\$182.0m
Valuation per sqm	\$5,212/sqm
Capitalisation rate	6.50%
Discount rate	7.00%
Car parking spaces	1,466
Gross lettable area	34,919 sqm
Annual sales June 2020	\$243.5m
Specialty occupancy cost	N/A
Weighted average lease expiry	8.0
NABERS	3.0 (Energy) 3.0 (Water)
Green Star rating	4.0 (As Built) 2.0 (Performance)

Major tenants	GLA	Lease Expiry
Kmart	5,990 sqm	Mar 2035
Coles	4,129 sqm	Sep 2029
Woolworths	4,097 sqm	May 2035
ALDI	1,900 sqm	Jul 2029

^{*} Transitional MAT

Lease expiry profile %

		1 3				
2	13		8	5		
Vaca	ant	FY				
		91	22	03	24	25+

Location: Traralgon, Vic

Acquisition date	Jun 2003
Ownership/title	100%/Freehold
Cost including additions	\$63.0m
Refurbishment history	2018

Last independent valuation

Jun 2020
\$83.0m
\$4,149/sqm
7.50%
7.75%
750
20,007 sqm
\$142.2m
14.3%
6.8
5.0 (Energy) 4.5 (Water)
3.0 (Performance)

Major tenants	GLA	Lease Expiry
Kmart	7,620 sqm	Nov 2025
Coles	4,987 sqm	Nov 2033

Location: Wendouree, Vic

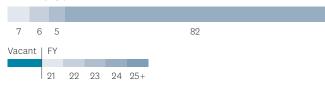
Acquisition date	Jun 2003
Ownership/title	100%/Freehold
Cost including additions	\$115.3m
Refurbishment history	2018

Last independent valuation

Date	Jun 2020
Valuation	\$158.0m
Valuation per sqm	\$5,696/sqm
Capitalisation rate	6.75%
Discount rate	7.25%
Car parking spaces	1,238
Gross lettable area	27,741 sqm
Annual sales June 2020	\$193.0m
Specialty occupancy cost	N/A
Weighted average lease expiry	6.1
NABERS	5.0 (Energy) 4.0 (Water)
Green Star rating	3.0 (Performance)

Major tenants	GLA	Lease Expiry
Kmart	7,831 sqm	Oct 2028
Woolworths	3,874 sqm	Jun 2033
Coles	3,252 sqm	Aug 2022

Lease expiry profile %



1	11	10	0		23	
Vac	cant	FY				
		21	22	23	24	25+



STOCKLAND BULL CREEK

A single level sub-regional centre located 15 kilometres south of the Perth CBD. The centre is anchored by Woolworths, Target and more than 45 specialty stores and is positioned as a convenience and value destination in this densely populated trade area.

.....

Location: Bull Creek, WA

Acquisition date	Jun 2003
Ownership/title	100%/Freehold
Cost including additions	\$70.1m
Refurbishment history	

Last independent valuation

Date	Jun 2020
Valuation	\$67.4m
Valuation per sqm	\$4,050/sqm
Capitalisation rate	6.75%
Discount rate	7.00%
Car parking spaces	900
Gross lettable area	16,644 sqm
Annual sales June 2020	\$108.7m
Specialty occupancy cost	12.8%
Weighted average lease expiry	3.9
NABERS	4.5 (Energy) 2.0 (Water)
Green Star rating	3.0 (Performance)

Major tenants	GLA	Lease Expiry
Target	8,131 sqm	Holdover
Woolworths	3,426 sqm	May 2035

Lease expiry profile %

2		58				6	2	32
acant	FY							
	21	22	23	24	25+			



STOCKLAND HARRISDALE

Stockland Harrisdale is a greenfield community retail town centre located within the Newhaven residential community, 20 kilometres south east of the Perth CBD. The centre is anchored by Woolworths and ALDI and includes Five Seasons Fresh, 35 specialty shops and kiosks, with a strong focus on retail services and food along with an alfresco dining precinct.

Location: Newhaven, WA

Acquisition date Feb 2007	
Ownership/title 100%/Fr	eehold
Cost including additions \$49.0m	
Refurbishment history 2016	

Last independent valuation

Date	Jun 2020
Valuation	\$57.0m
Valuation per sqm	\$4,837/sqm
Capitalisation rate	6.50%
Discount rate	7.00%
Car parking spaces	532
Gross lettable area	11,783 sqm
Annual sales June 2020	\$101.5m
Specialty occupancy cost	12.4%
Weighted average lease expiry	8.6
NABERS	0.0 (Energy) 1.0 (Water)
Green Star rating	4.0 (As Built)

Major tenants	GLA	Lease Expiry
Woolworths	4,235 sqm	Jun 2036
ALDI	1,529 sqm	Jun 2026

Lease expiry profile %

5	3 4	4					84			
Vaca	ant	FY								
		21	22	23	24	25+				



STOCKLAND RIVERTON

The centre occupies a ~six hectare site on a major arterial road in Riverton, 11 kilometres south east of Perth's CBD. The centre comprises Woolworths, Big W, The Reject Shop and more than 60 specialty stores, alfresco dining area, five pad sites and a Tavern.

.....

Location: Riverton, WA

Acquisition date	Aug 2006
Ownership/title	50%/Freehold
Cost including additions	\$30.3m
Refurbishment history	2008

Last independent valuation

Date	Jun 2020
Valuation	\$54.0m
Valuation per sqm	\$5,435/sqm*
Capitalisation rate	6.75%
Discount rate	7.25%
Car parking spaces	1,186
Gross lettable area	19,870 sqm
Annual sales June 2020	\$131.3m
Specialty occupancy cost	14.9%
Weighted average lease expiry	4.1
NABERS	4.0 (Energy) 2.0 (Water)
Green Star rating	3.0 (Performance)

Major tenants	GLA	Lease Expiry
Big W	7,294 sqm	Sep 2021
Woolworths	3,963 sqm	Sep 2031

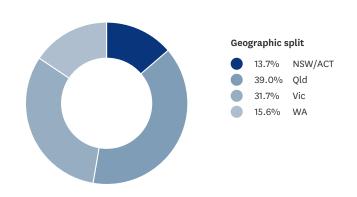
^{*} Reflects 100% interest

1 7		44					13		35
/acant	FY								
	21	22	23	24	25+				

Residential Communities

Stockland is a leading residential developer in Australia and is focused on delivering a range of masterplanned communities and medium density housing in growth areas across the country.

RESIDENTIAL PORTFOLIO



FEATURES LEGEND



Park



Shopping centre/Retail within 1km radius



Townhomes



Train station/Retail within 1km radius

Communities

Lots remaining

>74,000

\$19.8bn

End-market value





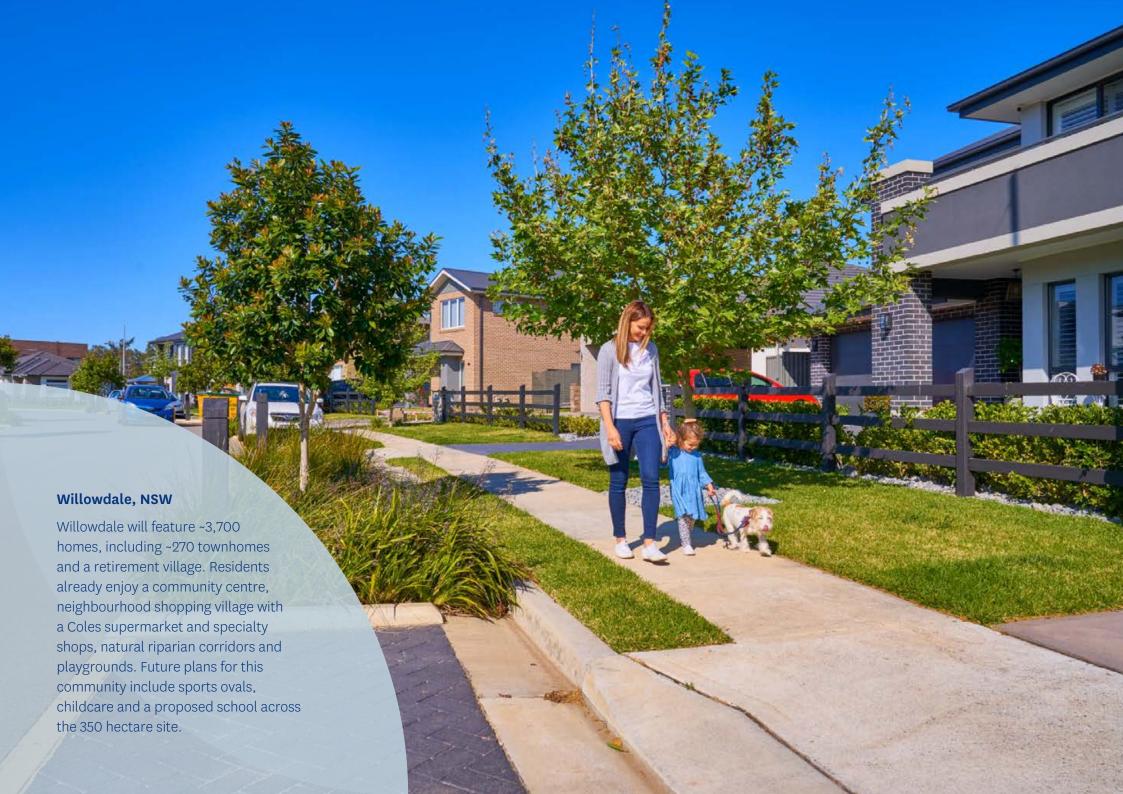
49 Communities LOGISTICS WORKPLACE RETAIL TOWN RESIDENTIAL RETIREMENT CENTRES COMMUNITIES LIVING

NSW/ACT - RELEA	ASED TO MARKET						
Property	Features	Location	Total project value (\$m)*	Total lots	% Settled	Price range (\$)	Project description
Altrove 2015, 2017	具 龠 傘 爾	Schofields	432	1,305 [§]	43%	N/A	Located approximately 40 kilometres north-west of the Sydney CBD, Altrove adjoins Schofields Train Station and is less than eight kilometres to Rouse Hill Town Centre. The community will feature over 400 residential lots, 350 townhomes and 7,000 square metres of park and public space within a town centre featuring a retail precinct, community centre and circa 500 proposed apartments. A 1.6 hectare hilltop park is a key feature of this site with views to the Blue Mountains.
Elara 2012, 2014, 2017	貝 龠 傘 爾	Marsden Park	1,944	4,289 [§]	74%	339,000 - 655,000†	Elara is the largest masterplanned community in Sydney's north-west and features tree-lined streets, parks and green open spaces with views to the Blue Mountains. This community will eventually include over 4,000 homes (including over 500 townhomes). Key features include a proposed neighbourhood retail precinct with a community, medical and child care centre. Elara is also home to St Luke's Catholic College which is already operating and a public primary school is planned. The 280 hectare site is close to key transport links, employment centres and has easy access to Blacktown, Parramatta and the Sydney CBD, which is less than an hour by train from nearby Schofields Train Station.
The Gables 2020	具 龠 傘 跚	Box Hill	1,080	1,924	N/A	560,000 - 650,000†	The Gables is Stockland's newest development in the thriving North West corridor located at Box Hill. The Gables masterplan features 75 hectares of green space and local parks, a four hectare lake, and a variety of land parcels with lots ranging from 450sqm to 2,000sqm. The Gables also benefits from access to significant existing infrastructure including the Rouse Hill Town Centre and the Rouse Hill and Tallawong Road metro stations, which are both eight kilometres away from the community. Upon completion, The Gables will eventually be home to more than 8,000 residents.
Red Hill 2018	a a a a a a a a a a a a a a	ACT	135	108 [§]	N/A	620,000 - 1,655,000	Red Hill is located in one of Canberra's most sought-after neighbourhoods just six kilometres south of the Canberra CBD. Stockland's proposed development plan includes 108 single-dwelling sites comprising 25 land lots and 83 luxury townhomes. Doma Group will seperately deliver four buildings comprising 144 apartments and ground floor commercial space.
Willowdale 2011, 2017	具 龠 赴 爾	Denham Court	1,481	3,686 [§]	81%	340,000 - 590,000†	Willowdale is a picturesque community that is well connected to greater Sydney from its Denham Court location. It is only three kilometres to Leppington railway station, 10 kilometres to the M5 & M7 motorways, and ~50 kilometres from the Sydney CBD. Once complete, Willowdale will feature ~3,700 homes, including ~270 townhomes and a retirement village. Residents already enjoy a community centre, neighbourhood shopping centre with a Coles supermarket and specialty shops, natural riparian corridors and playgrounds. Future plans for this community include sports ovals, child care centre and a proposed school across the 350 hectare site.
			5,072	11,312			

^{*} Total revenue generated throughout the life of the project

[†] Relates to land lots only

[§] Includes dwellings



LOGISTICS WORKPLACE RETAIL TOWN RESIDENTIAL RETIREMENT COMMUNITIES LIVING

NSW/ACT - DEVELOPMENT PIPELINE

Property	Features	Location	Total project value (\$m)*	Total lots	Project description
Anambah^ 2003		Hunter/North Coast Regions	N/A	2,305	Future release area currently undergoing rezoning, located 45 kilometres west of Newcastle and is a continuation of the Maitland growth corridor.
Illawarra 2003		South Coast	185	642	Located 21 kilometres south of Wollongong in the foothills of the Illawarra escarpment in Stage 4 of the West Dapto Urban Release Area.
Marsden Park North [§] 2017		Marsden Park North	1,000	2,000	In 2017 we announced an agreement to acquire this site, of approximately 184 hectares, adjacent to our Elara Masterplan community. In 2020 we announced that the parties have terminated this agreement and entered into exclusive negoiations regarding a new transaction.
Parramatta 2017		Parramatta	N/A	N/A	An apartment development opportunity to build approximately 360 apartments in Parramatta. Subject to conditions precedent relating to planning.
Rosebery 2017		Rosebery	N/A	N/A	An apartment development opportunity to build approximately 140 apartments within the heart of the inner city suburb of Rosebery.
West Dapto 2 2003		South Coast	348	623	Located in Stage 3 of the West Dapto Urban Release Area, adjacent to the future Horsley town centre and recently completed Brooks Reach. Re-zoning approved with development approval pending.
			1,533	5,570	

^{*} Total revenue generated throughout the life of the project

[^] A put and call option has been exchanged, conditional on rezoning

[§] Stockland has an exclusive arrangement to negotiate terms in relation to the proposed acquisition of this property



RETIREMENT

LIVING

QUEENSLAND - RELEASED TO MARKET

			Tatal musicat				
Property	Features	Location	Total project value (\$m)*	Total lots	% Settled	Price range (\$) [†]	Project description
Aura†† 2004	会 爾	Caloundra	3,149	20,000 [§]	13%	210,000 - 345,000	Located on the Southern Sunshine Coast, Aura truly is a city in the making. Aura will be a city that caters for every stage of life. Distinctive urban villages will blend seamlessly with a thriving city heart, business and enterprise hubs, schools, and a university. Retirement and aged care facilities, recreation parks, sporting and cultural centres round out the offering. Aura will be supported by an extensive transport network and surrounded by over 700 hectares of conservation areas and open space. With sustainability a key focus, Aura has again in 2020 been awarded the GreenStar 6 Star rating recognising the best practice sustainability outcomes.
Birtinya (previously Kawana Business Village and Birtinya) 2004		Sunshine Coast	167	69	48%	N/A	Birtinya (previously Kawana Business Village and Birtinya) is a commercial and retail precinct of the Birtinya community including the Birtinya Town Centre. It is located on the southern end of the Sunshine Coast approximately 95 kilometres north of Brisbane, and adjacent to the Sunshine Coast Health Precinct.
Bokarina Beach 2004	會 单 雷	Sunshine Coast	237	300 [§]	58%	375,000 - 530,000	A beachside precinct on the Sunshine Coast, launched in June 2017. Bokarina Beach will provide an exciting, high quality mixed-use residential, retail and tourism hub, with public beach access and associated recreational spaces. Bokarina Beach townhomes have been released to market and are currently selling.
Foreshore 2016		Coomera	184	525 [§]	54%	246,000 - 420,000	Located in the high growth suburb of Coomera on the Gold Coast, approximately 27km north of Surfers Paradise and S8km south of the Brisbane CBD, Foreshore borders the Coomera River and Oaky Creek. Foreshore has 51 hectares of dedicated conservation area, along with kilometres of proposed dedicated walking and bike trails. A central community park overlooks the wetlands, Foreshore Park and Jetty connect the community to the Coomera River.
Kalina 2017	□ ঐ 跚	Springfield	121	442	20%	190,000 - 330,000	Located within Springfield, Kalina is a naturally connected community with walkways bordering the conservation area and a large explorative park with a café at its heart. The community is closely connected to the convenience of two shopping centres, schools, education and transport.
Newport 2015	且 龠 傘 雷	Newport	734	1,888 [§]	52%	269,000 - 969,000	Set in a prime location on the Redcliffe Peninsula, Newport is an innovative masterplanned waterside community. Occupying a 143 hectare site, the project is delivering a diverse range of housing options including premium precincts that feature direct waterfront connection and high-mast boating access to the bay, retirement living and townhomes. Located just 39km from Brisbane, Newport will feature a proposed neighbourhood centre featuring waterfront retail and dining, multiple parks and a 22ha tidal lake.
North Lakes Business Park 2004	風 坐 翻	North Lakes	178	120	98%	N/A	The North Lakes Business Park is a commercial site situated on the edge of the North Lakes masterplanned community.
North Lakes Enterprise Precinct 2009	見 坐 跚	North Lakes	N/A	1	N/A	N/A	A 32 hectare site that is approved for commercial and industrial uses. Located on Boundary Road in the suburb of North Lakes, the project is proximate to the Bruce Highway, which facilitates direct travel routes to key locations.
North Shore 2001	<u></u>	Townsville	1,055	5,514	37%	115,000 - 225,000	An innovative and award winning masterplanned community, 15 kilometres north west of the Townsville CBD, North Shore offers three schools, parks, an aquatic centre, a community clubhouse, a town square and a neighbourhood Stockland Retail Town Centre. 40 per cent of North Shore is dedicated to parkland and open space bushland.
Pallara 2003	<u>₽</u>	Pallara	200	638	90%	278,000 - 439,000	Located 19 kilometres from the CBD, Pallara is one of the last remaining greenfield residential development opportunities within Brisbane City Council. All complemented by a district park with dog off leash park, a feng shui designed central park, childcare centre, proposed Translink service and proposed neighbourhood centre.

LOGISTICS WORKPLACE RETAIL TOWN RESIDENTIAL RETIREMENT CENTRES COMMUNITIES LIVING

QUEENSLAND - RELEASED TO MARKET (CONTINUED)

Property	Features	Location	Total project value (\$m)*	Total lots	% Settled	Price range (\$) [†]	Project description
Promenade 2017		Rothwell	47	189	63%	210,000 - 310,000	Promenade is a boutique residential development, occupying a total site area of 9.2 hectares, located adjacent to Moreton Bay, 35km north of Brisbane CBD in close proximity to Rothwell Central shopping centre. The site is an infill development surrounded by established housing.
Sovereign Pocket 2010	<u>\$\rightarrow\$</u>	Deebing Heights	131	725	84%	151,000 - 219,000	Sovereign Pocket, at Deebing Heights is eight kilometres from the Ipswich CBD. The development includes a school, large open spaces, natural parkland, barbecue facilities, biking and walking tracks.
Vale 2010	<u>\$\rightarrow\$</u>	Holmview	125	641	97%	180,000 - 248,000	Located within the Logan City catchment, Vale is just six kilometres from the Beenleigh Town Centre and 34 kilometres to the Brisbane CBD. Close to schools, local shops and with established parklands, the community appeals strongly to first home buyers.
			6.328	31.052			

Total revenue generated throughout the life of the project

[†] Relates to land lots only

[§] Includes dwellings

^{††} Aura is a Capital Partnership with Capital Property Group

LOGISTICS WORKPLACE RETAIL TOWN RESIDENTIAL RETIREMENT CENTRES COMMUNITIES LIVING

QUEENSLAND - DEVELOPMENT PIPELINE Total project Property Features Location value (\$m)* **Total lots Project description** Located approximately 10 kilometres west of Caboolture and 51 kilometres north of Caboolture West/Ripeford Caboolture 388 1,800 Brisbane CBD. The 177 hectare site is centrally located in the Caboolture West Major 2008 Expansion Area. Ellida This community is located eight kilometres north of Stockland Rockhampton and 12 Rockhampton 541 2,272 kilometres north of the Rockhampton CBD. 2010 Hope Island is a 3.3 hectare waterfront site located within the Gold Coast's northern growth area. Hope Island is the site of Stockland's first standalone medium density Hope Island[◊] acquisition in Queensland. The development site is surrounded by established housing, Gold Coast 65 92 2017 golf courses, and opposite the Hope Island Market Place that includes a Woolworths, ALDI and speciality retail shops. Paradise Waters is located in the Ripley Valley growth corridor and within the Ripley Valley priority development area. The proposed community is planned to feature a Paradise Waters Deebing Heights 585 2,121 landscaped nature reserve that runs through the heart of the community with park 2010 facilities, sporting fields, neighbourhood centre, café and community hub and a future Located 10 kilometres from Maroochydore, bordered by the Maroochy River, the Twin Waters West Sunshine Coast N/A N/A 2005 Sunshine Motorway, the David Low Way and Ocean Drive.

6,285

1,579

^{*} Total revenue generated throughout the life of the project

A standalone medium density project indicating medium density price range



RETIREMENT

LIVING

within the Urban Growth Boundary in the City of Casey. The project, fronting Soldiers

Road in Berwick, will offer over 1,500 home sites comprising residential lots, townhomes

and retirement living options. The property includes some outstanding natural and heritage features including ornamental lakes, extensive views, established landscapes

and conservation areas. Sales at Minta commenced in October 2018.

VICTORIA - RELEASED TO MARKET Total project **Features** Location value (\$m) **Total lots** % Settled Price range (\$)† **Project description** Property Cloverton is a large consolidated development site within Melbourne's urban growth boundary. It is located on the Hume Freeway in Kalkallo, about 38 kilometres north of the Melbourne CBD in the City of Hume, Whittlesea and Mitchell. It is a masterplanned community with over 11,000 home sites which includes regular lots, townhomes. 自留命 解 completed homes and retirement living options, plus a metropolitan activity centre Cloverton± Kalkallo/Beveridge 4.131 11.525 11% 169.000 - 395.000 2010 including a regional shopping centre and train station. Green Leaves child care facility opened on site in early 2020. Also planned are an extensive range of schools, community and recreation facilities and open space. Cloverton's state-of-the-art Sales and Information Centre with cafe and adventure playground are becoming a key meeting place for neighbours in the early stages of the project. Edgebrook is a 65 hectare parcel in Clyde, approximately 55 kilometres south-east of the Melbourne CBD and 1.6 kilometres east of Stockland's award-winning Selandra Rise 龠 project. The property is within Melbourne's fast growing Casey Corridor. An attractive Edgebrook 235 220.000 - 379.000 Clyde 802 70% 2015 all-abilities central park and open space corridor along Clyde Creek is anticipated to open in late 2020. A 17-home display village opened on site in May 2019. Edgebrook is currently selling its final stages. A community located in Melbourne's north-eastern suburbs with frontage to Findon 圆船 斜 翻 Eucalypt N/A Epping 420 1,742 75% Creek. The project provided for residential, medium density and mixed-use. The main 2009, 2011 Eucalypt project sold out in December 2016, the Bindts Road consolidation is in planning. This elevated site is located 28 kilometres west of Melbourne CBD, and will include approximately 1,700 dwellings with views to natural surrounds. Proposed for the site is a state primary school, local convenience centre, community activity centre, Grandview Truganina 1,707 10% 175,000 - 412,000 playgrounds, parks and a sports reserve. Future residents will also enjoy connections to 2017 other nearby education options, child care facilities, a future Westfield town centre, a proposed train station and a business precinct. Sales at Grandview commenced in May 2018. A destination dinosaur-themed park is anticipated to open in late 2020. An award-winning masterplanned community located in Melbourne's northern suburbs with picturesque views of surrounding hills and the Melbourne CBD skyline. Highlands offers schools and child care, high quality sporting facilities, a medical centre and numerous retail and commercial amenities including nearby Craigieburn Central Shopping Centre. With nearby access to Craigieburn Railway Station and Bus Depot, 2,948 11.484§ 199,000 - 441,000 Craigieburn 2004, 2010, 2013, 2015, 2016 plus the Hume and Tullamarine Freeways, Highlands residents are easily connected to Melbourne Airport and Melbourne CBD. Stockland's own medium density project, Eastside at Highlands, is currently selling through its final stages. This complements existing land, home and land, completed homes and retirement village offerings that continue to be offered at Highlands. One of the last remaining greenfield sites in the popular suburb of Berwick, approximately 46 kilometres south-east of Melbourne, the 114 hectare site is located

Mt Atkinson‡‡ 2017	見 龠 傘 冊	Truganina	819	4,305 [§]	12%	184,000 - 422,000	Mt Atkinson is a 315 hectare site in the heart of the fastest growing residential corridor in Australia, 25 kilometres west of the Melbourne CBD. Stockland has entered into an agreement with Mt Atkinson Holdings to develop the new community. The site will include over 4,000 detached home and townhome sites set amongst a future Westfield retail centre, a proposed railway station, three planned schools, child care facilities, other retail, playgrounds and public open spaces. Stockland is also developing Melbourne Business Park, and an integrated industrial park and business precinct, on the southern portion of the Mt Atkinson site which will bring thousands of new jobs to
-----------------------	---------	-----------	-----	--------------------	-----	-------------------	--

1,580

13%

289,000-510,000

Berwick

Minta

2017

58 Communities LOGISTICS WORKPLACE RETAIL TOWN CENTRES COMMUNITIES LIVING

VICTORIA - RELEASED TO MARKET (CONTINUED)

Property	Features	Location	Total project value (\$m)*	Total lots	% Settled	Price range (\$) [†]	Project description
Orion [©] 2017	貝 龠 傘 霽	Braybrook	291	431 [§]	38%	589,000 - 859,000	Orion at Braybrook is a masterplanned residential townhome community set on 11.5 hectares in Braybrook in the City of Maribyrnong, just 15 minutes drive from Melbourne's CBD. Orion will ultimately comprise over 400 townhomes with a range of contemporary two, three and four-bedroom options. The development features pocket parks and a new community reserve all in close proximity to public transport, schools and retail.
Waterlea [♦] 2015	高 坐 問	Rowville	127	175 [§]	49%	735,000 - 980,000	Waterlea is a six hectare medium density site, located 32 kilometres south east of Melbourne CBD. This innovative, sustainable community has achieved a 6 star Green Star rating and will comprise of single and two storey homes and townhomes. The property will be developed into the medium density residential component of a wider 40 hectare parkland, wetland and heritage precinct by Knox City Council.
			10,099	33,751			

^{*} Total revenue generated throughout the life of the project

[†] Relates to land lots only

[‡] Includes options taken over land

[§] Includes dwellings

A standalone medium density project indicating medium density price range

^{‡‡} Includes Stockland's share of project income

RETAIL TOWN RESIDENTIAL RETIREMENT LOGISTICS WORKPLACE 59 Communities **CENTRES** COMMUNITIES LIVING

VICTORIA - DEVELOPMENT PIPELINE

Property	Features	Location	Total project value (\$m)*	Total lots	Project description
Albert Street, Brunswick 2020		Brunswick	119	149	This 4010sqm site is located in the popular suburb of Brunswick, just five kilometres north of Melbourne's CBD. The community will comprise approximately 150 apartments and townhomes ranging from one to three bedrooms. Future residents will enjoy communal rooftops with city and park views, plus laneway activation and direct park access, with excellent transport connections.
Altona North [◊] 2019	且 龠 傘 冊	Altona North	182	213 [§]	A development management agreement with George Western Foods to develop a further 210 townhomes adjacent to our existing Altona North Site, where we currently control approximately 280 dwellings.
Haven (previously Altona North ⁽⁾) 2017	且常 垒 跚	Altona North	222	286 [§]	Located in Altona North, nine kilometres west of Melbourne's CBD, Haven is a future medium density development site. The six hectare development will consist of approximately 300 dwellings with 5% expected to be allocated to affordable housing. The development site sits amongst 67 hectares of land, which upon completion will comprise a town centre, a community centre, commercial area and approximately 3,000 dwellings. Sales are expected to commence in Spring 2020.
Katalia (previously 975 Donnybrook Road) ^{‡‡} 2019	且 龠 赴 爾	Donnybrook	214	1,536	Acquired in late 2019, Stockland's Katalia residential community is located less than 40km north of the Melbourne CBD in the suburb of Donnybrook. This community to be delivered in joint venture (subject to FIRB approval) with Supalai Group, will ultimately be home to over 1,500 families. Future residents will have access to 11 hectares of future open space, a P-12 government school planned on site and existing Donnybrook Train Station just 1.5km away. Sales are expected to commence in Spring 2020.
Merrifield North 2019	<u></u>	Kalkallo	N/A	N/A	A long-dated Project Delivery Agreement to develop 342 hectares of land in the Merryfield North Precinct Structure Plan in Victoria.
			737	2,184	

Total revenue generated throughout the life of the project

Includes dwellings

A standalone medium density project indicating medium density price range Includes Stockland's share of project income



61 Communities LOGISTICS WORKPLACE RETAIL TOWN RESIDENTIAL RETIREMENT CENTRES COMMUNITIES LIVING

WESTERN AUSTRALIA - RELEASED TO MARKET Total project **Project description** Property **Features** Location value (\$m) **Total lots** % Settled Price range (\$)[†] A beachside community 45 kilometres north-west of Perth's CBD. This estate is a project developed under a development arrangement with a vision to deliver premium coastal living at an affordable pricing point. The community features a number of constructed Amberton Beach# Eglinton 317 2.548 41% 157.000 - 325.000 parks including a flying fox adventure playground, AFL sized sports oval and skate park. 2010 Beach access and carpark was completed in 2018. "The Amberton" a beachside bar and kitchen overlooking the Indian Ocean opened in 2019 with the foreshore precinct completed with the addition of 1.5 hectare Lighthouse park in early 2020. Calleya is a popular masterplanned community 26 kilometres south of Perth's CBD and just minutes' drive from the Kwinana Freeway and Cockburn Central Train Station, providing easy access into the city. In addition to residential land and completed homes, Calleya offers medium density living, known as The Terraces at Calleya, as well as Aspire 自命 舒爾 Calleya Treeby 1.842 231.000 - 390.000 'over 55s' living - another Stockland offering. Three feature parks, a junior BMX track and 75% 2008 (formerly Banjup) a dog park add to the appeal of this project. The first stage of Calleya's town centre was completed in late 2019 with childcare and cafe opening within the community. Future plans for the community include the \$20.3m Treeby Primary School which will cater to 540 students. A joint venture with the Housing Authority in WA, Sienna Wood is a masterplanned community 38 kilometres south-east of Perth's CBD. At its hub is the \$4.8 million Sienna Wood# Shipwreck feature park located adjacent a cafe and dog park. Explorer Park is Sienna Hilbert 396 3,799 23% 131,000 - 238,000 2004, 2007, 2010 Wood's second feature park which opened in late 2019. In the coming years, the estate will continue to grow into a vibrant area with a planned town centre and additional local schools. The community provides for residential land and completed homes. An award-winning, masterplanned community 28 kilometres north-east of Perth's CBD. Adjacent to the famous Swan Valley Wine Region, Vale is renowned for its spectacular Vale Aveley 721 3,418 82% 119,000 - 360,000 natural beauty paired with well-established amenity. Tree-lined streets and lakes meet 2011 with adventure playgrounds, a dog park, two shopping precincts, a district sporting complex and schools. The project provides for residential land and completed homes. Home to Western Australia's first inclusive Livvi's Place playground and the famous Jungle Park, Whiteman Edge is a masterplanned community 23 kilometres north-east Whiteman Edge of Perth's CBD. State and local planning approval has been received to develop a Brabham 523 2,397 78% 115,000 - 270,000 2011, 2014, 2017 neighbourhood town centre within Whiteman Edge. A number of schools are within a short drive of the community. The project provides for residential land, townhomes and completed homes. 2,486 14,004

- * Total revenue generated throughout the life of the project
- † Relates to land lots only
- # Includes Stockland's share of project income



RETAIL TOWN RESIDENTIAL RETIREMENT LOGISTICS WORKPLACE 63 Communities **CENTRES** COMMUNITIES LIVING

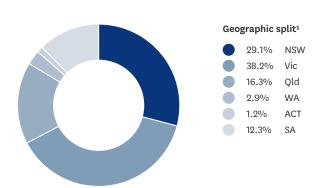
WESTERN AUSTRA	ALIA – DEVELOPMENT PIPELINE	:			
Property	Features	Location	Total project value (\$m)*	Total lots	Project description
Glendalough [♦] 2018	具 龠 傘 爾	Glendalough	75	97	Glendalough is an almost three hectare site located 4.5 kilometres north-west of the Perth CBD. It is located adjacent to the Mitchell Freeway and fronts existing residential to the west, an aged care facility to the north and vacant State Government land to the south. The site is in close proximity to Lake Monger Primary School, Glendalough Village, Lake Monger, the Leederville entertainment precinct, Westfield Innaloo and less than one kilometre to Glendalough Train Station. State and local planning approvals were received for the site in mid 2019 with civil construction commencing in late 2019. The project yields 97 townhomes of which will be launched to market late 2020.
Sinagra 2017		Sinagra	235	695	Sinagra is a 40.5 hectare site located approximately 23 kilometres north of the Perth CBD within the inner North West corridor. The site rises 40m in elevation giving views across to Lake Joondalup. Sinagra is infill in nature with significant established amenity surrounding the site including St Anthony's Primary School, Wanneroo District Shopping Centre and Joondalup Regional City Centre. The property has convenient transport links via Mitchell Freeway and Joondalup Train Station.
Wellard Farms 2017, 2018		Baldivis	1,534	4,864	The 409 hectare site is located approximately 37 kilometres south of the Perth CBD within the South West corridor. Wellard Farms is located just off the Kwinana Freeway and abutting existing residential development to the North. The site is also in close proximity to Wellard Train Station and town centre, six existing schools, Stockland Baldivis Retail Town Centre, Kwinana industrial area and Rockingham Town Centre and foreshore.
			1,844	5,656	

Total revenue generated throughout the life of the project A standalone medium density project indicating medium density price range

Retirement Living

Stockland is a top three retirement living operator within Australia.

RETIREMENT LIVING PORTFOLIO



1 Established and pipeline units



Shine Birtinya, Qld

Established villages

63

Established units

9,412

Units in development pipeline

3,325

Funds employed

\$1.3bn



Newport, Qld

Nestled in Moreton Bay in the heart of Newport and designed to provide state-ofthe-art, low-maintenance living to the over 55s market. The development is driven by a vision to create a highly connected and accessible community that enhances liveability and encourages residents to be social, active, and enjoy a healthy lifestyle. Designed for the active retiree, Newport offers residents a number of high-end facilities including a wellness hub with a gym and swimming pool, billiards room, library and alfresco barbecue area with a living community table to grow herbs.



ESTABLISHED VILLAGES

67

Property	Location	Total units	Price range (\$)*	Project description
Ridgecrest Village 1986	Page, ACT	127	360,000-560,500	Located in Page across 5.4 hectares of beautifully landscaped gardens, Ridgecrest Retirement Village is only a few minutes from Belconnen Shopping Centre and central Canberra. Residents enjoy a great range of social amenities and services including outdoor barbecue areas, a bowling green and residents' lounge.
Bellevue Gardens Retirement Village 1994	Port Macquarie, NSW	175	186,000-479,500	The village is centrally located less than two kilometres from the Port Macquarie City Centre and is set on five hectares of landscaped gardens. Facilities include a restaurant, coffee shop, auditorium, library, hairdresser, medical consulting room, bowling green and resident clubhouse adjoining a heated indoor swimming pool and barbecue area.
Bexley Gardens Retirement Village 1974	Bexley North, NSW	22	147,500-282,000	Located in south-west Sydney, Bexley Gardens is a boutique village set within walking distance of beautiful walks and parklands. Bexley Golf Club, great shopping and services are also handy, with the local shops and train station within walking distance and the major retail precincts of Hurstville, Rockdale and Kogarah nearby.
Camden View Retirement Village 2002	Laurieton, NSW	54	290,500-450,500	Camden View Village is situated between North Brother Mountain and the Camden Haven River on the NSW mid-north coast. Camden View is 100 metres from the centre of Laurieton with theatre, cafes, shops and medical centre.
Cardinal Freeman The Residences 1980/July 2019	Ashfield, NSW	343	210,000-2,243,000	Cardinal Freeman The Residences is in the sought after inner-west suburb of Ashfield. Close to shops and transport, the village features a magnificent chapel and restored Heritage Garden along with the historic Glentworth House. Cardinal Freeman's final release is now selling, with the last building having been completed June 2019. Industry recognised for excellence in design, Cardinal Freeman has won three awards through UDIA and Urban Taskforce to date. Opal Aged Care opened a new onsite aged care facility in 2016 with 133 beds.
Castle Ridge Resort 1987	Castle Hill, NSW	82	369,000-780,500	Castle Ridge Resort is less than two kilometres from Castle Towers Shopping Centre in Castle Hill with Dural, Carlingford, North Rocks and Pennant Hills within easy reach. It offers a swimming pool and spa, snooker and billiard room and a hairdresser.
Golden Ponds Resort 1988	Forster, NSW	204	160,500-530,000	Golden Ponds Resort is set between Wallis Lake and the beaches of Forster on the NSW mid-north coast. The resort is surrounded by 13 hectares of landscaped grounds, ponds and rainforest.
Lincoln Gardens Retirement Village 2001	Port Macquarie, NSW	54	335,500-410,000	Lincoln Gardens Retirement Village is located in a quiet suburban enclave and is in close proximity to Port Macquarie's hospital and town centre. The village features five acres of landscaped gardens and is pet friendly.
Lourdes Retirement Village 1983	Killara, NSW	108	265,500-928,000	Located in Killara on Sydney's North Shore, the village overlooks Garigal National Park. Lourdes Retirement Village offers a central clubhouse with coffee shop as well as a dining room, lounge, chapel, billiards room, hairdresser, library, heated swimming pool and spa. There is an onsite aged care facility owned and operated by Opal Aged Care.
Macarthur Gardens Retirement Village 2011	Campbelltown, NSW	264	413,000-720,500	The village is conveniently located between Macarthur Square Shopping Centre and Campbelltown Golf Club. Village facilities include bowling green, indoor heated pool, bar, café, outdoor chessboard, work shed, putting green and practice driving net.
Macquarie Grove Retirement Village 1996	Tahmoor, NSW	43	269,500-295,000	Macquarie Grove Retirement Village is located at the gateway to the Southern Highlands in the peaceful suburb of Tahmoor. Close to local clubs, recreational activities, medical services and transport, it also features computer facilities, hairdresser, library and barbecue areas onsite.
Maybrook Retirement Village 1992	Cromer, NSW	96	128,000-895,000	Situated in Cromer, on Sydney's Northern Beaches, Maybrook Village offers residents a relaxed independent living environment surrounded by spectacular bushland. It features a library and billiards room, a gym and indoor-heated pool and spa. As well as being located close to local amenities, residents can also access Sydney CBD with a public bus stop right outside the village.
Parklands Retirement Village 1985	Port Macquarie, NSW	144	85,000-284,000	Parklands Village is a private retreat set on five hectares of landscaped parkland, just minutes from transport, medical facilities and the centre of Port Macquarie. The village has a full-length artificial grass bowling green and indoor heated pool with spa.
Queens Lake Retirement Village 1987	Laurieton, NSW	124	224,000-450,000	Situated on the Queens Lake waterfront, Queens Lake Village features its own private jetty. It is conveniently located just one kilometre from Laurieton's Town Centre with major retailers, specialty stores and cafés.
The Cove Village 1983	Daleys Point, NSW	111	301,500-750,000	Boasting a prime waterfront position on beautiful Brisbane Waters on NSW Central Coast and picturesque view from Daleys Point, The Cove is the perfect place for those retiring to a coastal lifestyle. The village has two outdoor barbecue areas, three swimming pools, a spa and even has its own wharf and private jetty for boating enthusiasts.

ESTABLISHED VILLAGES (CONTINUED) Price range (\$) Location **Total units Project description** Property Located in the seaside peninsula township of Swansea, on the NSW Lake Macquarie Region, the village is situated in The Village Swansea 141 close proximity to Lake Macquarie and Swansea Shopping Centre. The village features three swimming pools and two Swansea, NSW 272,500-465,000 community centres. The Willows Retirement Village is situated at Winston Hills in north-west Sydney. The village is close to shopping centres, sports The Willows Retirement Village Winston Hills, NSW 262 132.000-836.500 clubs, hospitals, 24-hour medical facilities and less than one kilometre to the M2 freeway leading to Sydney's CBD. An Opal Aged 1988 Care is located onsite at the village to provide a full continuum of care. Wamberal Gardens Retirement Village is a tranquil boutique village located on the NSW Central Coast adjacent to Wamberal Wamberal Gardens Retirement Village Lagoon with the beach just one block away. Flanked by Brisbane Waters and Tuggerah Lake, the village offers the perfect coastal Wamberal, NSW 61 345.000-401.000 lifestyle. Residents enjoy a range of facilities including two outdoor barbecue areas, two outdoor swimming pools, an activities room, billiards table and library. Waratah Highlands Retirement Village Set on ten hectares of woodland, Waratah Highlands Village is in close proximity to the Southern Highlands and 500 metres to Bargo, NSW 139 374.500-468.500 Bargo railway station. The village features a hairdresser, beautician, library and billiards room. Sitting within Willowdale's masterplanned community, located 50 kilometres south-west of Sydney's CBD and 1.5 kilometres Willowdale Retirement Village[†] from Leppington train station. Willowdale Retirement Village offers residents connection to a community, security and Denham Court, NSW 182 443.000-755.000 2016 convenience. Designed to be the heart of the village, the clubhouse is an extension of the residents home and is their place to enjoy a variety of social activities, engage with one another, expand on their hobbies or just relax amongst friends. Located on the growing Sunshine Coast and only six kilometres from Stockland Caloundra Shopping Centre, Bellcarra Bellcarra Retirement Resort Caloundra, Old 125 360.000-444.000 Retirement Resort is close to the centre of Caloundra and Kings Beach. The village features a swimming pool, bowling green and 2003 billiards room. Farrington Grove Retirement Estate Farrington Grove Retirement Estate is a popular village located in the quiet outer Brisbane suburb of Ferny Hills. Village facilities 95 199.000-619.000 Ferny Hills, Qld include billiards, solar-heated pool, barbecue area, hairdresser, gym, computer room, library and hobby shed. Fig Tree Village Fig Tree Village is well located adjacent to a neighbourhood shopping centre with access to medical and recreational facilities. 187 375.000-550.000 Murrumba Downs, Old The village offers a heated indoor pool, bowling green, bar, library, gym, billiards room and hair salon. 2009 Greenleaves Retirement Village is located adjacent to the largest shopping centre in Brisbane's southside with over 440 stores, Greenleaves Retirement Village 104 cinema complex and Town Centre. Greenleaves features a bowling green and pool, connected via a BBQ entertainment area. Upper Mt Gravatt, Qld 165.000-520.000 1986 A public bus stop is located at the village entry. Stockland's Newport Retirement Living is nestled in Moreton Bay and designed to provide state-of-the-art, low-maintenance living to the over 55s market. The development is located in the heart of Newport and driven by a vision to create a highly connected and accessible community that enhances liveability and encourages residents to be social, active, and enjoy a Newport Retirement Living 42 419.000-669.000 Newport, Qld 2019 healthy bayside lifestyle. Designed for the active retiree, Newport offers residents a number of high-end facilities including a wellness hub with a gym and swimming pool, billiards room, library and alfresco barbecue area with a living community table to grow herbs. North Lakes Retirement Resort is 31 kilometres from Brisbane CBD. The resort style village offers two outstanding community centres with cafe, bar, hair salon, bowling green, pool, gym, town hall and a mix of multi-purpose spaces. The resort is North Lakes Retirement Resort 355 North Lakes, Old 135.000-695.000 2005 located within the wider North Lakes Town Centre with easy walking distance to the shopping centre, health, dining and Pine Lake Village is located at Elanora on Queensland's Gold Coast with its famous beaches close by and features a swimming Pine Lake Village 147 pool and views of the nearby lake. The village is in walking distance to public transport and Pine Lake Shopping Centre with cafés Elanora, Old 182,000-490,000 1982 and specialty stores Salford Waters Retirement Estate Situated on the Moreton Bay waterfront in Victoria Point, Salford Waters Retirement Estate is less than three kilometres to Victoria Point, Old 181 120.000-689.000 1993 Victoria Point Shopping Centre and less than 40 kilometres to Brisbane's CBD. Shine Birtinya is located in the heart of the Sunshine Coast, between Mooloolaba and Caloundra and only 900 metres to the Shine Birtinya new Sunshine Coast University Hospital and 1.6 kilometres from Stockland's Birtinya Shopping Centre with Coles, Aldi, cafe's, Birtinya, Old 45 289,000-740,000 2018 restaurants and specialty stores. The new village features a clubhouse across two levels including a Wellness Centre with hair salon, gym, clinical consult rooms and a dedicated exercise physiologist. Bay Village Retirement Estate sits amongst stunning gardens and is surrounded by rolling hills and the coast. It is one of South Bay Village Retirement Estate 161 Australia's most sought after resort areas and just minutes away from the town centre of Victor Harbor - great for shopping Victor Harbor, SA 195.500-349.000 1984 and entertainment. Hillsview Retirement Village sits on a stunning hillside overlooking the Happy Valley Reservoir and the coastline of Gulf St. Hillsview Retirement Village Vincent, Village features include fully heated indoor swimming pool, beautiful clubhouse with outdoor entertainment area Happy Valley, SA 233 129.000-370.000 and outdoor kitchen, a communal veggie patch, workshop and craft room, daily village bus service to local amenities, and 1982

competition lawn bowling green.

69 Communities CENTRES COMMUNITIES LIVING

RETIREMENT

Property	Location	Total units	Price range (\$)*	Project description
Lightsview Retirement Village 2012	Lightsview, SA	102	375,000-540,000	Lightsview is a beautiful new village located just over nine kilometres from Adelaide's city centre. Along with designer two and three bedroom villas, Lightsview has a stunning clubhouse in the heart of the community. Featuring a library, community kitchen and bar, gym, outdoor dining and more, all set amongst gardens and recreation areas.
Ridgehaven Rise Seniors' Living Community 1984	Ridgehaven, SA	176	185,000-497,000	This well established village has excellent community facilities including a community hall, library, leisure vehicle parking, The Gums Community Centre and a village bus. This is complemented by an excellent range of community activities such as sewing and craft, bingo and exercise groups.
Salford Retirement Estate 1990	Aberfoyle Park, SA	74	288,000-341,000	Located in the tree-studded foothills of South Australia's Aberfoyle Park, Salford Retirement Estate is 20 kilometres from Adelaide's CBD and less than three kilometres to the local shopping centre. Facilities on site include a community hall with communal kitchen, library, billiards room, alfresco barbeque and entertaining area, croquet garden and bocce pit.
Somerton Park Seniors' Living Community [†] 1968	Somerton Park, SA	277	90,000-654,000	Somerton Park Seniors' Living Community is a wonderful multi-precinct community. The village provides a wonderfully safe and secure environment with a wide range of activities and facilities on offer. This vibrant, independent community offer a huge range of low-maintenance, high-enjoyment homes, the options are as unique as our people.
The Grange Retirement Estate 1992	Grange, SA	57	399,000-450,000	The Grange Retirement Estate is located just over one kilometre from the seafront suburb of Grange and 12 kilometres from Adelaide's CBD. The village is in close proximity to public transport, hospital and shopping centres. On site facilities include a newly refurbished community centre, alfresco barbeque entertaining area and bowling green.
The Villas in Brighton 1994	Brighton, SA	29	470,000-515,000	The Villas in Brighton is a small tight knit community offering stylish two and three bedroom villas in an idyllic location, just a short walk to Jetty Road Brighton, beaches, shopping and connections to public transport.
The Villas on Milton Avenue 2001	Fullarton, SA	4	600,000-600,000	Located in the quiet, leafy streets of Fullarton are the four delightful villas known as The Villas on Milton Avenue.
Unity Retirement Village 1985	Aberfoyle Park, SA	129	116,000-345,000	Located in Aberfoyle Park against the Adelaide foothills, Unity's facilities include a bowling green, recreation hall, dining room, and tennis court. It is walking distance to Aberfoyle Park Shopping Centre.
Walnut Grove Retirement Estate 1995	Old Reynella, SA	65	280,000-345,000	Walnut Grove Retirement Estate is located in historic Old Reynella, a short distance from some of South Australia's oldest vineyards and ideally situated near supermarkets and specialty shops.
Arilla Village 2010	South Morang, Vic	202	340,000-735,000	Arilla Village is situated in Melbourne's north, home to over 280 residents offering a range of independent living villas and apartments with floor plans to suit every budget and lifestyle. The health and wellbeing centre, located on the ground floor of the apartment building, features a pool, gym, hair salon and medical consulting suite. The village offers a range of activities and the community centre features a cafe, library, town hall and bowling green.
Bundoora Village 2003	Bundoora, Vic	242	183,000-650,000	Bundoora Village is situated close to the Northern Ring Road, RMIT University and shopping strips, and is well serviced by public transport. The 6.7 hectare site enjoys excellent views over the Plenty Valley Gorge.
Cameron Close Village 1989	Burwood, Vic	183	99,000-115,0000	Cameron Close Village is situated in Burwood, close to the exclusive shopping and restaurant precincts of Camberwell and Canterbury, and is well serviced by bus and tram routes linking to rail and Chadstone Shopping Centre. Elevated parts of the property enjoy district and CBD skyline views.
Donvale Village 1990	Donvale, Vic	144	128,000-615,000	Donvale Village is located on Springvale Road in one of Melbourne's prime eastern suburbs, surrounded by high quality housing and a strong catchment to the north and north-east. Set in a lovely leafy environment with beautiful gardens, Donvale Village offers a convenient lifestyle. Residents enjoy a lively community with easy access to nearby shopping centres and fine dining.
Gillin Park Retirement Village 1990	Warrnambool, Vic	104	89,000-350,000	Located in Warrnambool, near the banks of the Hopkins River on the south-west Victorian coast, Gillin Park Retirement Village is close to the city centre, hospital and shopping centres. The village offers independent living villas and serviced apartments. The new resident clubhouse includes a health and wellbeing room, indoor gym, pool table area, lounge and dining area.
Gowanbrae Village 2008	Gowanbrae, Vic	189	375,000-735,000	Gowanbrae Village enjoys an excellent location north west of Melbourne's CBD, providing quick access to the city, Melbourne Airport and Airport West Shopping Centre. It has spacious, immaculate grounds and the community centre includes a pool, library and bowling green. Home options at Gowanbrae include independent living villas and apartments.
Highlands Retirement Village 2010	Craigieburn, Vic	211	290,000-520,000	Highlands Retirement Village is situated within Stockland's Highlands masterplanned community and a short walk from a medical centre, major shopping centre, Hume Global Learning Centre and Splash Aqua Park and Leisure Centre. The village offers a wide range of homes and floor plans to choose from. The community centre features include a self-serve cafe, town hall, billiards, theatre room, bowling green, outdoor barbecue area and much more.
Knox Village 1978	Wantirna South, Vic	204	315,000-565,000	Knox Village enjoys an excellent location directly opposite Knox Shopping Centre. Set in the diverse eastern suburbs, Knox Village offers a place to relax in style with everything you might need at your doorstep - cafés, restaurants, a cinema complex and a wide range of grocery and retail outlets. Knox also has a vibrant community - with plenty of opportunities to enjoy good company and keep active in retirement.

TO Communities

LOGISTICS WORKPLACE RETAIL TOWN RESIDENTIAL RETIREMENT CENTRES COMMUNITIES LIVING

ESTABLISHED VILLAGES (CONTINUED)

Property	Location	Total units	Price range (\$)*	Project description
Latrobe Village 1989	Reservoir, Vic	249	99,000-410,000	Latrobe Village is the perfect place to retire. Spacious gardens combine with native flora and fauna in an inner-city location - giving residents an exceptionally enjoyable and active lifestyle. Living within walking distance of Summerhill Village Shopping Centre and close to transport, major hospitals, Bundoora Park and Preston Markets.
Long Island Village 1987	Seaford, Vic	160	126,000-410,000	Long Island Village is located just off the Nepean Highway, a short stroll from the Seaford foreshore. Retail amenities servicing the village include Frankston, and Patterson Lakes.
Mernda Retirement Village 2014	Mernda, Vic	274	279,000-650,000	Located within the Stockland residential community, Mernda Retirement Village is conveniently positioned within walking distance to a medical centre and Mernda Villages Shopping Centre featuring Woolworths and a range of specialty stores, cafés and services. The retirement village's modern clubhouse features a heated indoor pool, gym, café and alfresco entertaining area and bowling green. The village has been awarded a 4 Star Green Star accreditation from the Green Building Council of Australia.
Midlands Terrace 1976	Ballarat North, Vic	90	180,000-279,000	Midlands Terrace has been a fixture in the Ballarat community for over 40 years. It offers one and two bedroom villas, with a community centre featuring a bar, kitchen, lounge and dining area, billiards room, library, health consulting room and meeting room. The village is next door to Northway Shopping Centre and Hailey House aged care facility.
Oak Grange Village 1984	Brighton East, Vic	110	280,000-500,000	Oak Grange is located on Hawthorn Road, Brighton East, close to Brighton's famous beaches, shops and cafés. The Nepean Highway provides easy access to the city.
Patterson Lakes Village 1980	Patterson Lakes, Vic	207	138,000-360,000	Patterson Lakes Village is located directly opposite Patterson Lakes Shopping Centre. Its own tranquil lake and established gardens provide beautiful surrounds to our residents. Patterson Lakes Village features a stunning clubhouse and has both independent living villas and serviced apartments.
Plenty Valley Village 2006	Epping, Vic	204	149,000-610,000	Plenty Valley Village is situated off McDonalds Road in Epping, within close proximity to the nearby Epping shopping complex. The location is well serviced with transport, healthcare, medical and aged care facilities.
Salford Park Community Village 1983	Wantirna, Vic	170	320,500-560,000	Residents at Salford Park Community Village live independently in one or two bedroom low maintenance villas within a friendly community surrounded by lush green gardens. There is an onsite aged care facility owned and operated by Opal Aged Care under the partnership established between Stockland and Opal Aged Care.
Selandra Rise Retirement Village 2013	Clyde North, Vic	211	357,000-612,000	The village is located within the Selandra Rise residential community, opposite a Woolworths and specialty shopping centre. The village clubhouse in the central heart to the communtiy and features an indoor heated pool, bowling green, gym and self-service café. The Green Building Council of Australia awarded the village an Australian first 4 Star Green Star – Custom Design Certified Rating.
Tarneit Skies Retirement Village 2003	Tarneit, Vic	158	220,000-450,000	Tarneit Skies Retirement Village is located less than 35 kilometres from the Melbourne CBD in the Western suburbs. The village features an indoor swimming pool, gymnasium, dance floor and theatrette. Tarneit Shopping Centre is within walking distance and there is also a public bus stop outside the village.
Templestowe Village 1983	Templestowe, Vic	153	125,000-560,000	Templestowe Village is set in a park-like environment with its own private lake and manicured grounds. Close to shops and opposite beautiful Westerfolds Park, which features walking tracks along the banks of the Yarra River, barbecue facilities and picnic areas.
The Lakes Estate 2000	Taylors Lake, Vic	170	95,000-540,000	The Lakes Estate is ideally located on the corner of Kings Road and Melton Highway, directly opposite Watergardens Town Centre and railway station. The village offers a range of independent living villas, apartments and serviced apartments.
Vermont Village 1981	Vermont South, Vic	125	255,000-370,000	Vermont Village benefits from an excellent location, plenty of open space and established gardens. Located on Burwood Highway near Koomba Park, the village is close to several large shopping centres including Vermont South, Knox, The Glen and Forest Hill.
Wantirna Village 1986	Wantirna, Vic	180	135,000-560,000	Wantirna Village benefits from an outstanding range of retail and transport amenities. The 6.3 hectare site adjoins the Blind Creek Reserve and is close to the Dandenong Ranges National Park, Morack and Ringwood Golf Course, Knox Library and several hospitals.
Affinity Village† 2011	Baldivis, WA	155	210,000-469,500	Affinity Village is conveniently located opposite Stockland Baldivis Retail Town Centre, a medical centre and other amenities. The clubhouse is the first retirement living building in Australia to be awarded a 5 Star Green Star Public Building rating from the Green Building Council of Australia. It boasts a range of facilities including indoor swimming pool and gym, media room, dance floor, craft room, computer room with library, hair salon, billiards room, kitchen, bar, lounge, dining area, alfresco dining area, outdoor kid's playground and bowling green.

9,412

^{*} Price range based on market value of units previously settled

[†] Currently under development



2 Communities LOGISTICS WORKPLACE RETAIL TOWN RESIDENTIAL RETIREMENT

DEVELOPMENT PIPELINE Property Location **Total units Project description** Completed Aspire by Stockland is an over 55s community within Elara's masterplanned community located at Marsden Park, 50 kilometres north-west of Sydney CBD. The community is conveniently situated close to public transport and services and just a short drive from Sydney Business Park and Rouse Hill Aspire at Elara Marsden Park, NSW Town Centre, It offers a range of spacious, modern two and three bedroom freestanding homes and exclusive access to the resort-style clubhouse. The Pavilion, at the heart of the community that is now completed. Facilities include an outdoor heated swimming pool, alfresco dining area, lounge and fireplace, gym and library and multipurpose rooms. Cardinal Freeman The Residences is in the sought after inner-west suburb of Ashfield. Close to shops and transport, the village features a magnificent chapel and restored Heritage Garden along with the historic Glentworth House. Cardinal Freeman's final release is now selling, with the last building Cardinal Freeman The Residences Ashfield NSW having been completed June 2019. Industry recognised for excellence in design, Cardinal Freeman has won three awards through UDIA and Urban Taskforce to date. Opal Aged Care opened a new onsite aged care facility in 2016 with 133 beds. Stockland's Newport Retirement Living is nestled in Moreton Bay and designed to provide state-of-the-art, low-maintenance living to the over 55s market. The development is located in the heart of Newport and driven by a vision to create a highly connected and accessible community that enhances Newport Retirement Living Newport, Qld liveability and encourages residents to be social, active, and enjoy a healthy bayside lifestyle. Designed for the active retiree, Newport offers residents a number of high-end facilities including a wellness hub with a gym and swimming pool, billiards room, library and alfresco barbecue area with a living community table to grow herbs. Shine Birtinya is located in the heart of the Sunshine Coast, between Mooloolaba and Coloundra and only 900 metres to the new Sunshine Coast Shine Birtinya Birtinya, Qld University Hospital and 1.6 kilometres from Stockland's Birtinya Shopping Centre with Coles, Aldi, cafe's, restaurants and specialty stores. The new village features a clubhouse across two levels including a Wellness Centre with hair salon, gym and a dedicated exercise physiologist. Lightsview is a beautiful new village located just over nine kilometres from Adelaide's city centre. Along with designer two and three bedroom villas, Lightsview Retirement Village Lightsview, SA Lightsview has a stunning clubhouse in the heart of the community. Featuring a library, resident run cafe and bar, gym, outdoor dining and more, all set amongst manicured gardens and recreation areas. Located in Warrnambool, near the banks of the Hopkins River on the south-west Victorian coast, Gillin Park Retirement Village is close to the city centre, Gillin Park Retirement Village Warrnambool Vic hospital and shopping centres. The village offers independent living villas and serviced apartments. The new resident clubhouse includes a health and wellbeing room, indoor gym, pool table area, lounge and dining area. Located within the Stockland residential community, Mernda Retirement Village is conveniently positioned within walking distance to a medical centre and Mernda Villages Shopping Centre featuring Woolworths and a range of specialty stores, cafés and services. The retirement village's modern Mernda Retirement Village Mernda, Vic clubhouse features a heated indoor pool, gym, café and alfresco entertaining area and bowling green. The village has been awarded a 4 Star Green Star accreditation from the Green Building Council of Australia. 220 **Current Development Projects** Sitting within Willowdale's masterplanned community, located 50 kilometres south-west of Sydney's CBD and 1.5 kilometres from Leppington train station, Willowdale Retirement Village offers residents connection to a community, security and convenience. Designed to be the heart of the village, Willowdale Retirement Village Denham Court, NSW the Clubhouse is an extension of the residents home and is their place to enjoy a variety of social activities, engage with one another, expand on their hobbies or just relax amongst friends. Somerton Park Seniors' Living Community is a wonderful multi-precinct community. The village provides a wonderfully safe and secure environment Somerton Park Seniors' Living Community Somerton Park, SA with a wide range of activities and facilities on offer. This vibrant, independent community offer a huge range of low-maintenance, high-enjoyment homes, the options are as unique as our people. Affinity Village is conveniently located opposite to Stockland Baldivis Retail Town Centre, a medical centre and other amenities. The clubhouse is the first retirement living building in Australia to be awarded a 5 Star Green Star Public Building rating from the Green Building Council of Australia. It boasts Affinity Village Baldivis, WA a range of facilities including indoor swimming pool and gym, media room, dance floor, craft room, computer room with library, hair salon, billiards room, kitchen, bar, lounge, dining area, alfresco dining area, outdoor kid's playground and bowling green. $Located \ within \ Calleya's \ master planned \ community just \ south of \ Perth's \ CBD, A spire \ by \ Stockland \ is \ perfectly \ positioned \ across \ the \ road \ from \ the \ future$ Calleya Town Centre, and a short drive from Cockburn Gateway Shopping City and Cockburn Central train station. Aspire by Stockland is an over 55's Aspire at Calleya Treeby, WA community, that upon completion will include 157 homes in a range of spacious, modern two bed + study and three bed villas, each with double car garage. The modern resident clubhouse was completed in 2019 offering a range of resident facilities including resort-style swimming pool, multipurpose room and alfresco dining area.

73 Communities LOGISTICS WORKPLACE RETAIL TOWN RESIDENTIAL RETIREMENT CENTRES COMMUNITIES LIVING

DEVELOPMENT PIPELINE (CONTINUED) Property Location Total units **Project description** To start: within 18 months Pine Lake Village is located at Elanora on Queensland's Gold Coast with its famous beaches close by and features a swimming pool and views of the Pine Lake Village Elanora, Qld 50 nearby lake. Walking distance to public transport and Pine Lake Shopping Centre with cafés and specialty stores. 50 Masterplanning/future projects Located 200m from Epping train station, this development will offer independent living apartments within a vertical retirement village. Featuring a 170 clubhouse with indoor heated swimming pool, bar, gym and billiards room, the development also offers continuum of care through our on-site aged **Epping** Epping, NSW care partner. 170 **Brownfield redevelopments** Potential redevelopments 240 Potential opportunities exist for major redevelopments and minor extensions at a number of villages across the Retirement Living portfolio. 240 Land lease communities Aura LL^{††} Nirimba, QLD Minta LL Berwick, VIC Future LL 2,380

3,325


^{*} Price range based on market value of units previously settled

[†] Currently under development

^{††} Aura is under a Joint Operation arrangement

Addresses

Founded in 1952, today Stockland leverages its diversified model to help create sustainable communities where people live, shop and work.





76 Addresses LOGISTICS WORKPLACE RETAIL TOWN RESIDENTIAL RETIREMENT CENTRES COMMUNITIES LIVING

LOGISTICS ADDRESSES

Asset Name	Address	Suburb	State	Postcode
16 Giffnock Avenue	16 Giffnock Avenue	Macquarie Park	NSW	2113
23 Wonderland Drive	23 Wonderland Drive	Eastern Creek	NSW	2766
60-66 Waterloo Road	60-66 Waterloo Road	Macquarie Park	NSW	2113
Coopers Paddock, Warwick Farm	200 Governor Macquarie Drive	Warwick Farm	NSW	2170
Forrester Distribution Centre	40-88 Forrester Road	St Marys	NSW	2760
Granville Industrial Estate	9-11a Ferndell Street	South Granville	NSW	2142
Gregory Hills Industrial Estate	Corner of Camden Valley Way & Turner Road	Gregory Hills	NSW	2557
Ingleburn Logistics Park	35-47 Stennett Road	Ingleburn	NSW	2565
Macquarie Technology Park	11-17 Khartoum Road & 33-39 Talavera Road	Macquarie Park	NSW	2113
Optus Centre	1 Lyonpark Road	Macquarie Park	NSW	2113
Quarry Road	89 Quarry Road	Erskine Park	NSW	2759
Smeg Distribution Centre	2-8 Baker Street	Botany	NSW	2019
Triniti Business Park	39 Delhi Road	North Ryde	NSW	2113
Wetherill Park Distribution Centre	2 Davis Road	Wetherill Park	NSW	2164
Yennora Distribution Centre	81 Byron Road	Yennora	NSW	2161
39 Silica Street, Carole Park	39 Silica Street	Carole Park	Qld	4300
787 Boundary Road, Richlands	787 Boundary Road	Richlands	Qld	4077
Hendra Industrial Estate, Brisbane	420 Nudgee Road	Hendra	Qld	4011
Willawong Distribution Centre	261-269 Gooderham Road	Willawong	Qld	4110
Yatala Distribution Centre	Darlington Drive	Yatala	Qld	4207
72-76 Cherry Lane	72-76 Cherry Lane	Laverton North	Vic	3026
Altona Distribution Centre	32-54 & 56-60 Toll Drive	Altona	Vic	3025
Altona Industrial Estate	20-24, 52-66 Ajax Road, 201-219 Maidstone Street & 18-64 Slough Road	Altona	Vic	3018
Brooklyn Distribution Centre	413 Francis Street	Brooklyn	Vic	3012
KeyWest Distribution Centre, Truganina	1 Carmen Street	Truganina	Vic	3029
Melbourne Business Park	Hopkins Road	Truganina	Vic	3029
Mulgrave Corporate Park	350, 352 Wellington Road & 690 Springvale Road	Mulgrave	Vic	3170
Oakleigh Industrial Estate	1090-1124 Centre Road	Oakleigh South	Vic	3167
Somerton Distribution Centre	20-50, 76-82 Fillo Drive & 10 Stubb Street	Somerton	Vic	3061
Balcatta Distribution Centre	22 Geddes Street	Balcatta	WA	6021

WORKE	DI ACE	ADDD	ECCEC

Asset Name	Address	Suburb	State	Postcode
601 Pacific Highway	601 Pacific Highway	St Leonards	NSW	2065
Walker Street Complex	110 Walker Street & 118 Walker Street	North Sydney	NSW	2060
Piccadilly Complex	133-145 Castlereagh Street & 222 Pitt Street	Sydney CBD	NSW	2000
Durack Centre	263 Adelaide Terrace & 2 Victoria Avenue	Perth CBD	WA	6000

RETAIL ADDRESSES

Asset Name	Address	Suburb	State	Postcode
Stockland Balgowlah	197-215 Condamine Street	Balgowlah	NSW	2093
Stockland Baulkham Hills	375-383 Windsor Road	Baulkham Hills	NSW	2153
Stockland Forster	Breese Parade	Forster	NSW	2428
Stockland Glendale	387 Lake Road	Glendale	NSW	2285
tockland Green Hills	1 Molly Morgan Drive	East Maitland	NSW	2323
tockland Merrylands	McFarlane Street	Merrylands	NSW	2160
tockland Nowra	32-60 East Street	Nowra	NSW	2541
tockland Piccadilly	210 Pitt Street	Sydney CBD	NSW	2000
tockland Shellharbour	Lake Entrance Road	Shellharbour	NSW	2529
hellharbour Retail Park	Lake Entrance Road	Shellharbour	NSW	2529
tockland Wetherill Park	561-583 Polding Street	Wetherill Park	NSW	2164
tockland Baringa	1 Edwards Terrace	Baringa	Qld	4551
ockland Birtinya	8 The Avenue	Birtinya	Qld	4575
cockland Bundaberg	115-119 Takalvan Street	Bundaberg	Qld	4670
ockland Burleigh Heads and Burleigh Central	149 West Burleigh Road	Burleigh Heads	Qld	4220
cockland Cairns	537 Mulgrave Road	Earlville	Qld	4870
cockland Caloundra	47 Bowman Road	Caloundra	Qld	4551
ockland Gladstone	Cnr Philip Street & Dawson Highway	Gladstone	Qld	4680
cockland Hervey Bay	6 Central Ave	Hervey Bay	Qld	4655
ockland North Shore	16-38 Main Street	North Shore	Qld	4818
cockland Rockhampton	Cnr Yaamba Road & Highway One	Rockhampton	Qld	4701
tockland Townsville	Townsville (Main Centre): 310 - 334 Ross River Road Townsville Nathan St: 339 - 355 Ross River Road Aitkenvale QLD 4814	Aitkenvale	Qld	4814
cockland Point Cook	Cnr Murnong & Main Streets	Point Cook	Vic	3030
ockland The Pines	181 Reynolds Road	Doncaster East	Vic	3109
ockland Traralgon	166-188 Franklin Street	Traralgon	Vic	3844
ockland Wendouree	Cnr Norman & Gillies Streets	Wendouree	Vic	3355
ockland Baldivis	Safety Bay Road	Baldivis	WA	6171
ockland Bull Creek	Cnr South Street & Benningfield Road	Bull Creek	WA	6149
ockland Harrisdale	Cnr Nicholson Road & Yellowwood Avenue	Harrisdale	WA	6112
ockland Riverton	Cnr High Road & Willeri Drive	Riverton	WA	6148

RESIDENTIAL COMMUNITIES ADDRESSES

78

Asset Name	Address	Suburb	State	Postcode
Red Hill	La Perouse Street	Red Hill	ACT	2603
Altrove	200 Bridge Street	Schofields	NSW	2762
Anambah	442 Anambah Road	Anambah	NSW	2320
Elara	1 Elara Boulevard	Marsden Park	NSW	2765
llawarra	Cnr Cleveland Road and Avondale Road	Dapto	NSW	2530
Marsden Park North	Lot 700 Park Road Marsden Park	Marsden Park	NSW	2160
	355 Church Street, Parramatta	Parramatta	NSW	2150
Rosebery	5-15 Dunning Ave	Rosebery	NSW	2018
The Gables	121, Old Pitt Town Road	Box Hill	NSW	2765
West Dapto 2	Bong Bong Road	Horsley	NSW	2530
	Willowdale Drive	Denham Court	NSW	2565
 Aura	1 Lukin Terrace	Baringa	Qld	4551
Birtinya (previously Kawana Business Village and Birtinya)	Kawana Way	Kawana Waters	Qld	4575
Bokarina Beach	Nicklin Way	Bokarina	Qld	4575
Caboolture West/Ripeford	Caboolture River Road	Upper Caboolture	Qld	4510
illida	William Palfrey Road	Parkhurst	Qld	4702
roreshore	Corner of Foxwell Road and Oakey Creek Road	Coomera	Qld	4209
Hope Island	2-44 Marina Quays Blvd	Hope Island	Qld	4212
'	Kingfisher Street	Springfield	Qld	4300
	Cnr Griffith Road & Boardman Road	Newport	Qld	4020
'	North-South Arterial Road	North Lakes	Qld	4509
North Lakes Enterprise Precinct	Boundary Road	North Lakes	Qld	4509
	North Shore Boulevard	Burdell	Qld	4818
Pallara	2 Brookbent Road	Pallara	Qld	4110
Paradise Waters	Grampian Drive	Deebing Heights	Qld	4306
Promenade	159 Morris Road	Rothwell	Qld	4022
Sovereign Pocket	Cnr Sovereign Drive & Wollemi Street	Deebing Heights	Qld	4306
win Waters West	David Low Way	Pacific Paradise	Qld	4564
	43 Ridgevale Boulevard	Holmview	Qld	4207
Altona North	1 Blackshaws Road	Altona North	Vic	3025
Brunswick	429 Albert Street	Brunswick	Vic	3056
Cloverton	Corner Dwyer Street & Design Way	Kalkallo	Vic	3064
dgebrook	Corner Merribrook Boulevard & Pattersons Road	Clyde	Vic	3978
Eucalypt	290 Epping Road	Wollert	Vic	3750
Grandview	317 Greigs Road	Truganina	Vic	3029
Haven (previously Altona North)	288 Blackshaws Road	Altona North	Vic	3025
Highlands	1 North Shore Drive	Craigieburn	Vic	3064
Katalia	975 Donnybrook Road	Donnybrook	Vic	3064
Merrifield North	Guns Gully Road	Kalkallo	Vic	3064
Vinta	Soldiers Road (near intersection of Chase Boulevard)	Berwick	Vic	3806
/t Atkinson	59 Greigs Road (near Hopkins Road)	Truganina	Vic	3029
Prion	2a Beachley Street	Braybrook	Vic	3019
Vaterlea	1 Emmeline Row	Rowville	Vic	3178
valerea Amberton Beach	Cnr Cinnabar Drive & Leeward Avenue	Eglinton		6034
Calleya	Cilantro Parkway	Treeby		6164

79 Addresses LOGISTICS WORKPLACE RETAIL TOWN RESIDENTIAL RETIREMENT CENTRES COMMUNITIES LIVING

RESIDENTIAL COMMUNITIES ADDRESSES (CONTINUED)				
Asset Name	Address	Suburb	State	Postcode
Glendalough	2B Rawlins Street	Glendalough	WA	6016
Sienna Wood	Cnr Weatherly Way & Forrest Rd	Hilbert	WA	6112
Sinagra	1040 Wanneroo Road	Sinagra	WA	6065
Vale	96 Egerton Drive	Aveley	WA	6069
Wellard Farms	Telephone Lane	Baldivis	WA	6171
Whiteman Edge	Cnr Everglades Ave & Delegate Approach	Brabham	WA	6055



RETIREMENT LIVING ADDRESSES

Asset Name	Address	Suburb	State	Postcode
Ridgecrest Village	55 Burkitt Street	Page	ACT	2614
Aspire at Elara	Cnr Elara Blvd and Parish Street	Marsden Park	NSW	2765
Bellevue Gardens Retirement Village	1 Parker Street	Port Macquarie	NSW	2444
Bexley Gardens Retirement Village	30 Ellerslie Road	Bexley North	NSW	2207
Camden View Retirement Village	12 Laurie Street	Laurieton	NSW	2443
Cardinal Freeman The Residences	137 Victoria Street	Ashfield	NSW	2131
Castle Ridge Resort	350 Old Northern Road	Castle Hill	NSW	2154
Epping	6 Cambridge Street	Epping	NSW	2121
Golden Ponds Resort	1 Cape Hawke Drive	Forster	NSW	2428
incoln Gardens Retirement Village	23 Marian Drive	Port Macquarie	NSW	2444
ourdes Retirement Village	95 Stanhope Road	Killara	NSW	2071
Aacarthur Gardens Retirement Village	100 Gilchrist Drive	Campbelltown	NSW	2560
Macquarie Grove Retirement Village	24 Macquarie Place	Tahmoor	NSW	2573
Aaybrook Retirement Village	6 Jersey Place	Cromer	NSW	2099
Parklands Retirement Village	Cnr Central Road & Hindman Street	Port Macquarie	NSW	2444
Queens Lake Retirement Village	349 Ocean Drive	Laurieton	NSW	2443
he Cove Village	36 Empire Bay Drive	Daleys Point	NSW	2257
he Village Swansea	35 Wallace Street	Swansea	NSW	2281
he Willows Retirement Village	226 Windsor Road	Winston Hills	NSW	2153
Vamberal Gardens Retirement Village	1 Spencer Street	Wamberal	NSW	2260
Varatah Highlands Retirement Village	25 Tylers Road	Bargo	NSW	2574
Villowdale Retirement Village	245 Jamboree Avenue	Denham Court	NSW	2565
 Aura LL	Banya Avenue	Nirimba	Qld	4551
Bellcarra Retirement Resort	17 Carree Street	Caloundra West	Qld	4551
arrington Grove Retirement Estate	55 Linkwood Drive	Ferny Hills	Qld	4055
ig Tree Village	1 McClintock Drive	Murrumba Downs	Qld	4503
Greenleaves Retirement Village	91 Tryon Street	Upper Mount Gravatt	Qld	4122
North Lakes Retirement Resort	60 Endeavour Boulevard	North Lakes	Qld	4509
ine Lake Village	11 Araucaria Way	Elanora	Qld	4221
Salford Waters Retirement Estate	9 Salford Street	Victoria Point	Qld	4165
Newport Retirement Living	39 Lakeview Promenade	Newport	Qld	4020
Shine Birtinya	3 Reflection Crescent	Birtinya	Qld	4575
Bay Village Retirement Estate	Philip Avenue	Victor Harbor	SA	5211
	18 McHarg Road	Happy Valley	SA	5159
ightsview Retirement Village	26 East Parkway	Lightsview	SA	5085
Ridgehaven Rise Seniors' Living Community	33 Golden Grove Road	Ridgehaven	SA	5097
Salford Retirement Estate	1A Lyn Street	Aberfoyle Park	SA	5159
Somerton Park Seniors' Living Community	91 Diagonal Road	Somerton Park	SA	5044
he Grange Retirement Estate	Sylvan Way	Grange	SA	5022
he Villas in Brighton	Noble Close	Brighton	SA	5048
Fhe Villas on Milton Avenue	1 Milton Avenue	Fullarton	SA	5063
Jnity Retirement Village	38 Taylors Road	Aberfoyle Park	SA	5159
Valnut Grove Retirement Estate	13 Walnut Street	Old Reynella	SA	5161
Arilla Village	65 Gordons Road	South Morang	Vic	3752
Bundoora Village	100 Janefield Drive	Bundoora	Vic	3083

RETIREMENT LIVING ADDRESSES (CONTINUED)

Asset Name	Address	Suburb	State	Postcode
Cameron Close Village	155 Warrigal Road	Burwood	Vic	3125
Donvale Village	160 Springvale Road	Donvale	Vic	3111
Gillin Park Retirement Village	45 Mahoneys Road	Warrnambool	Vic	3200
Gowanbrae Village	1A Gowanbrae Drive	Gowanbrae	Vic	3043
Highlands Retirement Village	236-238 Waterview Boulevard	Craigieburn	Vic	3064
Knox Village	466 Burwood Highway	Wantirna South	Vic	3152
Latrobe Village	Village Drive	Reservoir	Vic	3073
Long Island Village	1 Overton Road	Seaford	Vic	3198
Mernda Retirement Village	89 Galloway Drive	Mernda	Vic	3754
Midlands Terrace	1111 Doveton Street North	Ballarat North	Vic	3350
Minta LL	Soldiers Road (near intersection of Chase Blvd)	Berwick	Vic	3806
Oak Grange Village	695-707 Hawthorn Road	Brighton East	Vic	3187
Patterson Lakes Village	130 McLeod Road	Patterson Lakes	Vic	3197
Plenty Valley Village	208 McDonalds Road	Epping	Vic	3076
Salford Park Community Village	100 Harold Street	Wantirna	Vic	3152
Selandra Rise Retirement Village	5 Harmony Chase	Clyde North	Vic	3978
Tarneit Skies Retirement Village	250 Thames Boulevard	Tarneit	Vic	3029
Templestowe Village	29 Fitzsimons Lane	Templestowe	Vic	3106
The Lakes Estate	800 Kings Road	Taylors Lake	Vic	3038
Vermont Village	562-584 Burwood Hwy	Vermont South	Vic	3133
Wantirna Village	2 Old Stud Road	Wantirna	Vic	3152
Affinity Village	38 Norwood Avenue	Baldivis	WA	6171
Aspire at Calleya	Corner Clementine Boulevard and Mudstone Road	Treeby	WA	6164

Stockland Corporation Limited

ACN 000 181 733

Stockland Trust Management Limited

ACN 001 900 741; AFSL 241190

As responsible entity for Stockland Trust

ARSN 092 897 348

Head Office

Level 25, 133 Castlereagh Street SYDNEY NSW 2000



This report is printed on Monza Satin 55 per cent recycled paper, sourced from post consumer waste. The paper is certified against the Forest Stewardship Council (FSC®) standards, which supports the responsible use of the world's forest resources.













This announcement is authorised for release to the market by Ms Katherine Grace, Stockland's Company Secretary

Important Notice

While every effort is made to provide accurate and complete information, Stockland does not warrant or represent that the information in this presentation is free from errors or omissions or is suitable for your intended use. This presentation contains forward-looking statements, including statements regarding future earnings and distributions that are based on information and assumptions available to us as of the date of this presentation. Actual results, performance or achievements could be significantly different from those expressed in, or implied by these forward looking statements. These forward-looking statements are not guarantees or predictions of future performance, and involve known and unknown risks, uncertainties and other factors, many of which are beyond our control, and which may cause actual results to differ materially from those expressed in the statements contained in the release.

The information provided in this presentation may not be suitable for your specific needs and should not be relied upon by you in substitution of you obtaining independent advice. Subject to any terms implied by law and which cannot be excluded, Stockland accepts no responsibility for any loss, damage, cost or expense (whether direct or indirect) incurred by you as a result of any error, omission or misrepresentation in this presentation. All information in this presentation is subject to change without notice.

This presentation is not an offer or an invitation to acquire Stockland stapled securities or any other financial products in any jurisdictions, and is not a prospectus, product disclosure statements or other offering document under Australian law or any other law. It is for information purposes only.