
Property Compendium

30 June 2022

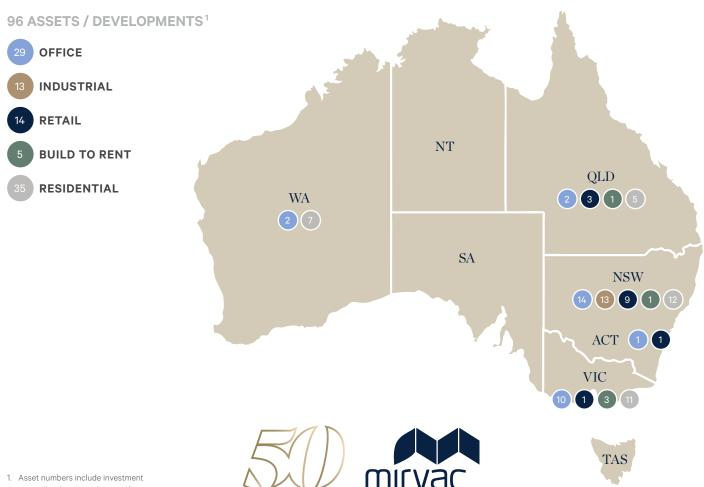


REIMAGINING URBAN LIFE SINCE 1972

FY22 PROPERTY COMPENDIUM INVESTMENT Office Industrial Retail Build to Rent | RESIDENTIAL | IMPORTANT | CONTACT US



Mirvac is a leading, diversified Australian property group



Asset numbers include investment properties, investment properties under construction (IPUC), and assets for sale. Excludes commercial inventory and residential proposed projects.

New South Wales



49 ASSETS AND DEVELOPMENTS



1 Build to Rent

12 Residential



REIMAGINING URBAN LIFE SINCE 1972






New South Wales



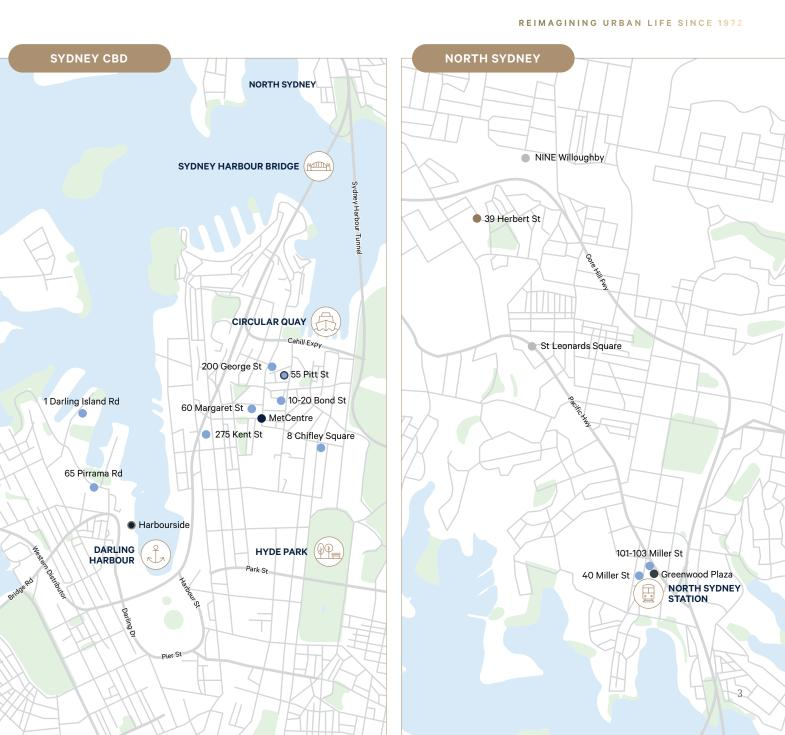
49 ASSETS AND DEVELOPMENTS

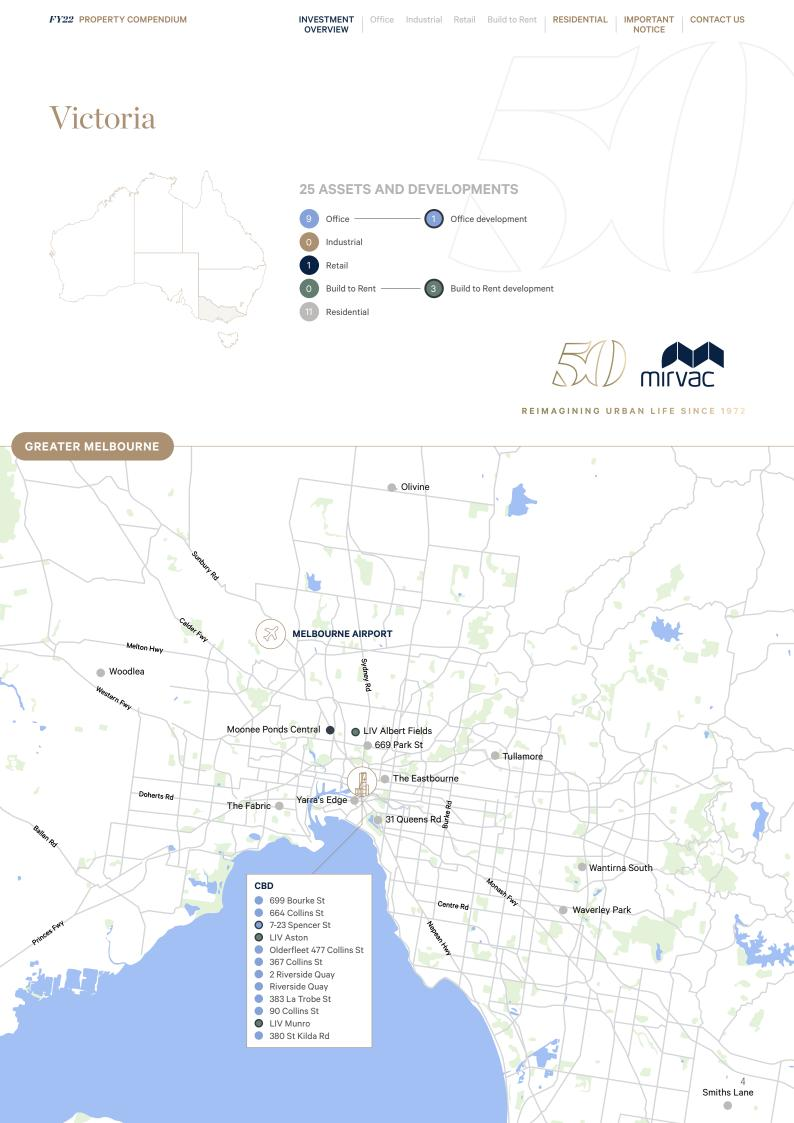


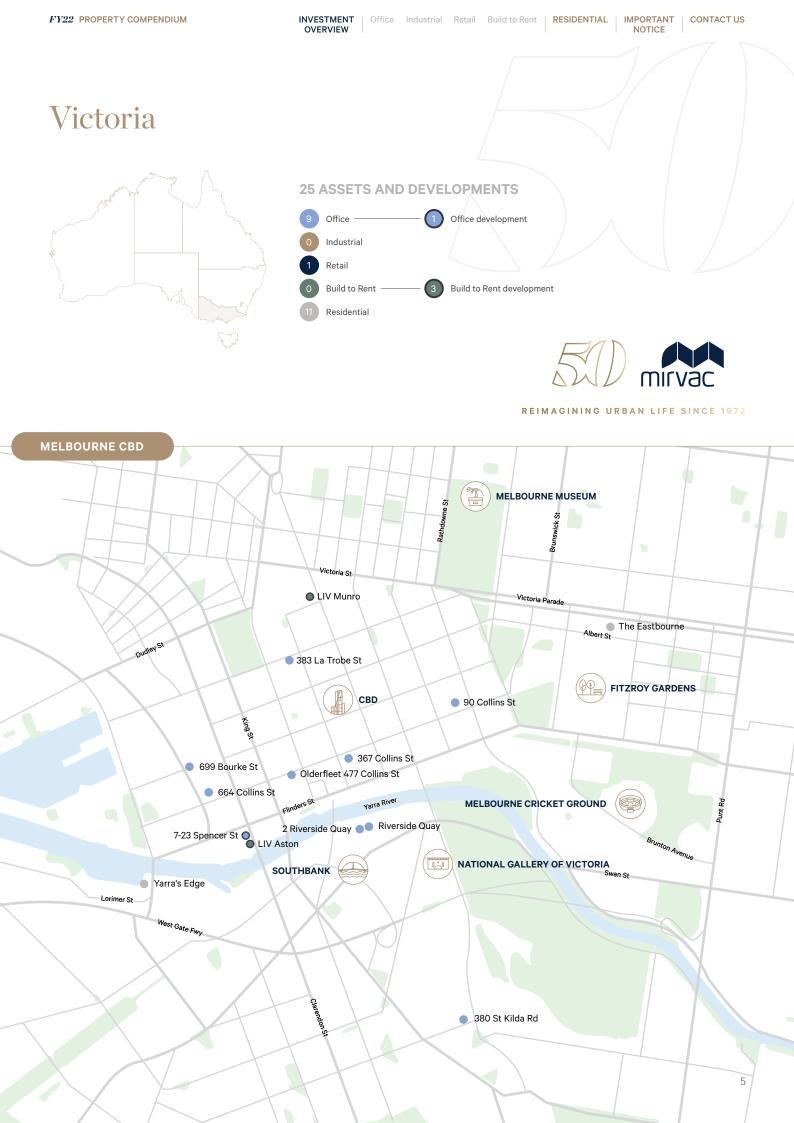


12 Residential











GOLD COAST

BRISBANE

Western Australia



9 ASSETS AND DEVELOPMENTS

2 Office

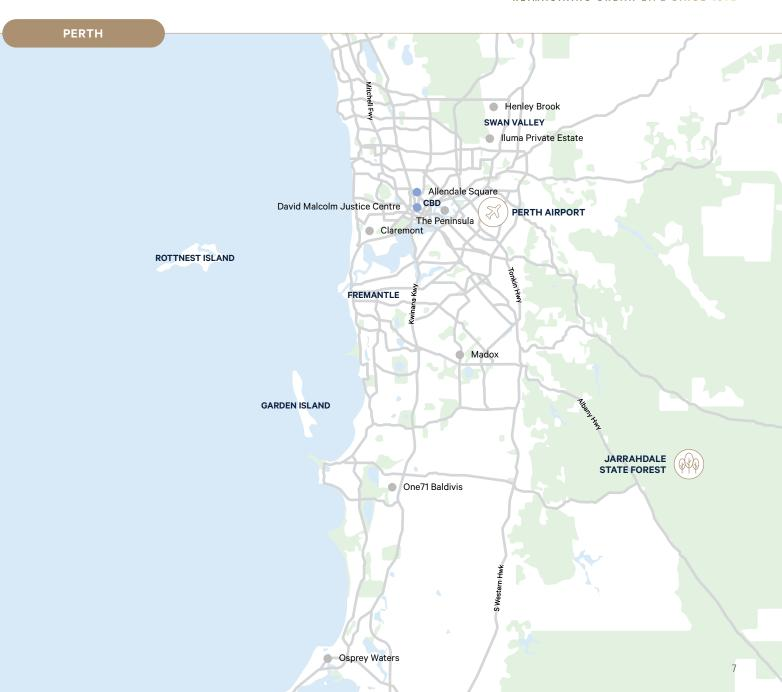
0 Industrial

0 Reta

Build to Rent
Residential



REIMAGINING URBAN LIFE SINCE 1972



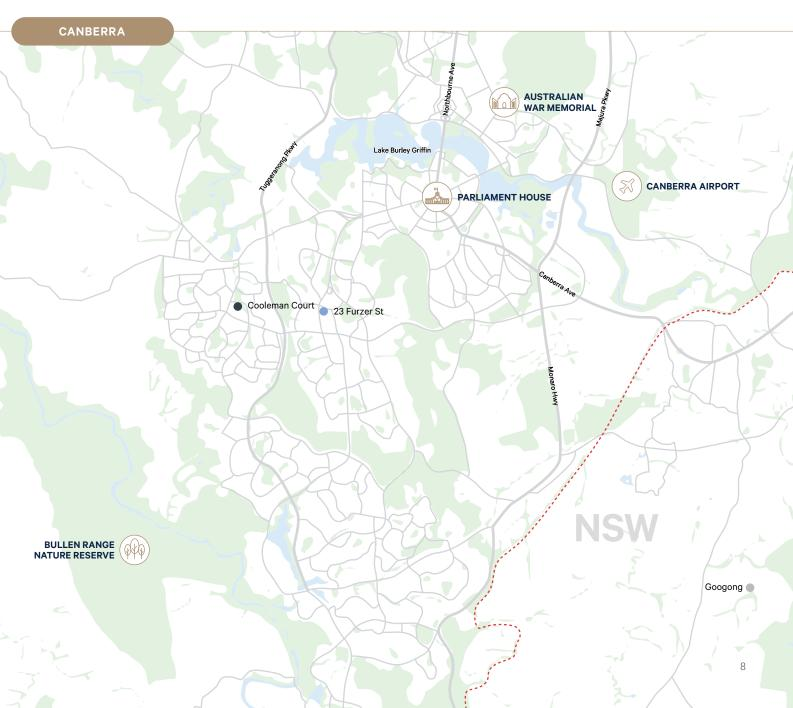
Australia Capital Territory








REIMAGINING URBAN LIFE SINCE 1972



Investment Overview

Mirvac manages a diverse portfolio of investment assets across the office, industrial, retail and build to rent sectors, leased to quality tenants including leading Australian and international companies. Mirvac's integrated business approach includes utilising the specialised in-house asset management team that is responsible for all leasing and property management across the entire portfolio.



MIRVAC GROUP Heritage Lanes, 80 Ann Street, Brisbane FY22 PROPERTY COMPENDIUM



Investment Overview

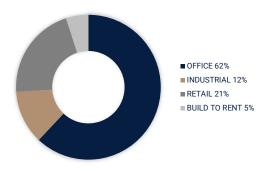
Property Portfolio

as at 30 JUNE 2022

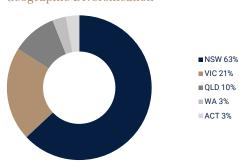
TYPE OF PROPERTY	NO. OF PROPERTIES ¹	VALUATION ²	GLA/NLA ^{1,3} (sqm)	WALE ⁴ (by income)	OCCUPANCY ¹ (by area)	CAP RATE⁵
OFFICE	25	\$8,337m	857,762 sqm	6.4 yrs	95.7%	5.05%
INDUSTRIAL	10	\$1,650m	469,339 sqm	6.7 yrs	100.0%	4.18%
RETAIL	12	\$2,871m	347,800 sqm	3.2 yrs	97.6%	5.35%
BUILD TO RENT	1	\$634m	n/a	n/a	n/a	4.00%
SUBTOTAL	48	\$13,492m	1,674,901 sqm	5.6 yrs	97.3%	5.00%
OTHER INVESTMENTS	n/a	\$84m	n/a	n/a	n/a	n/a
TOTAL PORTFOLIO	48	\$13,576m	1,674,901 sqm	5.6 yrs	97.3%	5.00%

Property Portfolio Diversification

Sector Diversification⁶

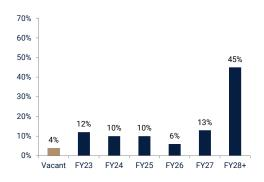


Geographic Diversification⁶

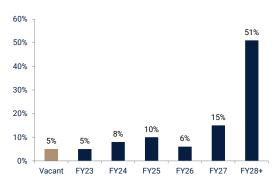


Lease Expiry Profile⁷

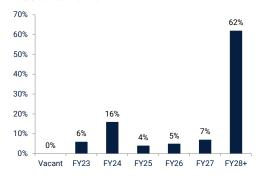
Total Portfolio



Office Portfolio



Industrial Portfolio



Retail Portfolio



- Includes assets for sale, and excludes properties under construction (IPUC) and 90 Collins St, Melbourne (development impacted). Subject to rounding.
 Includes IPUC, assets for sale, and properties being held for development and excludes AASB 16 lease liability gross up amounts. Subject to rounding.
 Retail GLA excludes 80 Bay Street & 1-3 Smail Street, Ultimo (Sydney).
 Excludes IPUC and and office properties being held for development.

- 6. By valuation, including IPUC, assets for sale, and properties being held for development, but excluding other investments.

 7. By income including assets for sale, but excluding IPUC, BTR, other investments and properties being held for development.

Office

Comprising 62% of Mirvac's investment property portfolio, the office portfolio is focused on the core markets of Sydney and Melbourne and has a weighted average lease expiry of 6.4 years.

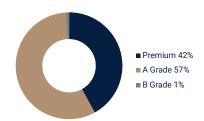


MIRVAC GROUP Olderfleet, 477 Collins Street, Melbourne FY22 PROPERTY COMPENDIUM

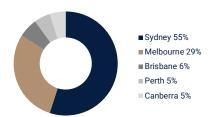


Office

Grade Diversification¹



Geographic Diversification²



	WEIGHTED AVERAGE LEASE EXPIRY (BY INCOME) OCCUPANCY % (BY AREA)					6.4 YEARS 95.7%	
	OFFICE TOTAL		857,762 SQM			\$8,337.1m8	
	OFFICE INVESTMENT IN JOINT VENTURES TOTAL		121,712 SQM			\$1,283.5m	
27	DAVID MALCOLM JUSTICE CENTRE, 28 BARRACK STREET	PERTH, WA	31,881 SQM	3.1%	\$788/SQM	\$248.3m	5.0 Sta
26	LOCOMOTIVE WORKSHOP	EVELEIGH, NSW	31,438 SQM	2.8%	\$873/SQM	\$223.3m	
25	200 GEORGE STREET	SYDNEY, NSW	39,047 SQM	7.3%	\$1,575/SQM	\$580.7m	5.5 St
24	8 CHIFLEY SQUARE	SYDNEY, NSW	736,050 SQM 19,346 SQM	2.9%	\$1,552/SQM	\$7,053.6m ² \$231.2m	5.5 S
	OFFICE INVESTMENT PROPERTIES UNDER CONSTRUCTION TOTAL OFFICE INVESTMENT PROPERTIES AND INVESTMENT PROPERTIES UND	ER	736 050 004			\$401.3m ⁶ \$7,053.6m ⁷	
23		IVILLEDUCKINE, VIC					
22	7-23 SPENCER STREET	MELBOURNE, VIC				\$252.5m \$128.0m	
22	OFFICE INVESTMENT PROPERTIES TOTAL 55 PITT STREET	SYDNEY, NSW	736,050 SQM			\$6,652.3m ⁵ \$252.5m	
21	ALLENDALE SQUARE, 77 ST GEORGES TERRACE	PERTH, WA	28,871 SQM	2.6%	\$812/SQM	\$207.0m	4.0 St
20	189 GREY STREET	SOUTHBANK, QLD	12,595 SQM	1.2%	\$653/SQM	\$92.8m	5.0 S
19	HERITAGE LANES 80 ANN STREET	BRISBANE, QLD	62,788 SQM	5.0%	\$807/SQM	\$400.5m	
18	23 FURZER STREET	PHILLIP, ACT	46,167 SQM	4.8%	\$500/SQM	\$380.0m	6.0 S
17	2 RIVERSIDE QUAY	SOUTHBANK, VIC	21,132 SQM	2.0%	\$781/SQM	\$155.3m	5.5 S
16	RIVERSIDE QUAY	SOUTHBANK, VIC	31,822 SQM	4.8%	\$859/SQM	\$380.0m	4.5 9
15	380 ST KILDA ROAD	MELBOURNE, VIC	23,862 SQM	2.5%	\$598/SQM	\$196.0m	5.5 S
14	383 LA TROBE STREET	MELBOURNE, VIC	10,211 SQM	1.5%	\$724/SQM	\$121.0m	
13	664 COLLINS STREET	MELBOURNE, VIC	26,476 SQM	2.1%	\$718/SQM	\$166.0m	6.0 \$
12	OLDERFLEET 477 COLLINS STREET	MELBOURNE, VIC	58,594 SQM	5.8%	\$841/SQM	\$461.8m	5.0 \$
11	367 COLLINS STREET	MELBOURNE, VIC	37,809 SQM	5.4%	\$798/SQM	\$426.6m	4.5 9
10	699 BOURKE STREET	MELBOURNE, VIC	19,303 SQM	1.3%	\$705/SQM	\$106.0m	5.5
9	65 PIRRAMA ROAD	PYRMONT, NSW	15,931 SQM	2.8%	\$920/SQM	\$220.2m	6.0 9
8	1 DARLING ISLAND	PYRMONT, NSW	22,197 SQM	4.0%	\$917/SQM	\$318.7m	6.0 5
7	75 GEORGE STREET	PARRAMATTA, NSW	9,568 SQM	1.1%	\$662/SQM	\$87.0m	2.5 S
6	SOUTH EVELEIGH PRECINCT	EVELEIGH, NSW	102,292 SQM	5.9%	\$777/SQM	\$465.5m	
5	60 MARGARET STREET	SYDNEY, NSW	40,772 SQM	4.7%	\$1,219/SQM	\$376.8m	4.5 S
4	275 KENT STREET	SYDNEY, NSW	77,255 SQM	11.6%	\$1,316/SQM	\$921.7m	5.5 9
3	10-20 BOND STREET	SYDNEY, NSW	38,319 SQM	4.4%	\$1,182/SQM	\$348.6m	5.5 9
2	40 MILLER STREET	NORTH SYDNEY, NSW	12,615 SQM	2.3%	\$963/SQM	\$180.4m	5.0 9
1	101-103 MILLER STREET	NORTH SYDNEY, NSW	37,473 SQM	4.1%	\$1,062/SQM	\$326.0m	5.0 \$
	PROPERTY	LOCATION	NLA ³	PORTFOLIO	GROSS OFFICE RENT	30 JUNE 2022 ⁴	NABE RATI
				% OF OFFICE		VALUATION AT	

^{1.} By valuation, excluding IPUC.
2. By valuation, including IPUC, properties being held for development, and properties for sale.
3. Includes 90 Collins St, Melbourne and excludes IPUC. Subject to rounding.
4. Valuations represent Mirror's ownership. Subject to rounding.
5. This total value includes 53 Walker Street & 97 Pacific Highway, North Sydney, and 90 Collins Street, Melbourne (development impacted), and South Eveleigh Carpark. These assets are excluded from all other operational metrics. Subject to rounding.
6. This total value includes IPUC of 377 Botany Road, Zetland, valued at \$20.8m. Subject to rounding.
7. This total value includes properties being held for development, 90 Collins Street, Melbourne, 53 Walker St & 97 Pacific Highway, North Sydney, South Eveleigh Carpark and 377 Botany Road, Zetland. Subject to rounding.

rounding.
8. This total value includes IPUC, properties being held for development, properties for sale, 90 Collins Street, Melbourne, 53 Walker St & 97 Pacific Highway, North Sydney, and South Eveleigh Carpark. Subject to

Office

101-103 MILLER STREET

NORTH SYDNEY, NSW



This landmark premium grade office tower and major retail centre is located above Greenwood Plaza in the heart of the North Sydney CBD, with a direct link to North Sydney Railway Station. The complex was built in 1992 and underwent major refurbishment in 2008. A premium grade office tower in North Sydney, it has achieved a 5 Star Green Star rating and a 5 Star NABERS Energy rating.

Summary Information

GRADE	Premium
NABERS RATING	5.0 Star
OWNERSHIP	50% Mirvac, 50% CapitaLand Integrated Commercial Trust
NLA	37,473 SQM
CAR SPACES	187
ACQUISITION DATE	Jun-94
LAST EXTERNAL VALUATION DATE	30-Jun-22
VALUATION AT 30 JUNE 2022	\$326.0m
VALUER	CBRE
CAPITALISATION RATE	5.00%
DISCOUNT RATE	6.00%
GROSS OFFICE RENT	\$1,062/SQM

Major Tenants	NLA SQM	Lease Expiry
Commonwealth of Australia	10,324	Nov-26
Genworth Financial Mortgage Insurance	5,898	Jul-23

VACANCY	11.1%
FY23	5.1%
FY24	24.4%
FY25	6.7%
FY26	0.0%
FY27	38.7%
FY28+	14.0%
WALE	3.1 YEARS

^{1.} Book value represents Mirvac's ownership.

Office

40 MILLER STREET NORTH SYDNEY, NSW



40 Miller Street is an A-grade office building located adjacent to North Sydney Railway Station. Developed by Mirvac in 2000, it enjoys commanding views of Sydney harbour from all floors, with outdoor balconies providing additional amenity for tenants. The building has achieved a 5 Star NABERS Energy rating.

Summary Information

GRADE	A
NABERS RATING	5.0 Star
OWNERSHIP	100%
NLA	12,615 SQM
CAR SPACES	105
ACQUISITION DATE	May-98
LAST EXTERNAL VALUATION DATE	30-Jun-21
VALUATION AT 30 JUNE 2022	\$180.4m
VALUER	Directors Valuation
CAPITALISATION RATE	5.38%
DISCOUNT RATE	6.13%
GROSS OFFICE RENT	\$963/SQM

Major Tenants	NLA SQM	Lease Expiry
UGL	5,814	Feb-28
Infor Global Solutions	1,134	Jul-24

VACANCY	24.6%
FY23	3.1%
FY24	10.3%
FY25	8.3%
FY26	0.0%
FY27	1.4%
FY28+	52.3%
WALE	3.4 YEARS

Office

10-20 BOND STREET SYDNEY, NSW



With a newly refurbished lobby and end of trip facility, 10-20 Bond Street delivers a powerful blend of modern style and function. An A-grade office building with premium grade services, this efficient commercial office tower provides regularly shaped floor plates throughout, inviting natural light to permeate the workspaces and showcase the impressive cityscape and harbour views. The building has achieved a 4 Star Green Star design rating, and a 5.5 Star NABERS Energy rating.

Summary Information

GRADE	A
NABERS RATING	5.5 Star
OWNERSHIP	50% Mirvac, 50% Prime Property Fund Asia Limited Partnership
NLA	38,319 SQM
CAR SPACES	150
ACQUISITION DATE	Dec-09
LAST EXTERNAL VALUATION DATE	30-Jun-21
VALUATION AT 30 JUNE 2022	\$348.6m ⁻¹
VALUER	Directors Valuation
CAPITALISATION RATE	5.00%
DISCOUNT RATE	6.13%
GROSS OFFICE RENT	\$1,182/SQM

Major Tenants	NLA SQM	Lease Expiry
Clearview Administration Services	3,436	Apr-26
Johnson Winter & Slattery Lawyers	2,772	Dec-22

VACANCY	3.5%
FY23	18.1%
FY24	28.2%
FY25	10.6%
FY26	17.7%
FY27	5.5%
FY28+	16.4%
WALE	2.9 YEARS

^{1.} Book value represents Mirvac's ownership.

Office

275 KENT STREET



Completed in 2006, Westpac Place is one of the largest office buildings in Australia and is located in the fast growing north-western corridor of the Sydney CBD. The winner of numerous property industry awards, it provides premium grade office accommodation and is the head office of Westpac Banking Corporation. The precinct also includes a sun-filled urban park available for public use, a newly renovated food court, childcare facilities and a public thoroughfare linking Darling Harbour to the Wynyard transport hub. The building features state-of-the-art technology to minimise environmental impacts and reduce energy costs, and has a 6 Star Green Star Performance rating, and a 5.5 Star NABERS Energy rating.

Summary Information

GRADE	Premium
NABERS RATING	5.5 Star
OWNERSHIP	50% Mirvac, 50% ISPT
NLA	77,255 SQM
CAR SPACES	214
ACQUISITION DATE	Aug-10
LAST EXTERNAL VALUATION DATE	31-Dec-21
VALUATION AT 30 JUNE 2022	\$921.7m ¹
VALUER	Directors Valuation
CAPITALISATION RATE	4.50%
DISCOUNT RATE	6.00%
GROSS OFFICE RENT	\$1,316/SQM

Major Tenants	NLA SQM	Lease Expiry
Westpac	59,465	Oct-30
Westpac L24-32	16,131	Jul-24

VACANCY	1.3%
FY23	0.0%
FY24	0.0%
FY25	25.0%
FY26	0.2%
FY27	0.0%
FY28+	73.5%
WALE	6.6 YEARS

^{1.} Book value represents Mirvac's ownership.

Office

60 MARGARET STREET

SYDNEY, NSW



This A-grade building is situated in the heart of the Sydney CBD and comprises 36 levels of office accommodation and three levels of retail, with direct access to the Wynyard railway station and bus terminal. Developed in 1980, the complex has been progressively refurbished. The building has achieved a 4.5 Star NABERS Energy rating.

Summary Information

GRADE	A
NABERS RATING	4.5 Star
OWNERSHIP	50% Mirvac, 50% Blackstone
NLA	40,772 SQM
CAR SPACES	143
ACQUISITION DATE	Aug-98
LAST EXTERNAL VALUATION DATE	30-Jun-21
VALUATION AT 30 JUNE 2022	\$376.8m ¹
VALUER	Directors Valuation
CAPITALISATION RATE	5.13%
DISCOUNT RATE	6.13%
GROSS OFFICE RENT	\$1,219/SQM

Major Tenants	NLA SQM	Lease Expiry
ING Bank	9,712	May-27
Cliftons	4,171	Dec-28

VACANCY	11.8%
FY23	14.4%
FY24	10.1%
FY25	5.3%
FY26	4.8%
FY27	29.1%
FY28+	24.5%
WALE	3.7 YEARS

^{1.} Book value represents Mirvac's ownership.

Office

SOUTH EVELEIGH PRECINCT EVELEIGH, NSW



Located on Sydney's CBD fringe, South Eveleigh is Mirvac's largest office development to date. Along with its consortium partners, AMP Wholesale Office Fund, Australian Retirement Fund and Centuria Property Funds, Mirvac is bringing to life a new technology and innovation hub, with convenient direct links to Redfern train station. The precinct includes office space, leased to Commonwealth Bank of Australia, ground plane retail, public artworks and range of community facilities, including sports courts, an oval and skate park. Axle (Building 1) and Yerrabingin House (Building 3) reached completion in March 2019. Axle comprises 8 levels and over 44,000 square metres of NLA with 179 car spaces and premium end of trip facilities and has achieved a 6 star Green Star rating, a 6 star NABERS energy rating and a 5 star NABERS water rating. Yerrabingin House is the precinct's cultural hub that brings together Aboriginal and eco-tourism history and knowledge into a multi-layered heritage experience. The Foundry (Building 2) was completed in May 2020 and spans over 50,000 square metres of NLA over 6 levels. With expansive floorplates nearing 9,000 square metres, it has earned the title of one of Australia's first 'groundscrapers' in reference to its large-scale, low-level design. The Foundry is targeting a 6 Star Green Star rating, and a 5 Star NABERS Energy rating.

Summary Information

GRADE		Α
NABERS RATING		-
OWNERSHIP	33.3% Mirvac, 33.3% AMP, 33.	3% Australian Retirement Trust
NLA		102,292 SQM
CAR SPACES		700
ACQUISITION DATE		Aug-19
LAST EXTERNAL VALUATION DATE		31-Dec-20
VALUATION AT 30 JUNE 2022		\$465.5m
VALUER		Directors Valuation
CAPITALISATION RATE		4.88%
DISCOUNT RATE		6.00%
GROSS OFFICE RENT		\$777/SQM
	-	
Major Tenants	NLA SQM	Lease Expiry
Major Tenants CBA (The Foundry)	NLA SQM 51,079	Lease Expiry Nov-35
CBA (The Foundry) CBA (Axle and Yerrabingin House)	51,079	Nov-35
CBA (The Foundry)	51,079	Nov-35
CBA (The Foundry) CBA (Axle and Yerrabingin House) Lease Expiry Profile % Income	51,079	Nov-35 Aug-34
CBA (The Foundry) CBA (Axle and Yerrabingin House) Lease Expiry Profile % Income VACANCY	51,079	Nov-35 Aug-34
CBA (The Foundry) CBA (Axle and Yerrabingin House) Lease Expiry Profile % Income VACANCY FY23 FY24 FY25	51,079	Nov-35 Aug-34 0.2% 0.0% 0.3% 0.0%
CBA (The Foundry) CBA (Axle and Yerrabingin House) Lease Expiry Profile % Income VACANCY FY23 FY24 FY25 FY26	51,079	Nov-35 Aug-34 0.2% 0.0% 0.3% 0.0% 0.2%
CBA (The Foundry) CBA (Axle and Yerrabingin House) Lease Expiry Profile % Income VACANCY FY23 FY24 FY25 FY26 FY27	51,079	Nov-35 Aug-34 0.2% 0.0% 0.3% 0.0% 0.2% 0.0%
CBA (The Foundry) CBA (Axle and Yerrabingin House) Lease Expiry Profile % Income VACANCY FY23 FY24 FY25 FY26	51,079	Nov-35 Aug-34 0.2% 0.0% 0.3% 0.0% 0.2%

^{1.} Book value represents Mirvac's ownership.

Office

75 GEORGE STREET PARRAMATTA, NSW



75 George Street is an A-grade twin tower comprising six levels. Prominently positioned in the heart of Parramatta CBD, at the intersection of George Street and Smith Street, the asset benefits from being located between the traditional centre of Parramatta, and the new development precinct concentrated around Parramatta Square and the future Parramatta metro train station.

Summary Information

GRADE	A
NABERS RATING	2.5 Star
OWNERSHIP	100%
NLA	9,568 SQM
CAR SPACES	104
ACQUISITION DATE	Jan-18
LAST EXTERNAL VALUATION DATE	30-Jun-22
VALUATION AT 30 JUNE 2022	\$87.0m
VALUER	Knight Frank
CAPITALISATION RATE	5.38%
DISCOUNT RATE	6.25%
GROSS OFFICE RENT	\$662/SQM

Major Tenants	NLA SQM	Lease Expiry
Westpac	6,485	Apr-23
HCF	1,888	Apr-23

VACANCY	0.2%
FY23	94.9%
FY24	0.0%
FY25	4.9%
FY26	0.0%
FY27	0.0%
FY28+	0.0%
WALE	0.9 YEARS

Office

1 DARLING ISLAND



Developed by Mirvac in 2006, this fully leased A-grade office campus comprises six office floors along with two basement levels of parking. Situated on the Sydney CBD fringe close to the waterfront, the building features large floor plates of more than 4,400 square metres each and has achieved a 6 Star NABERS Energy rating.

Summary Information

	-
GRADE	A
NABERS RATING	6.0 Star
OWNERSHIP	100%
NLA	22,197 SQM
CAR SPACES	131
ACQUISITION DATE	Apr-04
LAST EXTERNAL VALUATION DATE	31-Dec-21
VALUATION AT 30 JUNE 2022	\$318.7m
VALUER	Directors Valuation
CAPITALISATION RATE	5.38%
DISCOUNT RATE	6.13%
GROSS OFFICE RENT	\$917/SQM

Major Tenants	NLA SQM	Lease Expiry
Google Australia	22,197	Jun-27

	2.22
VACANCY	0.0%
FY23	0.0%
FY24	0.0%
FY25	0.0%
FY26	0.0%
FY27	100.0%
FY28+	0.0%
WALE	5.0 YEARS

Office

65 PIRRAMA ROAD

PYRMONT, NSW



Developed by Mirvac in 2002 with a full lobby and end of trip refurbishment completed in 2021, 65 Pirrama Road is an A grade, waterfront commercial office complex, comprising five office levels. Also known as Bay Centre, located next to Darling Harbour and The Star casino, the building has large floor plates in excess of 3,000 square metres each, and offers tenants a flexible and modern working environment with city and harbour views from all levels. The building has achieved a 6.0 Star NABERS Energy rating.

Summary Information

GRADE	A
NABERS RATING	6.0 Star
OWNERSHIP	100%
NLA	15,931 SQM
CAR SPACES	112
ACQUISITION DATE	Jun-01
LAST EXTERNAL VALUATION DATE	30-Jun-21
VALUATION AT 30 JUNE 2022	\$220.2m
VALUER	Directors Valuation
CAPITALISATION RATE	5.50%
DISCOUNT RATE	6.13%
GROSS OFFICE RENT	\$920/SQM

Major Tenants	NLA SQM	Lease Expiry
John Holland	6,243	Dec-24
Australian Communications & Media Authority	3,889	Feb-28

VACANCY	2.5%
FY23	0.3%
FY24	0.0%
FY25	43.4%
FY26	0.0%
FY27	5.7%
FY28+	48.1%
WALE	4.2 YEARS

Office

699 BOURKE STREET

MELBOURNE, VIC



Developed by Mirvac and completed in 2015, 699 Bourke Street is located at the western edge of Southern Cross Station and affords direct access to transport, food and lifestyle amenities, with the Docklands waterfront within minutes from the front door. The A-grade building is designed to provide premium grade services and promote visual and vertical connectivity for employees, boasting 270 degree views and natural light provided via floor to ceiling glazing. The building has received a 6 Star Green Star Design rating and a 5.5 Star NABERS Energy rating.

Summary Information

GRADE	A
NABERS RATING	5.5 Star
OWNERSHIP	50% Mirvac, 50% Prime Property Fund Asia Limited Partnership
NLA	19,303 SQM
CAR SPACES	86
ACQUISITION DATE	Jun-15
LAST EXTERNAL VALUATION DATE	30-Jun-22
VALUATION AT 30 JUNE 2022	\$106.0m
VALUER	Savills
CAPITALISATION RATE	5.00%
DISCOUNT RATE	6.00%
GROSS OFFICE RENT	\$705/SQM

Major Tenants	NLA SQM	Lease Expiry
AGL Energy	19,303	May-25
Secure Parking	-	Apr-23

VACANCY	0.0%
FY23	3.3%
FY24	0.0%
FY25	96.7%
FY26	0.0%
FY27	0.0%
FY28+	0.0%
WALE	2.9 YEARS

^{1.} Book value represents Mirvac's ownership.

Office

367 COLLINS STREET MELBOURNE, VIC



Refurbished in 2018, 367 Collins Street is ideally located in the centre of the Melbourne CBD, close to public transport, retail, the theatre and arts district and is a short tram ride to the MCG and Etihad Stadium. Lobby and retail upgrades have added to its surrounding aspect, the tower offers spectacular views of the Yarra River and is five minutes walk to Flinders Street Station. The building has achieved a 4.5 Star NABERS energy rating.

Summary Information

GRADE	Α
NABERS RATING	4.5 Star
OWNERSHIP	100%
NLA	37,809 SQM
CAR SPACES	196
ACQUISITION DATE	Nov-13
LAST EXTERNAL VALUATION DATE	31-Dec-20
VALUATION AT 30 JUNE 2022	\$426.6m
VALUER	Directors Valuation
CAPITALISATION RATE	5.25%
DISCOUNT RATE	6.25%
GROSS OFFICE RENT	\$798/SQM

Major Tenants	NLA SQM	Lease Expiry
Optus	8,922	Jul-23
Sportsbet	8,817	Jun-29

VACANCY 1.3% FY23 21.0% FY24 31.2% FY25 11.6% FY26 5.7% FY27 1.2% FY28+ 28.0% WALE 2.9 YEARS	, , , , , , , , , , , , , , , , , , , ,	
FY24 31.2% FY25 11.6% FY26 5.7% FY27 1.2% FY28+ 28.0%	VACANCY	1.3%
FY2511.6%FY265.7%FY271.2%FY28+28.0%		21.0%
FY26 5.7% FY27 1.2% FY28+ 28.0%		
FY27 1.2% FY28+ 28.0%	FY25	
FY28+ 28.0%		
		1.2%
WALE 2.9 YEARS	FY28+	28.0%
	WALE	2.9 YEARS

Office

OLDERFLEET 477 COLLINS STREET

MELBOURNE, VIC



Completed in 2020 and located on Melbourne's premier office street in the heart of the CBD, Olderfleet 477 Collins Street is an iconic 58,000 square metre Premium grade office tower designed by award winning architects Grimshaw, with interiors by Carr Design. The building pays homage to Melbourne's past with its sympathetic refurbishment of three prominent heritage buildings fronting Collins Street. The development includes smart technology, leading sustainability features and premium amenities, including hotel-style end-of trip facilities, childcare, a concierge and flexible space options. Anchor tenant Deloitte has 28,000 square metres of space and they are joined by several other organisations including Norton Rose Fulbright, Lander & Rogers and Urbis. Olderfleet was the first office building in the country to achieve a Platinum Core and Shell WELL Pre-Certification. The building has achieved a 5 Star NABERS Energy and 6 Star Green Star ratings.

Summary	Inf	forma	tion
---------	-----	-------	------

GRADE	Premium
NABERS RATING	5.0 Star
OWNERSHIP	50% Mirvac, 50% Suntec
NLA	58,594 SQM
CAR SPACES	416
ACQUISITION DATE	Jul-20
LAST EXTERNAL VALUATION DATE	31-Dec-20
VALUATION AT 30 JUNE 2022	\$461.8m
VALUER	Directors Valuation
CAPITALISATION RATE	4.75%
DISCOUNT RATE	6.00%
GROSS OFFICE RENT	\$841/SQM

Major Tenants	NLA SQM	Lease Expiry
Deloitte	28,791	Jun-32
Landers & Rogers	5,924	Dec-32

VACANCY	3.7%
FY23	0.0%
FY24	0.0%
FY25	1.5%
FY26	0.0%
FY27	0.6%
FY28+	94.2%
WALE	9.3 YEARS

^{1.} Book value represents Mirvac's ownership.

Office

664 COLLINS STREET

MELBOURNE, VIC



Developed by Mirvac and completed in 2018, 664 Collins Street provides 26,000 square metres of office space across nine levels, with expansive floor plates of over 3,100 square metres. In its unique urban location above Southern Cross Station, 664 Collins Street provides its tenants with uninterrupted city views on all sides, as well as pedestrian access to the station, major tram routes, and both Collins and Bourke streets through a unique elevated open-air public walkway. The building is equipped with smart technology that collects real-time data to improve operational efficiency, as well as pioneering sustainability features driving its 6 star NABERS Energy rating. The building also boasts best in class end-of-trip facilities exclusive to its tenants, along with on-site car parking.

GRADE	A
NABERS RATING	6.0 Star
OWNERSHIP	50% Mirvac, 50% Prime Property Fund Asia Limited Partnership
NLA	26,476 SQM
CAR SPACES	101
ACQUISITION DATE	Apr-18
LAST EXTERNAL VALUATION DATE	30-Jun-22
VALUATION AT 30 JUNE 2022	\$166.0m
VALUER	Savills
CAPITALISATION RATE	4.88%
DISCOUNT RATE	6.00%
RENT	\$718/SQM

Major Tenants	NLA SQM	Lease Expiry
Pitcher Partners	9,086	Jun-30
ExxonMobil	7,176	Apr-28

VACANCY	0.0%
FY23	3.8%
FY24	0.0%
FY25	0.0%
FY26	0.0%
FY27	24.1%
FY28+	72.1%
WALE	6.0 YEARS

^{1.} Book value represents Mirvac's ownership.

Office

383 LA TROBE STREET



Located within Melbourne CBD's legal precinct and close to Flagstaff train station and other public transport services, 383 La Trobe Street is a seven-level B-grade office asset with future redevelopment potential. The office component covers 10,200 square metres and is leased to the Australian Federal Police.

Summary Information

GRADE	В
	В
NABERS RATING	-
OWNERSHIP	100%
NLA	10,211 SQM
CAR SPACES	544
ACQUISITION DATE	Sep-18
LAST EXTERNAL VALUATION DATE	30-Jun-22
VALUATION AT 30 JUNE 2022	\$121.0m
VALUER	Colliers
CAPITALISATION RATE	5.13%
DISCOUNT RATE	6.25%
GROSS OFFICE RENT	\$724/SQM

Major Tenants	NLA SQM	Lease Expiry
Australian Federal Police	10,211	Jun-23
Secure Parking	-	Jun-23

VACANCY	0.0%
FY23	100.0%
FY24	0.0%
FY25	0.0%
FY26	0.0%
FY27	0.0%
FY28+	0.0%
WALE	1.0 YEARS

Office

380 ST KILDA ROAD

MELBOURNE, VIC



This 15-level, A-grade office building comprises six podium levels of up to 2,800 square metres each, with tower floors of 1,200 square metres each. Prominently located at the city end of St Kilda Road and opposite the Royal Botanic Gardens, the building has excellent natural light and views to Port Phillip Bay. 380 St Kilda Road has received approval for refurbishment works which are expected to commence late 2022. The works include a lobby refurbishment, ground floor plane repositioning and end of trip upgrades. The building has achieved a 5.5 star NABERS Energy rating.

Summary Information

GRADE	A
NABERS RATING	5.5 Star
OWNERSHIP	100%
NLA	23,862 SQM
CAR SPACES	331
ACQUISITION DATE	Oct 95 (50%), Apr 01 (50%)
LAST EXTERNAL VALUATION DATE	30-Jun-21
VALUATION AT 30 JUNE 2022	\$196.0m
VALUER	Directors Valuation
CAPITALISATION RATE	5.75%
DISCOUNT RATE	6.25%
GROSS OFFICE RENT	\$598/SQM

Major Tenants	NLA SQM	Lease Expiry
Toll Transport	4,064	Nov-25
WPP	2,545	Jun-25

VACANCY	27.6%
FY23	17.4%
FY24	0.5%
FY25	15.9%
FY26	20.6%
FY27	7.2%
FY28+	10.8%
WALE	2.2 YEARS

Office

RIVERSIDE QUAY

SOUTHBANK, VIC



Riverside Quay is a modern A-grade office complex comprising three individual buildings, situated along the riverfront of Southbank, directly across from Melbourne's CBD. Enjoying panoramic views of the city, Riverside Quay is in close proximity to strong public transport links and excellent amenity, with Flinders Street Station, the Crown Entertainment Complex, Southgate and extensive dining precincts situated in the nearby area. The buildings have achieved an average NABERS Energy rating of 4.5 stars.

Summary Information

GRADE	А
NABERS RATING	4.5 Star
OWNERSHIP	100%
NLA	31,822 SQM
CAR SPACES	82
ACQUISITION DATE	Apr 02 (1&3), Jul 03 (2)
LAST EXTERNAL VALUATION DATE	31-Dec-21
VALUATION AT 30 JUNE 2022	\$380.0m
VALUER	Directors Valuation
CAPITALISATION RATE	5.25%
DISCOUNT RATE	6.25%
GROSS OFFICE RENT	\$859/SQM

Major Tenants	NLA SQM	Lease Expiry
Walker Group	3,096	Dec-22
Japara Holdings Pty Ltd	1,566	Apr-24

VACANCY	0.4%
FY23	21.5%
FY24	10.5%
FY25	15.1%
FY26	10.5%
FY27	19.4%
FY28+	22.6%
WALE	4.0 YEARS

Office

2 RIVERSIDE QUAY

SOUTHBANK, VIC



Developed by Mirvac and completed in 2016, 2 Riverside Quay is located along the waterfront of Southbank, directly across from Melbourne's CBD. The office development was built above an existing eight-level car park structure and comprises 12 levels of office with ground floor retail and a roof top terrace. Leading sustainability initiatives were implemented within the building, including high-performance air conditioning, rainwater capture and recycling, and the use of high-performance glazing and façade systems to reduce solar loads resulting in a 5.5 star NABERS energy rating.

Summary Information

GRADE	A
NABERS RATING	5.5 Star
OWNERSHIP	50% Mirvac, 50% ISPT
NLA	21,132 SQM
CAR SPACES	567
ACQUISITION DATE	Dec-16
LAST EXTERNAL VALUATION DATE	30-Jun-21
VALUATION AT 30 JUNE 2022	\$155.3m
VALUER	Directors Valuation
CAPITALISATION RATE	5.00%
DISCOUNT RATE	6.25%
GROSS OFFICE RENT	\$781/SQM

Major Tenants	NLA SQM	Lease Expiry
PwC	17,257	Jan-29
Wilson Parking	-	Jan-29

VACANCY	0.0%
FY23	0.6%
FY24	0.0%
FY25	0.0%
FY26	0.1%
FY27	7.6%
FY28+	91.7%
WALE	6.3 YEARS

^{1.} Book value represents Mirvac's ownership.

Office

23 FURZER STREET

PHILLIP, ACT



Completed in 2010, this campus style office building was purpose built for the Department of Health and Aged Care and comprises 10 office levels with floors of approximately 4,500 square metres each, as well as two levels of basement parking. The building has achieved a 6 Star NABERS Energy rating, a 6 star NABERS Water rating and a 6 Star Green Star performance rating.

Summary Information

GRADE	Α
NABERS RATING	6.0 Star
OWNERSHIP	100%
NLA	46,167 SQM
CAR SPACES	374
ACQUISITION DATE	Feb-10
LAST EXTERNAL VALUATION DATE	30-Jun-22
VALUATION AT 30 JUNE 2022	\$380.0m
VALUER	Knight Frank
CAPITALISATION RATE	5.25%
DISCOUNT RATE	6.00%
GROSS OFFICE RENT	\$500/SQM

Major Tenants	NLA SQM	Lease Expiry
Department of Health & Aged Care	45,967	Feb-35
Blue Fez	200	Feb-27

VACANCY	0.0%
FY23	0.0%
FY24	0.0%
FY25	0.0%
FY26	0.0%
FY27	0.4%
FY28+	99.6%
WALE	12.6 YEARS

Office

HERITAGE LANES 80 ANN STREET

BRISBANE, QLD



80 Ann Street, or "Heritage Lanes", is a 35 level, approximately 62,800 square metre premium office building in Brisbane's CBD with dual frontage to Turbot and Ann Streets. The building reached practical completion in April 2022, being anchored by Suncorp and KPMG. The building's design provides a number of breathable spaces throughout to take advantage of the local climate and also pays homage to the old Brisbane Produce Exchange which was located on the site until the mid-1900s. This is reflected in the heritage façade fronting Turbot Street and the marketplace experience being created on the ground plane which extends through to the main lobby on Level 1. Designed by Woods Bagot Architects, the building is targeting WELL Gold Shell and Core and 6 Star Green Star as built ratings.

Summary Information

GRADE	Premium
NABERS RATING	-
OWNERSHIP	50% Mirvac, 50% M&G Real Estate
NLA	62,788 SQM
CAR SPACES	125
ACQUISITION DATE	Jul-18
LAST EXTERNAL VALUATION DATE	30-Jun-22
VALUATION AT 30 JUNE 2022	\$400.5m ⁻¹
VALUER	Colliers
CAPITALISATION RATE	4.88%
DISCOUNT RATE	6.00%
GROSS OFFICE RENT	\$807/SQM

Major Tenants	NLA SQM	Lease Expiry
Suncorp	39,845	Jun-32
KPMG	7,742	Sep-30

VACANCY	2.6%
FY23	0.0%
FY24	0.0%
FY25	0.0%
FY26	0.0%
FY27	0.0%
FY28+	97.4%
WALE	9.4 YEARS

^{1.} Book value represents Mirvac's ownership.

Office

189 GREY STREET SOUTHBANK, QLD



Developed by Mirvac in 2005, this 12-level complex features large efficient floor plates of approximately 1,600 square metres each, with excellent natural light and spectacular river and city views. It has achieved a 5 Star NABERS Energy rating.

Summary Information

GRADE	A
NABERS RATING	5.0 Star
OWNERSHIP	100%
NLA	12,595 SQM
CAR SPACES	146
ACQUISITION DATE	Apr-04
LAST EXTERNAL VALUATION DATE	31-Dec-20
VALUATION AT 30 JUNE 2022	\$92.8m
VALUER	Directors Valuation
CAPITALISATION RATE	6.63%
DISCOUNT RATE	7.00%
GROSS OFFICE RENT	\$653/SQM

Major Tenants	NLA SQM	Lease Expiry
NRMA	5,640	Mar-25
Ausenco	2,009	Jan-29

VACANCY	22.0%
FY23	0.0%
FY24	4.6%
FY25	44.9%
FY26	0.0%
FY27	5.5%
FY28+	23.0%
WALE	2.9 YEARS

Investment Property for Sale

Office

ALLENDALE SQUARE, 77 ST GEORGES TERRACE

PERTH, WA



Allendale Square is an iconic 31 level, A-Grade office tower, prominently located in the heart of Perth's CBD. The office tower sits above a retail arcade known as Underground at Allendale Square. Underground acts as an important pedestrian link to the central Perth shopping malls as well as providing access to public transport networks such as Elizabeth Quay train station and bus port. The office tower enjoys column free floor plates and magnificent views of Swan River from the upper levels. Mirvac has progressively upgraded the property since acquisition in 2013 providing our customers with a quality workplace and desirable amenity.

Summary Information

GRADE	А
NABERS RATING	4.0 Star
OWNERSHIP	100%
NLA	28,871 SQM
CAR SPACES	84
ACQUISITION DATE	May-13
LAST EXTERNAL VALUATION DATE	30-Jun-20
VALUATION AT 30 JUNE 2022	\$207.0m
VALUER	Directors Valuation
CAPITALISATION RATE	6.75%
DISCOUNT RATE	7.25%
GROSS OFFICE RENT	\$812/SQM

Major Tenants	NLA SQM	Lease Expiry
WA Bar Chambers	6,037	Feb-31
Minter Ellison	3,439	Feb-24

VACANCY	13.0%
FY23	4.9%
FY24	18.1%
FY25	4.1%
FY26	4.8%
FY27	4.1%
FY28+	51.0%
WALE	6.0 YEARS

Investment Property Under Construction

Office

55 PITT STREET SYDNEY, NSW



With frontages to Pitt, Underwood and Dalley Streets, 55 Pitt Street is a development site that has the potential to deliver approximately 63,000 square metres of premium commercial and activated retail space as part of a vibrant new destination that will contribute towards the revitalisation of the iconic Circular Quay precinct.

Following a successful public exhibition of the Planning Proposal and Voluntary Planning Agreement (VPA), City of Sydney provided consent for Mirvac to commence a design excellence competition in November 2020. The design excellence competition resulted in the appointment of Shop and Woods Bagot to design the precinct in February 2021. A demolition DA was approved in October 2021 enabling demolition to commence on site in November 2021, which is well advanced and in line with the development programme. A stage 2 DA was lodged with the City of Sydney Council in June 2021 for the tower works, and was approved in March 2022.

Summary Information

VALUATION AT 30 JUNE 2022	\$252.5m
EXPECTED DEVELOPMENT VALUE ON COMPLETION	>\$1.8bn¹
ACQUISITION DATE	May-13
TARGET COMPLETION	FY27
OWNERSHIP	100% Mirvac

Note: Image is an artist impression only, final design may differ.

^{1.} Represents 100% expected end value, subject to various factors outside of Mirvac's control such as planning, market demand and COVID-19 upportainties.

Investment Property Under Construction

Office

7-23 SPENCER STREET



In February 2021 planning approval was given for a new mixed-use precinct at 7 Spencer Street on Melbourne's Northbank. The precinct includes an innovative 45,000 square metre, 20 storey office tower as well as a build to rent offering (LIV Aston).

The office tower will feature the latest in Universal Design and is anticipated to include large floorplates and terraces on its stepped-back facade giving access to fresh air, as well as legible markings and touch-free entrances and exits.

Summary Information

VALUATION AT 30 JUNE 2022	\$128.0m
EXPECTED DEVELOPMENT VALUE ON COMPLETION	~\$630m¹
ACQUISITION DATE	Aug-21
TARGET COMPLETION	FY26+
OWNERSHIP	100% Mirvac

Note: Image is an artist impression only, final design may differ.

^{1.} Represents 100% expected end value, subject to various factors outside of Mirvac's control such as planning, market demand and COVID-19 uncertainties.

Office

8 CHIFLEY SQUARE

SYDNEY, NSW



8 Chifley Square brings to life the vision of the internationally renowned Richard Rogers of Rogers Stirk Harbour + Partners together with the Lippmann Partnership. A building for a changing world, this iconic tower pioneers the vertical village concept in Australia, delivering a flexible platform designed to support connectivity, collaboration and flexibility for its tenants. With a commitment to delivering exceptional environmental performance and sustainability, 8 Chifley Square has been awarded a 6 Star Green Star Office Design v2 certified rating, which represents World Leadership in environmental sustainability practices and has achieved a 5.5 Star NABERS Energy rating.

Summary Information

GRADE		Premium
NABERS RATING		5.5 Star
OWNERSHIP		50% Mirvac, 50% Keppel REIT
NLA		19,346 SQM
CAR SPACES		27
ACQUISITION DATE		Dec-13
LAST EXTERNAL VALUATION DATE		31-Dec-20
VALUATION AT 30 JUNE 2022		\$231.2m
VALUER		Directors Valuation
CAPITALISATION RATE		4.88%
DISCOUNT RATE		6.00%
GROSS OFFICE RENT		\$1,552/SQM
Major Tenants	NI A SOM	Lease Expiry

Major Tenants	NLA SQM	Lease Expiry
Corrs Support Services	8,079	Sep-25
InfraBuild Trading Pty Ltd	2,836	Jan-24

VACANCY	19.2%
FY23	0.0%
FY24	19.4%
FY25	2.9%
FY26	47.7%
FY27	10.2%
FY28+	0.6%
WALE	2.5 YEARS

^{1.} Book value represents Mirvac's ownership.

Office

200 GEORGE STREET

SYDNEY, NSW



Completed in 2016, EY Centre is an iconic Premium-grade office tower, designed by award winning architects Francis-Jones Morehen Thorp. The tower is one of the first 'smart' office buildings in Australia, with market leading technology that adjusts the internal environment to meet the needs of tenants. In March 2017, Mirvac received Australia's first Gold WELL-certification for its tenancy at 200 George Street, in addition to a 6 Star Green Star Interior rating. The building has achieved a 6 Green Star As-Built rating, and a 5.5 Star NABERS rating.

Summary Information

GRADE	Premium
NABERS RATING	5.5 Star
OWNERSHIP	50.1% Mirvac, 49.9% M&G Real Estate
NLA	39,047 SQM
CAR SPACES	62
ACQUISITION DATE	Jun-16
LAST EXTERNAL VALUATION DATE	30-Jun-22
VALUATION AT 30 JUNE 2022	\$580.7m ¹
VALUER	JLL
CAPITALISATION RATE	4.38%
DISCOUNT RATE	5.88%
GROSS OFFICE RENT	\$1,575/SQM

Major Tenants ²	NLA SQM	Lease Expiry
EY	25,850	Dec-26
AGL Energy	3,457	Jun-29

VACANCY	0.1%
FY23	0.0%
FY24	1.0%
FY25	0.0%
FY26	19.2%
FY27	62.4%
FY28+	17.3%
WALE	5.1 YEARS

^{1.} Book value represents Mirvac's ownership.

^{2.} Excludes Mirvac tenancy.

Office

LOCOMOTIVE WORKSHOP EVELEIGH, NSW



Completed in 2021 and located in Sydney's CBD Fringe, the Locomotive Workshop provides 31,000 square metres of A grade space over 15 bays, with anchor tenants Quantium Group and OMG. The adaptive re-use and redevelopment of the 1880's-built heritage listed Locomotive Workshop includes a combination of bespoke retail, and modern infill office with innovative heritage design and interpretation. The Locomotive Workshop is of high heritage significance and as such the redevelopment preserved and celebrated the building fabric, its collections and blacksmith activity to create an industry leading example of adaptive reuse and heritage interpretation.

Summary Information

GRADE		Α
NABERS RATING		-
OWNERSHIP	51%	Mirvac, 49% Australian Retirement Trust
NLA		31,438 SQM
CAR SPACES		<u>-</u>
ACQUISITION DATE		Apr-16
LAST EXTERNAL VALUATION DATE		31-Dec-21
VALUATION AT 30 JUNE 2022		\$223.3m
VALUER		Directors Valuation
CAPITALISATION RATE		4.88%
DISCOUNT RATE		6.13%
GROSS OFFICE RENT		\$873/SQM
Major Tenants	NLA SQM	Lease Expiry
Quantium Group	12,369	Oct-31
OMG	4,122	Jun-32

VACANCY	3.0%
FY23	0.1%
FY24	0.0%
FY25	8.6%
FY26	0.6%
FY27	1.5%
FY28+	86.2%
WALE	8.9 YEARS

^{1.} Book value represents Mirvac's ownership.

Office

DAVID MALCOLM JUSTICE CENTRE, 28 BARRACK STREET

PERTH, WA



Developed by Mirvac and completed in late 2015, the David Malcolm Justice Centre (previously Treasury Building) is a 33 level office tower, which fronts on to Barrack Street and is immediately south of Town Hall. The property offers a vaulted multi-storey ground floor lobby, column-free floor plates and views of the Swan River above Level 4. The office tower received a 5 Star Green Star Design rating, a 6 Star Green Star Performance rating and has achieved a 5 Star NABERS Energy rating.

Summary Information

GRADE	Premium
NABERS RATING	5.0 Star
OWNERSHIP	50% Mirvac, 50% Keppel REIT
NLA	31,881 SQM
CAR SPACES	200
ACQUISITION DATE	Sep-15
LAST EXTERNAL VALUATION DATE	31-Dec-20
VALUATION AT 30 JUNE 2022	\$248.3m
VALUER	Directors Valuation
CAPITALISATION RATE	5.25%
DISCOUNT RATE	6.50%
GROSS OFFICE RENT	\$788/SQM


Major Tenants	NLA SQM	Lease Expiry
Minister for Works	30,806	Nov-40

VACANCY	0.0%
FY23	0.0%
FY24	0.3%
FY25	0.0%
FY26	0.3%
FY27	0.0%
FY28+	99.4%
WALE	18.7 YEARS

^{1.} Book value represents Mirvac's ownership.

Industrial

Comprising 12% of Mirvac's investment property portfolio, the industrial portfolio is 100% occupied with a weighted average lease expiry of 6.7 years.



MIRVAC GROUP


Aspect Kemps Creek, Sydney (artist impression, final design may differ)

 $\it FY22$ PROPERTY COMPENDIUM



Industrial

Geographic Diversification¹



			9, 0	F INDUSTRIAL	
			% ℃	PORTFOLIO	VALUATION AT
	PROPERTY	LOCATION	NLA	VALUE ²	30 JUNE 2022 ³
1	CALIBRE ESTATE (BUILDINGS 1-5), 60 WALLGROVE ROAD	EASTERN CREEK, NSW	110,276 SQM	14.8%	\$184.2m
2	HOXTON DISTRIBUTION PARK	HOXTON PARK, NSW	139,607 SQM	19.8%	\$245.8m
3	8 BRABHAM DRIVE	HUNTINGWOOD, NSW	6,249 SQM	2.8%	\$35.2m
4	36 GOW STREET	PADSTOW, NSW	20,389 SQM	4.3%	\$53.5m
5	NEXUS INDUSTRY PARK (BUILDINGS 1-5), LYN PARADE	PRESTONS, NSW	75,791 SQM	18.2%	\$225.3m
6	274 VICTORIA ROAD	RYDALMERE, NSW	22,734 SQM	6.2%	\$77.0m
7	34-38 ANZAC AVENUE	SMEATON GRANGE, NSW	22,062 SQM	4.6%	\$57.1m
8	1-47 PERCIVAL ROAD	SMITHFIELD, NSW	22,545 SQM	5.7%	\$70.3m
9	39 BRITTON STREET	SMITHFIELD, NSW	13,390 SQM	3.2%	\$39.5m
10	39 HERBERT STREET	ST LEONARDS, NSW	36,296 SQM	20.4%	\$253.8m
	INDUSTRIAL INVESTMENT PROPERTIES TOTAL		469,339 SQM		\$1,241.7m
11	ELIZABETH ENTERPRISE	BADGERYS CREEK, NSW			\$221.4m
12	ASPECT	KEMPS CREEK, NSW			\$119.8m
	INDUSTRIAL INVESTMENT PROPERTIES UNDER CONSTRUCT	TION TOTAL			\$341.2m
	INDUSTRIAL INVESTMENT PROPERTIES AND INVESTMENT P	ROPERTIES UNDER CONSTRUCT	ION TOTAL		\$1,582.9m
13	SWITCHYARD	AUBURN, NSW			\$67.0m
	INDUSTRIAL INVESTMENT PROPERTY UNDER CONSTRUCTION	ON & IN JOINT VENTURES TOTAL			\$67.0m
	INDUSTRIAL TOTAL		469,339 SQM		\$1,649.9m
			. ,		<u> </u>
	WEIGHTED AVERAGE LEASE EXPIRY (BY INCOME)				6.7 YEARS

By valuation excluding assets held in funds.
 Excludes IPUC. Subject to rounding.
 Valuations represent Mirvac's ownership. Subject to rounding.

Industrial

CALIBRE ESTATE (BUILDINGS 1-5), 60 WALLGROVE ROAD

EASTERN CREEK, NSW



Calibre Industrial Estate is located in Eastern Creek, NSW, approximately 40 kilometres west of the Sydney CBD and Sydney Airport. The site is positioned on the northwestern corner of the M4 and M7 motorway intersection with an exclusive signalised intersection on Wallgrove Road providing excellent access to the site. The estate comprises of five modern freestanding warehouse buildings that are fully leased.

Summary Information

OWNERSHIP	50% Mirvac, 50% MILP
NLA	110,276 SQM
CAR SPACES	559
ACQUISITION DATE	Dec-16
LAST EXTERNAL VALUATION DATE	30-Jun-22
VALUATION AT 30 JUNE 2022	\$184.2m
VALUER	Colliers
CAPITALISATION RATE	3.82%
DISCOUNT RATE	5.36%

Major Tenants	NLA SQM	Lease Expiry
Sheldon & Hammond	31,221	Jun-28
ACFS Logistics	21,718	Jan-24

VACANCY	0.0%
FY23	38.6%
FY24	21.3%
FY25	0.0%
FY26	15.1%
FY27	0.0%
FY28+	25.0%
WALE	2.6 YEARS

^{1.} Book value represents Mirvac's ownership.

Industrial

HOXTON DISTRIBUTION PARK

HOXTON PARK, NSW



Hoxton Distribution Park is one of Australia's largest industrial facilities, located approximately 35 kilometres south-west of Sydney with excellent access to Port Botany in Sydney's south. It comprises two state-of-the-art facilities that benefit from close proximity to the M7 Westlink Motorway, a major interchange, facilitating north and south bound access to Sydney's orbital network. Both facilities are 100% leased to Woolworths Limited.

Summary Information

OWNERSHIP	50% Mirvac, 50% JP Morgan
NLA	139,607 SQM
CAR SPACES	787
ACQUISITION DATE	Jul-10
LAST EXTERNAL VALUATION DATE	30-Jun-21
VALUATION AT 30 JUNE 2022	\$245.8m
VALUER	Directors Valuation
CAPITALISATION RATE	3.72%
DISCOUNT RATE	5.09%

Major Tenants	NLA SQM	Lease Expiry
Woolworths	88,914	Feb-37
Woolworths	50,693	Jan-32

VACANCY	0.0%
FY23	0.0%
FY24	0.0%
FY25	0.0%
FY26	0.0%
FY27	0.0%
FY28+	100.0%
WALE	12.8 YEARS

^{1.} Book value represents Mirvac's ownership.

Industrial

8 BRABHAM DRIVE

HUNTINGWOOD, NSW



8 Brabham Drive is an A-grade industrial logistics facility designed as a cross-dock incorporating a high clearance, column-free warehouse. Leased to a specialist logistics operator BagTrans, it also features over one hectare of heavy duty, concrete hard stand areas, as well as a truck washing facility.

Summary Information

OWNERSHIP	100%
NLA	6,249 SQM
CAR SPACES	81
ACQUISITION DATE	Jan-15
LAST EXTERNAL VALUATION DATE	31-Dec-21
VALUATION AT 30 JUNE 2022	\$35.2m
VALUER	Directors Valuation
CAPITALISATION RATE	4.25%
DISCOUNT RATE	5.50%

Major Tenants	NLA SQM	Lease Expiry
BagTrans	6,249	Apr-24

VACANCY	0.0%
FY23	0.0%
FY24	100.0%
FY25	0.0%
FY26	0.0%
FY27	0.0%
FY28+	0.0%
WALE	1.8 YEARS

Industrial

36 GOW STREET

PADSTOW, NSW



36 Gow Street is a modern high clearance warehouse with high quality offices and is located near the M5 Motorway, providing quick and easy access to Port Botany and the Sydney CBD.

Summary Information

OWNERSHIP	100%
NLA	20,389 SQM
CAR SPACES	161
ACQUISITION DATE	Feb-17
LAST EXTERNAL VALUATION DATE	30-Jun-22
VALUATION AT 30 JUNE 2022	\$53.5m
VALUER	CBRE
CAPITALISATION RATE	4.50%
DISCOUNT RATE	5.75%

Major Tenants	NLA SQM	Lease Expiry
WSI Logistics	20,389	Aug-30

VACANCY	0.0%
FY23	0.0%
FY24	0.0%
FY25	0.0%
FY26	0.0%
FY27	0.0%
FY28+	100.0%
WALE	8.2 YEARS

Industrial

NEXUS INDUSTRY PARK (BUILDINGS 1-5), LYN PARADE PRESTONS, NSW



Nexus Industry Park comprises a multi-building industrial estate consisting of five modern A grade, freestanding buildings with generous hardstands. It is located on the western alignment of Lyn Parade within the established industrial precinct of Prestons, within close proximity of the M5/M7 interchange, and approximately 40 kilometres south-west of the Sydney CBD.

Summary Information

- -	
OWNERSHIP	100%
NLA	75,791 SQM
CAR SPACES	604
ACQUISITION DATE	Aug-04
LAST EXTERNAL VALUATION DATE	31-Dec-20
VALUATION AT 30 JUNE 2022	\$225.3m
VALUER	Directors Valuation
CAPITALISATION RATE	4.25%
DISCOUNT RATE	5.31%

Major Tenants	NLA SQM	Lease Expiry
Legrand Australia	23,356	Oct-28
De'Longhi	17,267	Feb-24

VACANCY	0.0%
FY23	0.0%
FY24	22.9%
FY25	0.0%
FY26	0.0%
FY27	16.7%
FY28+	60.4%
WALE	5.4 YEARS

Industrial

274 VICTORIA ROAD

RYDALMERE, NSW



274 Victoria Road is an industrial facility located two kilometres north-east of the Parramatta CBD, in close proximity to several major roads, including James Ruse Drive, the M4 Motorway, the Cumberland Highway and Parramatta Road.

Summary Information

OWNERSHIP	100%
NLA	22,734 SQM
CAR SPACES	301
ACQUISITION DATE	Jul-16
LAST EXTERNAL VALUATION DATE	31-Dec-21
VALUATION AT 30 JUNE 2022	\$77.0m
VALUER	Directors Valuation
CAPITALISATION RATE	4.00%
DISCOUNT RATE	5.38%

Major Tenants	NLA SQM	Lease Expiry
Thales Australia	22,734	Nov-32

VACANCY	0.0%
FY23	0.0%
FY24	0.0%
FY25	0.0%
FY26	0.0%
FY27	0.0%
FY28+	100.0%
WALE	10.4 YEARS

Industrial

34-38 ANZAC AVENUE SMEATON GRANGE, NSW



Located at Smeaton Grange in Sydney's south-western growth corridor, this facility was constructed in 2008 into a multi-unit industrial estate and subdivided into six high-clearance units, combined with high quality office space. The estate is easily accessible from the Hume Motorway and close to the M5/M7 junction.

Summary Information

OWNERSHIP	100%
NLA	22,062 SQM
CAR SPACES	183
ACQUISITION DATE	Jan-15
LAST EXTERNAL VALUATION DATE	30-Jun-22
VALUATION AT 30 JUNE 2022	\$57.1m
VALUER	Colliers
CAPITALISATION RATE	4.00%
DISCOUNT RATE	5.38%

Major Tenants	NLA SQM	Lease Expiry
Hurford Wholesale Pty Ltd	7,356	Apr-25
Ausdeck Manufacturing Pty Ltd	3,655	Jan-27

VACANCY	0.0%
FY23	0.0%
FY24	16.7%
FY25	33.0%
FY26	0.0%
FY27	17.5%
FY28+	32.8%
WALE	5.1 YEARS

Industrial

1-47 PERCIVAL ROAD SMITHFIELD, NSW



1-47 Percival Street is an industrial estate comprising multiple warehouses leased to three key tenants which fronts the Cumberland Highway at Smithfield with direct access to the M4 Motorway.

Summary Information

OWNERSHIP	100%
NLA	22,545 SQM
CAR SPACES	275
ACQUISITION DATE	Nov-02
LAST EXTERNAL VALUATION DATE	30-Jun-22
VALUATION AT 30 JUNE 2022	\$70.3m
VALUER	Knight Frank
CAPITALISATION RATE	4.25%
DISCOUNT RATE	5.50%

Major Tenants	NLA SQM	Lease Expiry
Vulcan Steel Pty Ltd	12,115	Jun-34
Voith Turbo	4,993	Jul-24

VACANCY	0.0%
FY23	0.0%
FY24	20.9%
FY25	25.3%
FY26	0.0%
FY27	0.0%
FY28+	53.8%
WALE	7.3 YEARS

Industrial

39 BRITTON STREET SMITHFIELD, NSW



Developed in 1998, 39 Britton Street is a high clearance standalone warehouse with six loading docks and six on-grade roller doors plus an adjoining two-storey office and amenities block. The property is well positioned to major infrastructure, being approximately one kilometre from the Cumberland Highway and five kilometres to the M4 Motorway providing easy access to Port Botany and the Sydney CBD.

Summary Information

OWNERSHIP	100%
NLA	13,390 SQM
CAR SPACES	35
ACQUISITION DATE	Jan-15
LAST EXTERNAL VALUATION DATE	30-Jun-22
VALUATION AT 30 JUNE 2022	\$39.5m
VALUER	Savills
CAPITALISATION RATE	4.00%
DISCOUNT RATE	5.50%

Major Tenants	NLA SQM	Lease Expiry
Tyres 4u	13,390	Sep-28

VACANCY	0.0%
FY23	0.0%
FY24	0.0%
FY25	0.0%
FY26	0.0%
FY27	0.0%
FY28+	100.0%
WALE	6.2 YEARS

Industrial

39 HERBERT STREET

ST LEONARDS, NSW



39 Herbert Street is a high quality 3.7 hectare business park on Sydney's lower North Shore, located three kilometres from North Sydney CBD, six kilometres from the Sydney CBD in close proximity to St Leonards train station. It comprises two commercial buildings, 21 industrial/warehouse/office units as well as a childcare centre and a multi-storey carpark.

Summary Information

OWNERSHIP	100%
NLA	36,296 SQM
CAR SPACES	625
ACQUISITION DATE	Jan-15
LAST EXTERNAL VALUATION DATE	31-Dec-21
VALUATION AT 30 JUNE 2022	\$253.8m
VALUER	Directors Valuation
CAPITALISATION RATE	4.85%
DISCOUNT RATE	6.10%

Major Tenants	NLA SQM	Lease Expiry
Interactive	12,897	Nov-30
Arrow ECS	2,785	Jun-24

VACANCY	0.0%
FY23	4.8%
FY24	15.0%
FY25	4.0%
FY26	12.3%
FY27	12.8%
FY28+	51.1%
WALE	5.6 YEARS

Investment Property Under Construction

Industrial

ELIZABETH ENTERPRISE

BADGERYS CREEK, NSW



Located 800 meters from the proposed Western Sydney airport and eight kilometres from the M7 motorway, Elizabeth Enterprise is expected to benefit from its proximity to approximately \$20 billion in infrastructure improvements in the Western Sydney area, including the new Western Sydney Airport, proposed M12 Motorway and North South rail line.

Mirvac entered into an agreement in August 2018 to acquire Stage 1 of a future 244-hectare industrial estate at Badgerys Creek with Stage 2 (52 hectares) being acquired in April 2021. Stage 1 settled in August 2021.

Stage 1 and 2 were rezoned in September 2020 as part of Tranche 5 of the NSW Planning Acceleration Protocol.

Summary Information

VALUATION AT 30 JUNE 2022	\$221.4m
EXPECTED DEVELOPMENT VALUE ON COMPLETION	~\$1.3bn¹
ACQUISITION DATE	Apr-21 & Aug-21
TARGET COMPLETION	FY24+
OWNERSHIP	100% Mirvac

Note: Image is an artist impression only, final design may differ.

^{1.} Represents 100% expected end value, subject to various factors outside of Mirvac's control such as planning, market demand and COVID-19 uncertainties.

Investment Property Under Construction

Industrial

ASPECT

KEMPS CREEK, NSW



Aspect Industrial Estate is a 56 hectare site located with direct frontage to Mamre Road in the Mamre Road precinct, and set to benefit from the planned \$220 million upgrade to Mamre Road.

Rezoning of the precinct was achieved in June 2020 with rezoning of the Mamre Road precinct included in the second Tranche of NSW Planning Acceleration Protocol. The initial State Significant Development Application (SSD) was approved in June 2022.

Summary Information

VALUATION AT 30 JUNE 2022	\$119.8m
EXPECTED DEVELOPMENT VALUE ON COMPLETION	~\$720m¹
ACQUISITION DATE	Dec-19 & Dec-21
TARGET COMPLETION	FY24+
OWNERSHIP	100% Mirvac

Note: Image is an artist impression only, final design may differ.

^{1.} Represents 100% expected end value, subject to various factors outside of Mirvac's control such as planning, market demand and COVID-19 uncertainties.

Industrial

SWITCHYARD AUBURN, NSW



Switchyard is located 3.3 kilometres from Parramatta CBD and 18 kilometres from Sydney CBD. It is well placed to benefit from significant infrastructure investment including the \$16.8 billion WestConnex project.

The 14-hectare site is set to become a state-of-the-art industrial estate as well as a vibrant employment precinct delivering premium facilities that blend flexible warehousing, office space and small-scale local amenities such as a local café totalling approximately 72,000 square metres of floor space.

Mirvac's redevelopment of the site is a joint venture with an investment vehicle sponsored by Morgan Stanley Real Estate Investing (MSREI).

Summary Information

VALUATION AT 30 JUNE 2022	\$67.0m
EXPECTED DEVELOPMENT VALUE ON COMP	LETION ~\$345m ¹
ACQUISITION DATE	Nov-21
TARGET COMPLETION	FY23
OWNERSHIP	51% Mirvac, 49% North Haven Real Estate Fund IX Global

Note: Image is an artist impression only, final design may differ.


^{1.} Represents 100% expected end value, subject to various factors outside of Mirvac's control such as planning, market demand and COVID-19 uncertainties.

Retail

Comprising 21% of Mirvac's investment property portfolio, the retail portfolio is 97.6% occupied with 68% of the portfolio located in metropolitan Sydney.

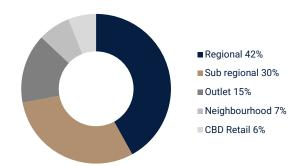


MIRVAC GROUP Broadway Sydney FY22 PROPERTY COMPENDIUM

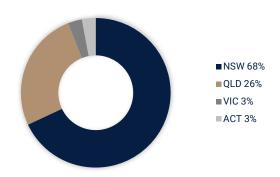


Retail

Grade Diversification¹



Geographic Diversification²



WEIGHTED AVERAGE LEASE EXPIRY (BY INCOMI	-1	,			3.2 YEARS
RETAIL TOTAL		347,800 SQM			\$2,871.0m ⁷
RETAIL INVESTMENT PROPERTIES TOTAL		347,800 SQM			\$2,569.5m
COOLEMAN COURT	WESTON, ACT	10,402 SQM	3.0%	\$129.3m	\$76.5m
MOONEE PONDS CENTRAL	MOONEE PONDS, VIC	19,040 SQM	4.1%	\$166.6m	\$105.0m
ORION SPRINGFIELD CENTRAL	SPRINGFIELD, QLD	71,724 SQM	18.2%	\$489.4m	\$466.9m
KAWANA SHOPPINGWORLD	BUDDINA, QLD	45,407 SQM	7.2%	\$324.8m	\$186.0m
STANHOPE VILLAGE	STANHOPE GARDENS, NSW	18,076 SQM	6.0%	\$170.0m	\$154.0m
SOUTH VILLAGE SHOPPING CENTRE	KIRRAWEE, NSW	14,019 SQM	4.0%	\$155.5m	\$103.0m
RHODES WATERSIDE	RHODES, NSW	34,897 SQM	7.0%	\$187.3m	\$179.0m
METCENTRE	SYDNEY, NSW	6,407 SQM	2.2%	\$22.2m	\$57.5m
GREENWOOD PLAZA	NORTH SYDNEY, NSW	9,038 SQM	3.5%	\$33.5m	\$89.0m
EAST VILLAGE	ZETLAND, NSW	32,951 SQM	12.7%	\$174.0m	\$327.0m
BROADWAY SYDNEY	GLEBE, NSW	52,639 SQM	16.5%	\$565.4m	\$423.9m
BIRKENHEAD POINT BRAND OUTLET	DRUMMOYNE, NSW	33,200 SQM	15.6%	\$232.3m	\$401.7m
PROPERTY	LOCATION	GLA ³	VALUE ⁴	MAT ⁵	30 JUNE 2022 ⁶
			% OF RETAIL	OFNITRE	VALUATION AT
_	BIRKENHEAD POINT BRAND OUTLET BROADWAY SYDNEY EAST VILLAGE GREENWOOD PLAZA METCENTRE RHODES WATERSIDE SOUTH VILLAGE SHOPPING CENTRE STANHOPE VILLAGE KAWANA SHOPPINGWORLD ORION SPRINGFIELD CENTRAL MOONEE PONDS CENTRAL COOLEMAN COURT RETAIL INVESTMENT PROPERTIES TOTAL	BIRKENHEAD POINT BRAND OUTLET BROADWAY SYDNEY EAST VILLAGE GREENWOOD PLAZA MORTH SYDNEY, NSW METCENTRE RHODES WATERSIDE SOUTH VILLAGE SHOPPING CENTRE STANHOPE VILLAGE KIRRAWEE, NSW KAWANA SHOPPINGWORLD BUDDINA, QLD ORION SPRINGFIELD CENTRAL MOONEE PONDS CENTRAL COOLEMAN COURT RETAIL INVESTMENT PROPERTIES TOTAL	BIRKENHEAD POINT BRAND OUTLET DRUMMOYNE, NSW 33,200 SQM BROADWAY SYDNEY GLEBE, NSW 52,639 SQM EAST VILLAGE ZETLAND, NSW 32,951 SQM GREENWOOD PLAZA NORTH SYDNEY, NSW 9,038 SQM METCENTRE SYDNEY, NSW 6,407 SQM RHODES WATERSIDE RHODES, NSW 34,897 SQM SOUTH VILLAGE SHOPPING CENTRE KIRRAWEE, NSW 14,019 SQM STANHOPE VILLAGE STANHOPE GARDENS, NSW 18,076 SQM KAWANA SHOPPINGWORLD BUDDINA, QLD 45,407 SQM MOONEE PONDS CENTRAL MOONEE PONDS, VIC 19,040 SQM RETAIL INVESTMENT PROPERTIES TOTAL 347,800 SQM	BIRKENHEAD POINT BRAND OUTLET DRUMMOYNE, NSW 33,200 SQM 15.6% BROADWAY SYDNEY GLEBE, NSW 52,639 SQM 16.5% EAST VILLAGE ZETLAND, NSW 32,951 SQM 12.7% GREENWOOD PLAZA NORTH SYDNEY, NSW 9,038 SQM 3.5% METCENTRE SYDNEY, NSW 6,407 SQM 2.2% RHODES WATERSIDE RHODES, NSW 34,897 SQM 7.0% SOUTH VILLAGE SHOPPING CENTRE KIRRAWEE, NSW 14,019 SQM 4.0% STANHOPE VILLAGE STANHOPE GARDENS, NSW 18,076 SQM 6.0% KAWANA SHOPPINGWORLD BUDDINA, QLD 45,407 SQM 7.2% MOONEE PONDS CENTRAL SPRINGFIELD, QLD 71,724 SQM 18.2% MOONEE PONDS CENTRAL MOONEE PONDS, VIC 19,040 SQM 4.1% COOLEMAN COURT WESTON, ACT 10,402 SQM 3.0% RETAIL INVESTMENT PROPERTIES TOTAL	PROPERTY LOCATION GLA3 VALUE4 MAT5 BIRKENHEAD POINT BRAND OUTLET DRUMMOYNE, NSW 33,200 SQM 15.6% \$232.3m BROADWAY SYDNEY GLEBE, NSW 52,639 SQM 16.5% \$565.4m EAST VILLAGE ZETLAND, NSW 32,951 SQM 12.7% \$174.0m GREENWOOD PLAZA NORTH SYDNEY, NSW 9,038 SQM 3.5% \$33.5m METCENTRE SYDNEY, NSW 6,407 SQM 2.2% \$22.2m RHODES WATERSIDE RHODES, NSW 34,897 SQM 7.0% \$187.3m SOUTH VILLAGE SHOPPING CENTRE KIRRAWEE, NSW 14,019 SQM 4.0% \$155.5m STANHOPE VILLAGE STANHOPE GARDENS, NSW 18,076 SQM 6.0% \$170.0m KAWANA SHOPPINGWORLD BUDDINA, QLD 45,407 SQM 7.2% \$324.8m ORION SPRINGFIELD CENTRAL SPRINGFIELD, QLD 71,724 SQM 18.2% \$489.4m MOONEE PONDS CENTRAL MOONEE PONDS, VIC 19,040 SQM 4.1% \$166.6m COOLEMAN COURT WESTON, ACT 10,402 SQM 3.0%

^{1.} By valuation, excluding IPUC. As per PCA classification.

By valuation, including IPUC.
 GLA excludes 80 Bay Street & 1-3 Smail Street, Ultimo (Sydney).

^{4.} Excludes IPUC. Subject to rounding.

 $^{5.\,12}$ months to 30 June 2022, in accordance with SCCA guidelines.

^{6.} Valuations represent Mirvac's ownership. Total portfolio value excludes the gross up of lease liabilities under AASB 16. Subject to rounding.
7. This total value includes IPUC of Harbourside, Sydney, valued at \$211.5m and Toombul, Brisbane, valued at \$90m. Excluded from all other metrics. Subject to rounding.

Retail

BIRKENHEAD POINT BRAND OUTLET

DRUMMOYNE, NSW



Birkenhead Point Brand Outlet is situated five kilometres from the Sydney CBD on a prime 3.7-hectare waterfront site. The asset incorporates a premium outlet centre complemented by a convenience-based retail offering anchored by Coles and ALDI, with over 10 mini majors and approximately 120 specialty tenancies. The centre features a range of quality brands including Armani, Bally, Coach, Michael Kors, Nike, Polo Ralph Lauren and Peter's of Kensington. The centre also incorporates approximately 3,600 square metres of commercial office suites and a marina with approximately 200 berths.

Summary Information

CLASSIFICATION	OUTLET CENTRE
OWNERSHIP	100%
GLA	33,200 SQM
CAR SPACES	1,351
ACQUISITION DATE	Dec-14
LAST EXTERNAL VALUATION DATE	30-Jun-21
VALUATION AT 30 JUNE 2022	\$401.7m ⁻¹
VALUER	Directors Valuation
RATE	5.50% 2
DISCOUNT RATE	6.50% 2
CENTRE MAT	\$232.3m
SPECIALTY OCCUPANCY COSTS	15.6% ³
SPECIALTY SALES	\$9,704/sqm

Major Tenants	GLA SQM	Lease Expiry
Coles	2,692	Nov-26
Spotlight	1,796	Sep-26
ALDI	1,448	Nov-25
Peter's of Kensington	1,132	Jan-23

VACANCY	1.9%
FY23	49.4%
FY24	16.4%
FY25	10.8%
FY26	4.7%
FY27	12.0%
FY28+	4.8%
WALE	1.6 YEARS

- 1. Includes Marina operating business (owned by Mirvac Limited) and nearby property 64 Roseby St, Drummoyne.
- 2. Relates to retail component only.
- 3. Includes contracted COVID-19 tenant support.
- 4. In line with SCCA guidelines, adjusted for tenant closures during COVID-19 impacted period.

Retail

BROADWAY SYDNEY

GLEBE, NSW



This dominant centre is located on the fringe of the Sydney CBD and services the densely populated and growing catchment of Sydney's inner city and inner west. The centre is anchored by two discount department stores (Kmart and Target), two supermarkets (Coles and ALDI) and a cinema (Hoyts). The centre also features key tenants including Harris Farm, Apple, H&M, Mecca, LEGO, with approximately 130 specialty stores.

Summary Information

CLASSIFICATION	REGIONAL
OWNERSHIP	50% Mirvac, 50% Perron
GLA	52,639 SQM
CAR SPACES	1,665
ACQUISITION DATE	Jan-07
LAST EXTERNAL VALUATION DATE	30-Jun-22
VALUATION AT 30 JUNE 2022	\$423.9m ¹
VALUER	CBRE
CAPITALISATION RATE	4.75% ²
DISCOUNT RATE	6.00% ²
CENTRE MAT	\$565.4m
SPECIALTY OCCUPANCY COSTS	21.3% ³
SPECIALTY SALES	\$11,646/sqm ⁴

Major Tenants	GLA SQM	Lease Expiry
Kmart	7,394	Mar-33
Hoyts	4,857	Jul-28
Target	4,721	Apr-27
Coles	4,122	Jul-24
H&M	2,475	Aug-31

VACANCY	1.5%
FY23	40.8%
FY24	11.5%
FY25	11.9%
FY26	3.4%
FY27	9.2%
FY28+	21.7%
WALE	2.6 YEARS

- 1. Book value represents Mirvac's ownership. Also includes adjoining properties 52-60 Francis St, Glebe; 80 Bay Street, Ultimo and 1-3 Smail Street, Ultimo.
- 2. Relates to retail component only.
- 3. Includes contracted COVID-19 tenant support
- 4. In line with SCCA guidelines, adjusted for tenant closures during COVID-19 impacted period.

Retail

EAST VILLAGE

ZETLAND, NSW



East Village is an award-winning mixed-use retail centre that opened in October 2014, located three kilometres south of the Sydney CBD in the rapidly densifying urban renewal area of Zetland. The centre is anchored by Coles, an Audi Service Centre and Virgin Active Health Club with over 50 specialty stores. The centre ranked "Number 1" in Australia six years in a row (2016-2021), in Shopping Centre News Little Guns for annual turnover per square metre, and is set to benefit from strong forecast population growth in its catchment.

Summary Information

CLASSIFICATION	SUB REGIONAL
OWNERSHIP	100%
GLA	32,951 SQM
CAR SPACES	671
ACQUISITION DATE	Jul 16 (49.9%) Aug 17 (50.1%)
LAST EXTERNAL VALUATION DATE	31-Dec-21
VALUATION AT 30 JUNE 2022	\$327.0m
VALUER	Directors Valuation
CAPITALISATION RATE	5.00%
DISCOUNT RATE	6.25%
CENTRE MAT	\$174.0m
SPECIALTY OCCUPANCY COSTS	15.7% ¹
SPECIALTY SALES	\$10,253/sqm ²

Major Tenants	GLA SQM	Lease Expiry
Audi Australia Retail	13,172	Oct-34
Virgin Active	4,835	Nov-34
Coles	4,015	Oct-34
East Phoenix	1,280	Dec-26
Victoria Park Montessori Academy	1,173	Dec-26

1 7	
VACANCY	2.0%
FY23	14.5%
FY24	2.8%
FY25	14.5%
FY26	10.7%
FY27	19.0%
FY28+	36.5%
WALE	5.5 YEARS

^{1.} Includes contracted COVID-19 tenant support.

^{2.} In line with SCCA guidelines, adjusted for tenant closures during COVID-19 impacted period.

Retail

GREENWOOD PLAZA

NORTH SYDNEY, NSW



Greenwood Plaza is a three-level centre at the base of Mirvac's iconic 101-103 Miller Street office tower, providing a major pedestrian thoroughfare to the busy North Sydney train station. The asset services the growing North Sydney CBD and has over 90 specialty retail and service outlets, including Romeo's IGA supermarket.

Summary Information

CLASSIFICATION	CBD RETAIL
OWNERSHIP	50% Mirvac, 50% CapitaLand Integrated Commercial Trust
GLA	9,038 SQM
CAR SPACES	347
ACQUISITION DATE	Jun-94
LAST EXTERNAL VALUATION DATE	30-Jun-22
VALUATION AT 30 JUNE 2022	\$89.0m ¹
VALUER	CBRE
CAPITALISATION RATE	5.75%
DISCOUNT RATE	6.50%
CENTRE MAT	\$33.5m
SPECIALTY OCCUPANCY COSTS	53.9% ²
SPECIALTY SALES	\$5,245/sqm ³

Major Tenants	GLA SQM	Lease Expiry
IGA Romeo's	864	Feb-31
Greenwood Hotel	856	Apr-26

VACANCY	7.4%
FY23	37.0%
FY24	19.3%
FY25	13.0%
FY26	10.4%
FY27	2.0%
FY28+	10.9%
WALE	2.0 YEARS

^{1.} Book value represents Mirvac's ownership and includes the 101-103 Miller St car park.

^{2.} Includes contracted COVID-19 tenant support.

^{3.} In line with SCCA guidelines, adjusted for tenant closures during COVID-19 impacted period.

Retail

METCENTRE

SYDNEY, NSW



MetCentre is located at the base of 60 Margaret Street in Sydney and adjoins Wynyard train station, providing a major pedestrian thoroughfare for many CBD workers and visitors. The Centre has excellent exposure to George Street, as well as entrances on Margaret and Jamison Streets and benefits from the light rail on George Street. The centre is anchored by a Woolworths supermarket and has approximately 75 specialty stores, including a significant food offering.

Summary Information

OWNERSHIP 50% Mirvac, 50% GLA CAR SPACES ACQUISITION DATE LAST EXTERNAL VALUATION DATE VALUATION AT 30 JUNE 2022 VALUER Director CAPITALISATION RATE DISCOUNT RATE CENTRE MAT SPECIALTY OCCUPANCY COSTS	CBD RETAIL	LASSIFICATION
CAR SPACES ACQUISITION DATE LAST EXTERNAL VALUATION DATE VALUATION AT 30 JUNE 2022 VALUER CAPITALISATION RATE DISCOUNT RATE CENTRE MAT	% Blackstone	WNERSHIP
ACQUISITION DATE LAST EXTERNAL VALUATION DATE VALUATION AT 30 JUNE 2022 VALUER CAPITALISATION RATE DISCOUNT RATE CENTRE MAT	6,407 SQM	LA
LAST EXTERNAL VALUATION DATE VALUATION AT 30 JUNE 2022 VALUER CAPITALISATION RATE DISCOUNT RATE CENTRE MAT	-	AR SPACES
VALUATION AT 30 JUNE 2022 VALUER CAPITALISATION RATE DISCOUNT RATE CENTRE MAT	Aug-98	CQUISITION DATE
VALUER CAPITALISATION RATE DISCOUNT RATE CENTRE MAT	30-Jun-21	AST EXTERNAL VALUATION DATE
CAPITALISATION RATE DISCOUNT RATE CENTRE MAT	\$57.5m	ALUATION AT 30 JUNE 2022
DISCOUNT RATE CENTRE MAT	ors Valuation	ALUER
CENTRE MAT	5.75%	APITALISATION RATE
	6.50%	ISCOUNT RATE
SPECIALTY OCCUPANCY COSTS	\$22.2m	ENTRE MAT
	47.2%	PECIALTY OCCUPANCY COSTS
SPECIALTY SALES	\$4,955/sqm	PECIALTY SALES

Major Tenants	GLA SQM	Lease Expiry
Woolworths	1,486	Aug-29

VACANCY	13.4%
FY23	30.7%
FY24	5.7%
FY25	13.5%
FY26	8.8%
FY27	8.4%
FY28+	19.5%
WALE	2.5 YEARS

^{1.} Book value represents Mirvac's ownership.

 $^{2. \ \ \}text{Includes contracted COVID-19 tenant support}.$

^{3.} In line with SCCA guidelines, adjusted for tenant closures during COVID-19 impacted period.

Retail

RHODES WATERSIDE

RHODES, NSW



Rhodes Waterside is co-located with IKEA in the significant Rhodes residential and office precinct. Major retailers include Coles, ALDI, Kmart, Bing Lee and Reading Cinemas in addition to over 100 specialty stores. The centre features a strong dining offering and has seen significant growth through catchment population expansion, remixing and customer-focussed initiatives.

Summary Information

CLASSIFICATION	REGIONAL
OWNERSHIP	50% Mirvac, 50% Perron
GLA	34,897 SQM
CAR SPACES	2,414
ACQUISITION DATE	Jan-07
LAST EXTERNAL VALUATION DATE	30-Jun-21
VALUATION AT 30 JUNE 2022	\$179.0m ⁻¹
VALUER	Directors Valuation
CAPITALISATION RATE	5.50%
DISCOUNT RATE	6.25%
CENTRE MAT	\$187.3m
SPECIALTY OCCUPANCY COSTS	21.9%
SPECIALTY SALES	\$8,594/sqm ³

Major Tenants	GLA SQM	Lease Expiry
Reading Cinemas	4,122	Mar-30
Kmart	3,795	Nov-24
Coles	3,497	Jul-31
ALDI	1,597	Jul-33
Bing Lee	1,022	Feb-25

1 7	
VACANCY	3.1%
FY23	30.8%
FY24	11.7%
FY25	16.3%
FY26	10.2%
FY27	5.9%
FY28+	22.0%
WALE	3.1 YEARS

- 1. Book value represents Mirvac's ownership.
- 2. Includes contracted COVID-19 tenant suppor
- 3. In line with SCCA guidelines, adjusted for tenant closures during COVID-19 impacted period.

Retail

SOUTH VILLAGE SHOPPING CENTRE

KIRRAWEE, NSW



South Village Shopping Centre is a recently developed neighbourhood centre which is part of a broader mixed-use project incorporating approximately 750 residential apartments and a significant public park. The centre is located in Kirrawee, 25 kilometres south of Sydney, and is serviced by nearby public transport and the Princes Highway. The centre is anchored by Coles and ALDI, with other key uses including dining, fresh food and services, with over 30 specialty stores.

Summary Information

CLASSIFICATION	NEIGHBOURHOOD
OWNERSHIP	100%
GLA	14,019 SQM
CAR SPACES	541
ACQUISITION DATE	Oct 16 (50%) Jun 17 (50%)
LAST EXTERNAL VALUATION DATE	30-Jun-21
VALUATION AT 30 JUNE 2022	\$103.0m
VALUER	Directors Valuation
CAPITALISATION RATE	5.50%
DISCOUNT RATE	6.25%
CENTRE MAT	\$155.5m
SPECIALTY OCCUPANCY COSTS	16.0%
SPECIALTY SALES	\$7,854/sqm

Major Tenants	GLA SQM	Lease Expiry
Coles	4,501	Nov-38
ALDI	1,518	Nov-28
Panetta Mercato	982	Dec-30

VACANCY	1.1%
FY23	1.6%
FY24	8.2%
FY25	3.0%
FY26	3.9%
FY27	11.9%
FY28+	70.3%
WALE	8.5 YEARS

^{1.} Includes contracted COVID-19 tenant support.

^{2.} In line with SCCA guidelines, adjusted for tenant closures during COVID-19 impacted period.

Retail

STANHOPE VILLAGE

STANHOPE GARDENS, NSW



Developed by Mirvac in the rapidly growing north-west corridor of Sydney, Stanhope Village is conveniently situated adjacent to the area's busy leisure centre and pool facility. Stanhope Village was expanded in 2015 and is anchored by Coles, Kmart and ALDI with approximately 75 specialty stores.

Summary Information

CLASSIFICATION	SUB REGIONAL
OWNERSHIP	100%
GLA	18,076 SQM
CAR SPACES	736
ACQUISITION DATE	Nov-03
LAST EXTERNAL VALUATION DATE	30-Jun-22
VALUATION AT 30 JUNE 2022	\$154.0m
VALUER	Cushman & Wakefield
CAPITALISATION RATE	5.50%
DISCOUNT RATE	6.75%
CENTRE MAT	\$170.0m
SPECIALTY OCCUPANCY COSTS	12.6% ¹
SPECIALTY SALES	\$10,679/sqm ²

Major Tenants	GLA SQM	Lease Expiry
Kmart	5,060	Mar-22 ³
Coles	3,500	Nov-28
ALDI	1,329	Aug-28

VACANCY	0.5%
FY23	35.3%
FY24	10.9%
FY25	14.7%
FY26	7.4%
FY27	9.8%
FY28+	21.4%
WALE	2.6 YEARS

- 1. Includes contracted COVID-19 tenant support
- 2. In line with SCCA guidelines, adjusted for tenant closures during COVID-19 impacted period.
- 3. Renewal under negotiation.

Retail

KAWANA SHOPPINGWORLD

BUDDINA, QLD



Located one hour north of Brisbane in the growing lifestyle region of the Sunshine Coast, Kawana Shoppingworld is a dominant convenience and lifestyle centre. The centre incorporates Woolworths, Coles, ALDI, Big W, six mini-majors and approximately 150 specialty stores. The centre successfully launched Event Cinemas and an expanded dining precinct in late 2018, introducing the first Gold Class theatres on the Sunshine Coast in response to significant customer demand.

Summary Information

CLASSIFICATION	SUB REGIONAL
OWNERSHIP	50% Mirvac, 50% ISPT
GLA	45,407 SQM
CAR SPACES	1,990
ACQUISITION DATE	Dec 93 (50%) Jun 98 (50%) Dec 17 (-50%)
LAST EXTERNAL VALUATION DATE	30-Jun-22
VALUATION AT 30 JUNE 2022	\$186.0m ¹
VALUER	Savills
CAPITALISATION RATE	5.75%
DISCOUNT RATE	6.75%
CENTRE MAT	\$324.8m
SPECIALTY OCCUPANCY COSTS	15.5% ²
SPECIALTY SALES	\$8,737/sqm ³

Major Tenants	GLA SQM	Lease Expiry
Big W	8,383	Jun-21 ⁴
Event Cinemas	5,865	Jul-34
Woolworths	3,648	Nov-29
Coles	3,351	Oct-27
ALDI	1,753	Jul-24

VACANCY	2.0%
VACANCY	3.0%
FY23	33.4%
FY24	15.0%
FY25	14.3%
FY26	5.8%
FY27	7.0%
FY28+	21.5%
WALE	3.0 YEARS

- 1. Book value represents Mirvac's ownership.
- 2. Includes contracted COVID-19 tenant support.
- 3. In line with SCCA guidelines, adjusted for tenant closures during COVID-19 impacted period.
- 4. 10 year renewal agreed with Big W, lease document being finalised.

Retail

ORION SPRINGFIELD CENTRAL

SPRINGFIELD, QLD



Located in Springfield, the rapidly growing masterplanned city, Orion Springfield Central was developed by Mirvac in March 2007 and underwent a major expansion that was completed in March 2016. The latest development introduced an expanded casual dining, fashion and entertainment offer to position the centre as the dominant retail offer in its catchment. The centre is anchored by Woolworths, Coles, ALDI, Target, Big W and Event Cinemas with over 150 specialty stores and 11 pad sites, with significant land holdings for future expansion.

Summary Information

CLASSIFICATION	REGIONAL
OWNERSHIP	100%
GLA	71,724 SQM
CAR SPACES	3,200
ACQUISITION DATE	Aug-02
LAST EXTERNAL VALUATION DATE	31-Dec-21
VALUATION AT 30 JUNE 2022	\$466.9m ¹
VALUER	Directors Valuation
CAPITALISATION RATE	5.25%
DISCOUNT RATE	6.50%
CENTRE MAT	\$489.4m
SPECIALTY OCCUPANCY COSTS	11.1% 2
SPECIALTY SALES	\$10,139/sqm ³

Major Tenants	GLA SQM	Lease Expiry
Big W	7,988	Mar-27
Target	6,021	Nov-30
Events Cinemas	5,801	Jun-31
Coles	5,618	Oct-30
Woolworths	4,471	Mar-27

VACANCY	3.6%
FY23	27.0%
FY24	15.6%
FY25	8.6%
FY26	10.7%
FY27	11.3%
FY28+	23.2%
WALE	3.3 YEARS

^{1.} Includes sundry vacant land.

^{2.} Includes contracted COVID-19 tenant support.

^{3.} In line with SCCA guidelines, adjusted for tenant closures during COVID-19 impacted period.

Retail

MOONEE PONDS CENTRAL

MOONEE PONDS, VIC



Moonee Ponds Central is located seven kilometres north of the Melbourne CBD and conveniently connected to the busy Puckle Street retail strip. Moonee Ponds is currently undergoing strong population growth and densification in the immediate catchment, with the centre well positioned to benefit. The centre was most recently expanded in 2009 and comprises Kmart, Coles and an ALDI Supermarket, as well as over 60 specialty stores. A new outdoor dining offer was launched in 2019 which services the residents of nearly 1,500 apartments.

Summary Information

CLASSIFICATION	SUB REGIONAL
OWNERSHIP	100%
GLA	19,040 SQM
CAR SPACES	887
ACQUISITION DATE	May 03 & Feb 08
LAST EXTERNAL VALUATION DATE	30-Jun-22
VALUATION AT 30 JUNE 2022	\$105.0m
VALUER	Urbis
CAPITALISATION RATE	5.75%
DISCOUNT RATE	6.50%
CENTRE MAT	\$166.6m
SPECIALTY OCCUPANCY COSTS	12.6%
SPECIALTY SALES	\$9,739/sqm ²

Major Tenants	GLA SQM	Lease Expiry
Kmart	4,728	Mar-24
Coles	4,000	May-32
ALDI	1,221	Mar-23

zedoc zxpiry i rome to moome	
VACANCY	0.8%
FY23	26.5%
FY24	23.4%
FY25	11.9%
FY26	4.8%
FY27	11.2%
FY28+	21.4%
WALE	3.3 YEARS

^{1.} Includes contracted COVID-19 tenant support.

 $^{2. \} In \ line \ with \ SCCA \ guidelines, adjusted for tenant \ closures \ during \ COVID-19 \ impacted \ period.$

Retail

COOLEMAN COURT

WESTON, ACT



Cooleman Court is a convenience-based neighbourhood centre located in the Canberra suburb of Weston Creek, approximately 9 kilometres south-west of the Canberra CBD. The centre has two supermarkets, Woolworths and ALDI, and approximately 40 specialty stores. The new residential area of Molonglo Valley is currently being developed a few kilometres from Cooleman Court and is expected to positively impact the centre.

Summary Information

CLASSIFICATION	NEIGHBOURHOOD
OWNERSHIP	100%
GLA	10,402 SQM
CAR SPACES	514
ACQUISITION DATE	Dec-09
LAST EXTERNAL VALUATION DATE	31-Dec-21
VALUATION AT 30 JUNE 2022	\$76.5m
VALUER	Directors Valuation
CAPITALISATION RATE	5.50%
DISCOUNT RATE	6.00%
CENTRE MAT	\$129.3m
SPECIALTY OCCUPANCY COSTS	13.9%
SPECIALTY SALES	\$8,477/sqm

Major Tenants	GLA SQM	Lease Expiry
Woolworths	2,867	Aug-31
ALDI	1,548	Jun-31

VACANCY	5.1%
FY23	24.0%
FY24	13.9%
FY25	10.5%
FY26	3.3%
FY27	0.3%
FY27 FY28+ WALE	42.9%
WALE	4.5 YEARS

^{1.} Includes contracted COVID-19 tenant support

^{2.} In line with SCCA guidelines, adjusted for tenant closures during COVID-19 impacted period.

Build to Rent

Build to Rent currently represents 5% of Mirvac's investment property portfolio, and will see Mirvac developing and managing residential communities in sought-after locations. Mirvac's flagship property, LIV Indigo, Sydney Olympic Park opened in 2020.

MIRVAC GROUP

LIV Anura, Brisbane (artist impression, final design may differ)

FY22 PROPERTY COMPENDIUM



Build to Rent

Geographic Diversification¹



	BUILD TO RENT TOTAL			\$633.9m
	BTR INVESTMENT PROPERTIES UNDER CO	ONSTUCTION TOTAL		\$413.4m
5	LIV Anura	NEWSTEAD, QLD		\$44.5m
4	LIV Munro	MELBOURNE, VIC		\$213.1m
3	LIV Aston	MELBOURNE, VIC		\$85.9m
2	LIV Albert Fields	BRUNSWICK, VIC		\$69.9m
	BTR INVESTMENT PROPERTIES TOTAL			\$220.5m
1	LIV Indigo	SYDNEY OLYMPIC PARK, NSW	100.0%	\$220.5m
	PROPERTY	LOCATION	VALUE ²	30 JUNE 2022 ³
			PORTFOLIO	VALUATION AT
			% OF BTR	

By valuation, excluding IPUC.
 Excludes IPUC. Subject to rounding.
 Valuations represent 100% of property value. Subject to rounding.

Build to Rent

LIV INDIGO

SYDNEY OLYMPIC PARK, NSW



LIV Indigo is located in Sydney Olympic Park, conveniently located in the middle ring of Sydney, approximately 16 kilometres from the Sydney CBD and eight kilometres to the Parramatta CBD. The property is located within walking distance of the future planned Metro station.

The property provides a mix of 315 quality one, two and three-bedroom apartments built and designed exclusively for renters. It boasts unparalleled amenity, including a resident amenities floor which houses co-working and meeting spaces, a gaming and cinema room, a demonstration-style chefs' kitchen and bar with entertaining areas for dining, BBQ space, virtual fitness and open plan function space with connected outdoor terraces, a gym and outdoor landscaped spaces for recreation, bicycle parking and shared transport facilities. The building also features several sustainable initiatives such as Electric Vehicle (EV) charging, double glazing, solar panels, recycled water and bike sharing.

Summary Information

Summary morniation	
OWNERSHIP	70% Mirvac, 30% CEFC
TOTAL APARTMENTS	315
ACQUISITION DATE	Jun-19
LAST EXTERNAL VALUATION DATE	30-Jun-22
VALUATION AT 30 JUNE 2022	\$220.5m
VALUER	JLL
CAPITALISATION RATE	4.00%
DISCOUNT RATE	6.25%

^{1.} Represents 100% of property value.

Build to Rent

LIV ALBERT FIELDS

BRUNSWICK, VIC



LIV Albert Fields is located in the inner north of Melbourne, approximately 6 kilometres north of the Melbourne CBD. The site benefits from its substantial natural amenity being surrounded by 20 hectares of parkland, whilst still having close proximity to Brunswick train station (650m) and the retail and food and beverage offerings on Sydney Road. LIV Albert Fields will be among the first of its kind: a neighbourhood designed and built entirely for renters, that puts people at the centre of the design process.

Mirvac and Milieu in collaboration, on behalf of LIV Mirvac, will develop this urban precinct exclusively purpose built and designed for renters.

Intended to be truly 'green', it will mark a turning point in urban sustainability in Australia, providing residents with the infrastructure to live well now and into the future.

Summary Information

VALUATION AT 30 JUNE 2022	\$69.9m
EXPECTED DEVELOPMENT VALUE ON COMPLETION	TBC
ACQUISITION DATE	Various from September 2020
TOTAL EXPECTED APARTMENTS	498
TARGET COMPLETION	FY25+
OWNERSHIP	100% Mirvac

Note: Image is an artist impression only, final design may differ.

Build to Rent

LIV ASTON

MELBOURNE, VIC



LIV Aston is Mirvac's second Build to Rent project in Melbourne and is located at 7-23 Spencer Street, Docklands, south west of the Hoddle Street Grid. Bound by Flinders Street to the north, Spencer Street to the east, Crowne Plaza to the south and the World Trade Centre to the west, this key central city site is a unique asset of significant scale which provides an opportunity for Mirvac to deliver an exemplar land use and development outcome at the entrance to Melbourne's CBD.

The property will compromise of 474 apartments, 2,700 square metres of flexible office space, 700 square metres retail GLAR and 2,600 square metres of curated resident amenity including a communal lounge and kitchen, outdoor dining and BBQ facilities, multipurpose and media rooms, workers club, pool, spa, saunas, yoga deck, rooftop lounge and private dining, library and pet park and washroom. LIV Aston will also have 80 car parking bays, 516 bike parks and 270 storage cages.

With sustainability front of mind, LIV Aston is targeting 5 star Green Star, 7.5 NatHERS rating for the BTR component and a 5 star NABERS rating for the commercial.

Summary Information

VALUATION AT 30 JUNE 2022	\$85.9m
EXPECTED DEVELOPMENT VALUE ON COMPLETION	TBC
ACQUISITION DATE	Aug-21
TOTAL EXPECTED APARTMENTS	474
TARGET COMPLETION	FY24-FY25
OWNERSHIP	100% Mirvac

Note: Image is an artist impression only, final design may differ.

Build to Rent

LIV MUNRO

MELBOURNE, VIC



LIV Munro is located within the broader Queen Victoria Market (QVM) precinct which is situated in the Melbourne CBD north west corridor and is on the doorstep of West Melbourne, North Melbourne and Carlton. The QVM precinct occupies a pivotal location between the City North Urban Renewal Precinct to the north; the education and health precincts to the north and north east; the central city and the broader 'Hoddle Grid' to the south east. QVM is a major landmark in Melbourne and is the largest open-air market in the Southern Hemisphere.

LIV Munro, designed by Bates Smart comprises of 490 Build to Rent apartments across Levels 5-39, 136 car spaces, a wellness centre (including a gym, pool, spa, steam room, sauna and outdoor deck), co-working facilities, an outdoor cinema and numerous entertaining areas. The building is targeting to achieve an 8.0 Star NatHERS and a minimum 5 Star Green Star as-built rating.

Summary Information

VALUATION AT 30 JUNE 2022	\$213.1m
EXPECTED DEVELOPMENT VALUE ON COMPLETION	~\$355m ¹
ACQUISITION DATE	Apr-21
TOTAL EXPECTED APARTMENTS	490
TARGET COMPLETION	1H23
OWNERSHIP	100% Mirvac

^{1.} Represents forecast value on completion incorporating a stabilisation allowance and subject to various factors outside of Mirvac's control such as planning, market demand and COVID-19 uncertainties

Build to Rent

LIV ANURA

NEWSTEAD, QLD



LIV Anura is Mirvac's first BTR asset in QLD and is being delivered in partnership with the QLD State government through their first BTR Pilot Project process. LIV Anura is located 3 kilometres north of the Brisbane CBD in the inner-city suburb of Newstead, within the Waterfront Masterplan development. It is well-known as an established residential location in Brisbane's inner north with pockets of light commercial, retail, and open space providing a mix of amenity for Newstead residents. The Brisbane River borders the suburb directly to the east and the Gasworks Precinct to the west.

LIV Anura includes plans to deliver 396 high quality rental apartments including approximately 99 Affordable Housing units as part of the QLD BTR Pilot Project. The property will encompass over 3,000 square metres of indoor and outdoor amenity for residents including a dedicated amenity floor with a variety of offerings including gym, pool, spa, and co-working facilities. Sustainability is a key focus, with LIV Anura targeting a 7.5 Star NatHERS and a 5 Star Green Star as-built rating.

Summary Information


VALUATION AT 30 JUNE 2022	\$44.5m
EXPECTED DEVELOPMENT VALUE ON COMPLETION	TBC
ACQUISITION DATE	Mar-21 ¹
TOTAL EXPECTED APARTMENTS	396
TARGET COMPLETION	FY24
OWNERSHIP	100% Mirvac

Note: Image is an artist impression only, final design may differ.


^{1.} Represents date transferred from inventories.

Residential

Mirvac is one of the leading residential brands in the Australian development and construction industry and has a proven track record of delivering innovative and quality products that exceed customers' expectations and lead the market.

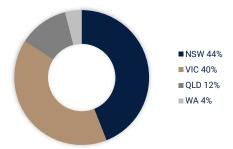


MIRVAC GROUP Yarra's Edge, Melbourne FY22 PROPERTY COMPENDIUM

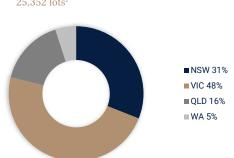


Overview

Expected Revenue \$17.2 billion¹

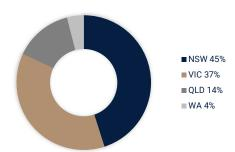


Pipeline Lots 25,352 lots²

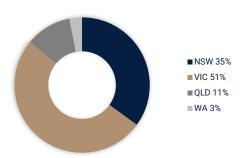


Residential Expected Revenue

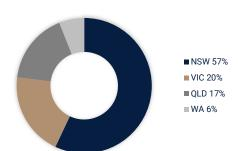
Mirvac Share Expected Revenue \$14.5 billion³



Masterplanned Communities \$7.7 billion³



Apartments \$6.8 billion³



^{1.} Represents 100% expected future revenue subject to various factors outside of Mirvac's control such as planning, market demand and broader market conditions. Includes GST. Subject to rounding.

^{2.} Subject to change depending on planning approvals, development and construction decisions as well as market demand and conditions, including COVID-19 uncertainties.

^{3.} Represents Mirvac's share of expected future revenue subject to various factors outside of Mirvac's control such as planning, market demand and broader market conditions. Includes GST. Subject to rounding.

NEW SOUTH WALES

Mirvac Share Expected Revenue¹ \$6.5 billion



■ Masterplanned Communities 41% ■ Apartments 59% Pipeline Lots² 7,777 lots



■ Masterplanned Communities 7 ■ Apartments 30

In Progress

In Progress			PROJECT											
	ACQUISITION/ AGREEMENT		VALUE	TOTAL				SETTLE	MENT DATE ³	CURRENT F	PRICE RANGE	CONSTRUCTION		
PROPERTY	DATE	LOCATION	(INCL. GST) ²	LOTS ²	RELEASED	EXCHANGED	SETTLED	FROM	T0	FROM	то	PROGRESS ⁴	DESCRIPTION	OWNERSHIP STRUCTURE
The Avenue	Various (from 2012)	Schofields	\$278.6m	492	482	482	482	FY14	FY26	\$295,000	\$819,900		MPC - Land & housing	100% Mirvac
Completed Stages			\$174.9m	232	232	232	232	FY15	FY20	\$312,900	\$819,900	100%		
Balance of project			\$103.7m	260	250	250	250	FY14	FY26	\$295,000	\$732,500	91%		
55 Coonara Avenue	May 20	West Pennant Hills	TBC	600	0	0	0	FY25	FY26	TBC	TBC	0%	Apartments and housing	100% Mirvac
Cobbitty	Dec 21	Cobbitty	\$648.4m	953	0	0	0	FY24	FY27	TBC	TBC	0%	MPC - Land & housing	100% Mirvac
Georges Cove	Dec 14	Moorebank	\$185.6m	179	163	163	0	FY23	FY24	\$783,000	\$1,309,000	31%	MPC - Medium density housing	PDA with Benedict Industries
Googong	Dec 11	Coorne	\$1,953.7m	5,085	2,976	2,974	2,554	FY14	FY33	\$180,000	\$525,000		MPC - Land & housing	JV with PEET Limited
Completed Stages	Dec 11	Googong	\$1,953.7III \$479.5m	1,942	1,942	1,942	1,942	FY14 FY14	FY22	\$180,000	\$470,000	100%	MPC - Land & nousing	JV WIGH PEET LIMITED
Released Stages			\$479.5III \$427.4m	1,942	1,942	1,032	612	FY14 FY19	FY32	\$310,000	\$525,000	75%		
Future Stages			\$1,046.8m	2,082	1,034	0	012	FY24	FY33	7BC	\$323,000 TBC	0%		
ruture Stages			\$1,040.6111	2,002	U	Ü	U	F124	F133	IBC	IBC	0%		
Green Square	Mar 12	Zetland	\$2,067.0m	1,611⁵	788	653	476	FY17	FY30	\$498,000	\$3,995,000		Apartments with mixed use	PDA with Landcom / 100% Mirvac
Completed Stages ⁹			\$508.6m	477	477	476	476	FY17	FY20	\$498,000	\$2,080,000	100%		
Portman on the Park			\$160.7m	117	116	82	0	FY24	FY24	\$770,000	\$2,558,000	26%		
Portman House			\$56.5m	44	44	26	0	FY24	FY24	\$740,000	\$3,000,000	26%		
The Frederick			\$209.9m	151	151	69	0	FY24	FY24	\$725,000	\$3,995,000	26%		
Future Stages			\$1,131.3m	822	0	0	0	FY24	FY30	TBC	TBC	0%		
NINE by Mirvac	Feb 20	Willoughby	\$787.5m	421	208	108	0	FY23	FY24	\$799,0006	\$4,975,000°	22%	Apartments with mixed use	100% Mirvac
Pavilions	Nov 14	Sydney Olympic Park	\$352.4m	359 ⁷	359	300	294	FY20	FY24	\$575,000	\$1,980,000	100%	Apartments	PDA with Sydney Olympic Park Authority
Riverlands Milperra	Oct 19	Milperra	TBC	TBC	0	0	0	FY24	FY27	TBC	TBC	0%	MPC - Medium density housing	100% Mirvac
			****	F440					F1/041					
St Leonards Square	Jun 15	St Leonards	\$813.7m	561°	560	560	560	FY20	FY218	\$635,000	\$5,585,000	1000	Apartments with mixed use	100% Mirvac¹º
Γhe William			\$355.9m	241	240	240	240	FY20	FY21°	\$635,000	\$2,725,000	100%		
The Jackson			\$457.8m	320	320	320	320	FY20	FY21	\$640,000	\$5,585,000	100%		
The Langlee	Dec 20	Waverley	\$164.0m	55	55	13	0	FY23	FY23	\$1,625,000	\$5,195,000	30%	Apartments	PDA with Eastern Suburbs Leagues Club Ltd
The Village	Jan 17	Menangle	\$216.7m	378	211	160	94	FY22	FY25	\$444.900	\$739,000	22%	MPC - Land & housing	PDA with SouWest Developments Pty Ltd

Proposed

	ACQUISITION/ AGREEMENT		PROJECT VALUE		SETTLE	MENT DATE ³	F³		
PROPERTY	DATE	LOCATION	(INCL. GST)	TOTAL LOTS ²	FROM	то	0	DESCRIPTION	OWNERSHIP STRUCTURE
Marsden Park North	Nov 14	Marsden Park	\$318.2m	547	FY25	FY28	28	MPC - Land & housing	PDA with MAC 1 MP Pty Ltd
Ailperra, Western Sydney University Campus	Aug 19	Milperra	\$422.2m	425	FY25	FY28	28	MPC - Medium density housing	PDA with Western Sydney University
05 George Street	May 20	Sydney	TBC	260	TBC	TBC	BC .	Apartments with mixed use	PDA with Coombes Property Group

. Represents Mirvac's share of expected future revenue subject to various factors outside of Mirvac's control such as planning outcomes, market demand and broader market conditions. Includes GST. Subject to rounding.

10. Ownership was JV with Ping An through Aug-21, all residential lots settled prior to structure change

e range relates to released lots and is not indicative of future releases. Includes GST. 9. Includes 1 retail lot, expected to s

ndicative only and subject to change. Project value and final for number will depend on planning outcomes, development and construction decisions as well as market demand and conditions, including COVID-19 uncertainties.

settlement dates may vary as circumstances change, such as planning outcomes, development and construction decisions as well as market demand and conditions, including COVID-19 uncertainties. Settlements relate to reside

Includes retail lots.

8. Includes 34 retail/commercial stra

New South Wales

THE AVENUE, ALEX AVENUE SCHOFIELDS, NSW



A land and housing project, The Avenue at Schofields is in the north-west growth corridor of Sydney approximately 45 kilometres from the Sydney CBD. This masterplanned community is nearing completion having delivered 482 residential lots to date, with the final 10 lots pending works by Council. The community includes a 1.2 hectare public park delivered by Mirvac.

ACQUISITION/AGREEMENT DATE	Various (from 2012)
LOCATION	Schofields
PROJECT VALUE (INCL. GST) ¹	\$278.6m
TOTAL LOTS ¹	492
RESIDENTIAL LOTS SETTLEMENT PERIOD	FY14-FY26
OWNERSHIP STRUCTURE	100% Mirvac

^{1.} Indicative only and subject to change. Project value and final lot number will depend on planning outcomes, development and construction decisions as well as market demand and conditions, including COVID-19 uncertainties.

New South Wales

55 COONARA AVENUE

WEST PENNANT HILLS, NSW



55 Coonara Avenue, West Pennant Hills is a 25.87 hectare site located within 800 metres of the Cherrybrook Metro Station, three kilometres from the Northconnex interchange and 21 kilometres from the CBD. Following rezoning in June 2020, detailed Development Applications are currently under assessment to progress a new family friendly residential community comprising houses, apartments, and community facilities that will replace the existing redundant business park. As part of the rezoning, approximately 10 hectares of remnant forest is proposed to be dedicated to the State Government as public open space, an extension of the adjoining Cumberland State Forest.

Summary Information - In Progress

ACQUISITION/AGREEMENT DATE	May-20
LOCATION	West Pennant Hills
PROJECT VALUE (INCL. GST) ¹	TBC
TOTAL LOTS ¹	600
RESIDENTIAL LOTS SETTLEMENT PERIOD	FY25-FY26
OWNERSHIP STRUCTURE	100% Mirvac

^{1.} Indicative only and subject to change. Project value and final lot number will depend on planning outcomes, development and construction decisions as well as market demand and conditions, including COVID-19 uncertainties.

New South Wales

COBBITTY, COBBITTY ROAD COBBITTY, NSW



Cobbitty is a recently acquired 80 hectare parcel of zoned land in the south-west of Sydney in the Camden Local Government Area. The site which adjoins the existing suburbs of Oran Park and Harrington Grove has the potential to deliver approximately 950 lots, as well as a playing field, a future town centre and high-quality community facilities.

Summary Information - In Progress

ACQUISITION/AGREEMENT DATE	Dec-21
LOCATION	Cobbitty
PROJECT VALUE (INCL. GST) ¹	\$648.4m
TOTAL LOTS ¹	953
RESIDENTIAL LOTS SETTLEMENT PERIOD	FY24-FY27
OWNERSHIP STRUCTURE	100% Mirvac

^{1.} Indicative only and subject to change. Project value and final lot number will depend on planning outcomes, development and construction decisions as well as market demand and conditions, including COVID-19 uncertainties.

New South Wales

GEORGES COVE, NEWBRIDGE ROAD MOOREBANK, NSW



Georges Cove is located in Moorebank, approximately 27 kilometres south-west of Sydney CBD, on the banks of the Georges River and in close proximity to Mirvac's award winning masterplanned community site, Brighton Lakes. The 179 lot estate includes a mix of Mirvac designed and built detached, semi-detached and terrace homes as well as a community facility comprising landscaped green space, a swimming pool, and covered BBQ area. The site will benefit from existing local schools, cafes and restaurants and is only minutes' drive to the M5 and major arterial roads that link to the Liverpool CBD. Bus services are within walking distance and Holsworthy train station is only three kilometres away.

Summary Information - In Progress

ACQUISITION/AGREEMENT DATE	Dec-14
LOCATION	Moorebank
PROJECT VALUE (INCL. GST) ¹	\$185.6m
TOTAL LOTS ¹	179
RESIDENTIAL LOTS SETTLEMENT PERIOD	FY23-FY24
OWNERSHIP STRUCTURE	PDA with Benedict Industries

^{1.} Indicative only and subject to change. Project value and final lot number will depend on planning outcomes, development and construction decisions as well as market demand and conditions, including COVID-19 uncertainties.

New South Wales

GOOGONG, GOOGONG DAM ROAD

GOOGONG, NSW



Googong is a township located on former grazing land on the NSW/ACT border, just 16 kilometres south-east of Parliament House and eight kilometres south of Queanbeyan. The project is being developed over 20 to 23 years on a 780-hectare site and will eventually be home to approximately 18,000 people. As a self-contained township, Googong will ultimately provide housing, community and recreational facilities, shops, schools and employment opportunities. Over 20 percent of the site will be dedicated to Council as open space for parklands and playing fields. In 2021, Googong received Green Star re-accreditation as a 5-star community, equating to Australian Excellence approved by Green Building Council. The project has won numerous awards including 2019 UDIA NSW Award for Excellence – Masterplanned Communities and NSW Regional Development, 2020 PCA ACT Development of the Year award and 2020 UDIA NSW Marketing Award.


ACQUISITION/AGREEMENT DATE	Dec-11
LOCATION	Googong
PROJECT VALUE (INCL. GST) ¹	\$1,953.7m
TOTAL LOTS ¹	5,085
RESIDENTIAL LOTS SETTLEMENT PERIOD	FY14-FY33
OWNERSHIP STRUCTURE	JV with PEET Limited

^{1.} Indicative only and subject to change. Project value and final lot number will depend on planning outcomes, development and construction decisions as well as market demand and conditions, including COVID-19 uncertainties.

New South Wales

GREEN SQUARE, BOTANY ROAD

ZETLAND, NSW



Green Square is a mixed use development located just over four kilometres south of Sydney's CBD and approximately four kilometres from Sydney airport, and is conveniently located near the Green Square train station. The Green Square precinct is one of the largest urban renewal projects in Australia and when complete, this development will aim to deliver over 1,600 apartments, along with office and retail space and a substantial public domain within the Green Square Town Centre. In 2020, Mirvac acquired Landcom's ownership of the future stages of Green Square Town Centre, including future apartments, commercial and retail space.

Summary Information - In Progress

ACQUISITION/AGREEMENT DATE	Mar-12
LOCATION	Zetland
PROJECT VALUE (INCL. GST) ¹	\$2,067.0m
TOTAL LOTS ¹	1,6112
RESIDENTIAL LOTS SETTLEMENT PERIOD	FY17-FY30
OWNERSHIP STRUCTURE	PDA with Landcom / 100% Mirvac

^{1.} Indicative only and subject to change. Project value and final lot number will depend on planning outcomes, development and construction decisions as well as market demand and conditions, including COVID-19 uncertainties.

^{2.} Includes retail lots.

New South Wales

NINE BY MIRVAC, ARTARMON ROAD

WILLOUGHBY, NSW



Located approximately six kilometres north of the Sydney CBD at the former Channel Nine Studios and headquarters, the ~3 hectare site will accommodate 421 luxury residential apartments and small-scale non-residential uses across a collection of ten boutique buildings. The buildings will integrate with the surrounding landscape and local character of Willoughby. The future development will provide significant public open space showcasing the unique natural qualities of Sydney's Lower North Shore landscape for relaxation, socialisation and coming together as a community. The development also includes the removal of the 233 metre high transmission tower which was previously located on the site and has now been dismantled, significantly improving the skyline in the local area.

Summary Information - In Progress

ACQUISITION/AGREEMENT DATE	Feb-20
LOCATION	Willoughby
PROJECT VALUE (INCL. GST) ¹	\$787.5m
TOTAL LOTS ¹	421
RESIDENTIAL LOTS SETTLEMENT PERIOD	FY23-FY24
OWNERSHIP STRUCTURE	100% Mirvac

^{1.} Indicative only and subject to change. Project value and final lot number will depend on planning outcomes, development and construction decisions as well as market demand and conditions, including COVID-19 uncertainties.

New South Wales

PAVILIONS, FIGTREE DRIVE SYDNEY OLYMPIC PARK, NSW



Located within the Sydney Olympic Park precinct, the site is 16 kilometres west of the Sydney CBD and nine kilometres from the Parramatta CBD. The precinct includes two build to sell apartment buildings, and two build to rent buildings. The project has a strong focus on amenity and private open space for its residents and tenants, with a private 4,500 square metre landscape podium situated over four levels of basement car parking, gym, community room, herb garden, pavilions and BBQ facilities for exclusive use of its residents. In addition, 1,500 square metres of retail space has been handed back to the Sydney Olympic Park Authority and is currently leased and operating. The strong partnership between Mirvac and Sydney Olympic Park Authority is integral in connecting precinct residents with the wider community and celebrates a future devoted to the success of the region.

ACQUISITION/AGREEMENT DATE	Nov-14
LOCATION	Sydney Olympic Park
PROJECT VALUE (INCL. GST) ¹	\$352.4m
TOTAL LOTS ¹	359 ²
RESIDENTIAL LOTS SETTLEMENT PERIOD	FY20-FY24
OWNERSHIP STRUCTURE	PDA with Sydney Olympic Park Authority

^{1.} Indicative only and subject to change. Project value and final lot number will depend on planning outcomes, development and construction decisions as well as market demand and conditions, including COVID-19 uncertainties.

^{2.} Excludes affordable housing lots to be delivered to Sydney Olympic Park Authority and Build to Rent lots.

New South Wales

RIVERLANDS MILPERRA, PRESCOT PARADE MILPERRA, NSW



The Riverlands Golf Course is a residential masterplanned community infill site, located approximately 30 kilometres south-west of the Sydney CBD with direct access to the Georges River foreshore. Subject to planning, it is proposed that the site will include medium density dwellings to be constructed by Mirvac along with a community facility and recreational opportunities.

Summary Information - In Progress

ACQUISITION/AGREEMENT DATE	Oct-19
LOCATION	Milperra
PROJECT VALUE (INCL. GST) ¹	TBC
TOTAL LOTS ¹	TBC
RESIDENTIAL LOTS SETTLEMENT PERIOD	FY24-FY27
OWNERSHIP STRUCTURE	100% Mirvac

Note: Concept image only (artist impression), final design may differ from above image.

^{1.} Indicative only and subject to change. Project value and final lot number will depend on planning outcomes, development and construction decisions as well as market demand and conditions, including COVID-19 uncertainties.

New South Wales

ST LEONARDS SQUARE, PACIFIC HIGHWAY

ST LEONARDS SQUARE, NSW



Located in the heart of Sydney's Lower North Shore, only 4.5 kilometres from the Sydney CBD, St Leonards Square is just a few hundred metres from St Leonards Train Station and diagonally opposite the future Crows Nest Metro Station. Completed in 2019, the project delivered luxury residential apartments across two striking towers with iconic views of the Sydney CBD and Sydney Harbour and exclusive residential amenities across two levels. The project has also delivered 32 commercial strata office suites, a Virgin Active gym and a vibrant ground floor retail precinct for residents and the wider community. The project was awarded Urban Taskforce Australia's 2020 award for High Density Residential Development.

Jun-15	ACQUISITION/AGREEMENT DATE
St Leonards	LOCATION
\$813.7m	PROJECT VALUE (INCL. GST)⁴
561 ¹	TOTAL LOTS
FY20-FY21 ²	RESIDENTIAL LOTS SETTLEMENT PERIOD
100% Mirvac ³	OWNERSHIP STRUCTURE

- 1. Includes 34 retail/commercial strata lots.
- 2. Retail lots expected to settle in the future.
- 3. Ownership was JV with Ping An through Aug-21, all residential lots settled prior to structure change.
- 4. Indicative only and subject to change. Project value and final lot number will depend on planning outcomes, development and construction decisions as well as market demand and conditions, including COVID-19 uncertainties.

New South Wales

THE LANGLEE, BIRRELL STREET WAVERLEY, NSW



Located in Waverley, the site is approximately one hectare in area and in the premium coastal eastern suburbs of Sydney, approximately six kilometres from the CBD. The project is being delivered with the landowner, Eastern Suburbs Leagues Club (ESLC). The site is nestled amongst an array of local infrastructure and amenity including Waverley Oval, Waverley College, Tamarama Beach and Westfield Bondi Junction. With construction works underway the project will deliver a boutique project of 55 apartments for those aged over 55, integrated with a new Waverley Bowling Club and bowling greens to be retained by the ESLC.

Summary Information - In Progress

ACQUISITION/AGREEMENT DATE	Dec-20
LOCATION	Waverley
PROJECT VALUE (INCL. GST)1	\$164.0m
TOTAL LOTS ¹	55
RESIDENTIAL LOTS SETTLEMENT PERIOD	FY23
OWNERSHIP STRUCTURE	PDA with Eastern Suburbs Leagues Club Ltd

^{1.} Indicative only and subject to change. Project value and final lot number will depend on planning outcomes, development and construction decisions as well as market demand and conditions, including COVID-19 uncertainties.

New South Wales

THE VILLAGE, STATION STREET MENANGLE, NSW



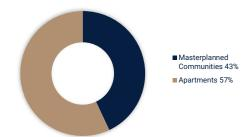
The Village, Menangle is a residential masterplanned community located in Sydney's south-west within the Wollondilly Shire LGA. The 40 hectare site is adjacent to the historical Menangle train station and Menangle village. Two parks are proposed within the masterplanned community.

ACQUISITION/AGREEMENT DATE	Jan-17
LOCATION	Menangle
PROJECT VALUE (INCL. GST) ¹	\$216.7m
TOTAL LOTS ¹	378
RESIDENTIAL LOTS SETTLEMENT PERIOD	FY22-FY25
OWNERSHIP STRUCTURE	PDA with SouWest Developments Pty Ltd

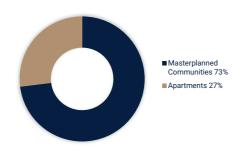
^{1.} Indicative only and subject to change. Project value and final lot number will depend on planning outcomes, development and construction decisions as well as market demand and conditions, including COVID-19 uncertainties.

QUEENSLAND

Mirvac Share Expected Revenue¹ \$2.0 billion



Pipeline Lots² 4,136 lots



In Progress

	ACQUISITION/ AGREEMENT		PROJECT VALUE	TOTAL				SETTLEN	MENT DATE ³	CURRENT F	PRICE RANGE	CONSTRUCTION		
PROPERTY		LOCATION	(INCL. GST) ²	LOTS ²	RELEASED	EXCHANGED	SETTLED	FROM	то	FROM	то	PROGRESS ⁴	DESCRIPTION	OWNERSHIP STRUCTURE
Ascot Green	Sep 15	Ascot	\$882.3m	949	286	213	173	FY18	FY31	\$460,000	\$3,200,000		Apartments	PDA with Brisbane Racing Clu
Ascot House	оер 13	ASCOL	\$86.3m	90	90	90	90	FY18	FY21	\$460,000	\$3,200,000	100%	Apartments	1 DA With Brisbane Racing Cit
Tulloch House			\$78.3m	83	83	83	83	FY22	FY22	\$460,000	\$2,120,000	100%		
Charlton House			\$130.0m	113	113	40	0	FY24	FY25	\$499,000	\$3,195,000	0%		
Future Stages			\$587.7m	663	0	0	0	FY25	FY31	TBC	TBC	0%		
Ashford Residences	Mar 17	Everton Park	\$87.6m	124	118	118	63	FY21	FY23	\$489,000	\$845,000		MPC - Land & medium density housing	100% Mirvac
Completed Stages			\$40.3m	63	63	63	63	FY21	FY22	\$489,000	\$778,000	100%		
Released Stages			\$47.3m	61	55	55	0	FY23	FY23	\$650,000	\$845,000	34%		
Everleigh	Feb 16	Greenbank	\$931.5m	3,456	642	594	539	FY19	FY35	\$145,000	\$312,000		MPC - Land	100% Mirvac
Released Stages			\$226.4m	926	642	594	539	FY19	FY26	\$145,000	\$312,000	72%		
Future Stages			\$705.1m	2,530	0	0	0	FY24	FY35	TBC	TBC	0%		
Gainsborough Greens	Oct 06	Pimpama	\$522.0m	2,017	2,014	1,994	1,994	FY11	FY23	\$143,000	\$655,000		MPC - Land & medium density housing	100% Mirvac
Completed Stages			\$425.4m	1,641	1,641	1,641	1,641	FY11	FY22	\$143,000	\$655,000	100%		
Released Stages			\$96.6m	376	373	353	353	FY21	FY23	\$210,000	\$515,000	95%		
Waterfront Sky	Apr 08 ⁵	Newstead	\$540.2m	359	135	135	0	FY24	FY28	\$384,000	\$6,038,000		Apartments with mixed use	100% Mirvac
Quay			\$196.9m	135	135	135	0	FY24	FY24	\$384,000	\$6,038,000	12%		
Isle			\$206.6m	133	0	0	0	FY26	FY26	\$535,000	\$5,660,000	0%		
Future Stages			\$136.7m	91	0	0	0	FY28	FY28	TBC	TBC	0%		

^{2.} Indicative only and subject to change. Project value and final lot number will depend on planning outcomes, development and construction decisions as well as market demand and conditions, including COVID-19 uncertainties.

^{3.} Settlement dates may vary as circumstances change, such as planning outcomes, development and construction decisions as well as market demand and conditions, including COVID-19 uncertainties. Settlements relate to residential lots only.

4. Construction progress as a percentage of cost, which includes land subdivision but not land acquisition.

Queensland

ASCOT GREEN, LANCASTER ROAD ASCOT, QLD



Ascot Green is a joint residential development project with Brisbane Racing Club located in the blue-chip suburb of Ascot in Brisbane. On completion, the project is intended to deliver over 900 apartments situated along the iconic Eagle Farm Racecourse. The project's first building, Ascot House, was completed in June 2018 and Tulloch House, the second building, was completed in October 2021 and fully settled in April 2022. Charlton House, the third building in the masterplan, was launched to the market in March 2022, and comprises 113 apartments over 13 levels, a resort style pool and a rooftop terrace featuring an indoor dining room with panoramic views over the Eagle Farm racecourse and across to the Brisbane CBD.

Summary Information - In Progress

ACQUISITION/AGREEMENT DATE	Sep-15
LOCATION	Ascot
PROJECT VALUE (INCL. GST) ¹	\$882.3m
TOTAL LOTS ¹	949
RESIDENTIAL LOTS SETTLEMENT PERIOD	FY18-FY31
OWNERSHIP STRUCTURE	PDA with Brisbane Racing Club

^{1.} Indicative only and subject to change. Project value and final lot number will depend on planning outcomes, development and construction decisions as well as market demand and conditions, including COVID-19 uncertainties.

Queensland

ASHFORD RESIDENCES, ASHMORE STREET EVERTON PARK, QLD



Located in Everton Park, seven kilometres north of the Brisbane CBD, this residential development comprises 80 town homes, 43 land lots and one heritage home. The development also consists of residents' club facilities and establishment of an ecological wetland area.

Summary Information - In Progress

ACQUISITION/AGREEMENT DATE	Mar-17
LOCATION	Everton Park
PROJECT VALUE (INCL. GST) ¹	\$87.6m
TOTAL LOTS ¹	124
RESIDENTIAL LOTS SETTLEMENT PERIOD	FY21-FY23
OWNERSHIP STRUCTURE	100% Mirvac

^{1.} Indicative only and subject to change. Project value and final lot number will depend on planning outcomes, development and construction decisions as well as market demand and conditions, including COVID-19 uncertainties.

Queensland

EVERLEIGH, TEVIOT ROAD GREENBANK, QLD



Everleigh is a multi-award winning, 481-hectare masterplanned community located 30 kilometres south of the Brisbane CBD. It is anticipated to yield over 3,450 residential land lots, in addition to regional sports and recreation parks, a neighbourhood retail centre and the new Everleigh State Primary School, which opened to students in February 2022. Everleigh won the Master Planning Award at the 2021 Logan Urban Design Awards and has enjoyed a suite of awards and industry recognition in prior years.

ACQUISITION/AGREEMENT DATE	Feb-16
LOCATION	Greenbank
PROJECT VALUE (INCL. GST) ¹	\$931.5m
TOTAL LOTS ¹	3,456
RESIDENTIAL LOTS SETTLEMENT PERIOD	FY19-FY35
OWNERSHIP STRUCTURE	100% Mirvac

^{1.} Indicative only and subject to change. Project value and final lot number will depend on planning outcomes, development and construction decisions as well as market demand and conditions, including COVID-19 uncertainties.

Queensland

GAINSBOROUGH GREENS, SWAN ROAD

PIMPAMA, QLD



Gainsborough Greens is a large-scale masterplanned community located at Pimpama in the northern Gold Coast area, 50 kilometres south of the Brisbane CBD. The project consists of approximately 2,000 lots, along with recreational and retail facilities, with over 65% of the site being open space, 177 hectares of which is a dedicated conservation nature reserve for native flora and fauna. The project was awarded Project of the Year and the Environmental Excellence Award at the 2021 Queensland UDIA awards. In 2020, the project won the UDIA awards for Parks and Recreation and Community Engagement along with the 2020 Queensland Landscape Architecture Awards – Queensland's best park – Parks and Open Space Category.

ACQUISITION/AGREEMENT DATE	Oct-06
LOCATION	Pimpama
PROJECT VALUE (INCL. GST) ¹	\$522.0m
TOTAL LOTS ¹	2,017
RESIDENTIAL LOTS SETTLEMENT PERIOD	FY11-FY23
OWNERSHIP STRUCTURE	100% Mirvac

^{1.} Indicative only and subject to change. Project value and final lot number will depend on planning outcomes, development and construction decisions as well as market demand and conditions, including COVID-19 uncertainties.

Queensland

WATERFRONT SKY, SKYRING TERRACE NEWSTEAD, QLD



Mirvac's 'Waterfront Sky' precinct is located in Newstead alongside the Brisbane River, and only two kilometres from the Brisbane CBD. The three proposed landmark architectural buildings in the precinct are designed for owner-occupiers and will offer premium residential amenity including rooftop infinity pools, resident wellness centres, dining rooms and gyms. Quay, the first apartment tower of 135 premium residential apartments, is under construction. The precinct's second tower, Isle, is expected to be launched to the market in early FY23 and is proposed to offer 133 premium residential apartments over 25 levels.

Summary Information - In Progress

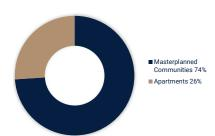
Apr-08	ACQUISITION/AGREEMENT DATE
Newstea	LOCATION
\$540.2n	PROJECT VALUE (INCL. GST) ²
35	TOTAL LOTS ²
FY24-FY2	RESIDENTIAL LOTS SETTLEMENT PERIOD
100% Mirva	OWNERSHIP STRUCTURE

^{1.} Agreement date relates to Waterfront Newstead precinct.

^{2.} Indicative only and subject to change. Project value and final lot number will depend on planning outcomes, development and construction decisions as well as market demand and conditions, including COVID-19 uncertainties.

VICTORIA

Mirvac Share Expected Revenue¹ \$5.2 billion



Pipeline Lots² 12,057 lots



■ Masterplanned Communities 90 ■ Apartments 10%

In Progress

	ACQUISITION/ AGREEMENT	PROJECT VALUE	TOTAL				SETTLEN	MENT DATE ³	CURRENT	Γ PRICE RANGE	CONSTRUCTION	
PROPERTY	DATE LOCATION	(INCL. GST)	LOTS ²	RELEASED E	XCHANGED	SETTLED	FROM	то	FROM	ТО	PROGRESS ⁴ DESCRIPTION	OWNERSHIP STRUCTURE
31 Queens Road	May 22 Melbourne	TBC	110	0	0	0	FY26	FY26	TBC	TBC	0% Apartments	100% Mirvac
699 Park Street	Jun 21 Brunswick	TBC	168	0	0	0	FY25	FY25	TBC	TBC	0% Apartments	100% Mirvac
Olivine	Jun 12 Donnybrook	\$1.865.1m	4.627	1.161	1.139	881	FY18	FY38	\$127,000	\$589,000	MPC - Land & medium density housing	Combination of balance sheet and DMA with Boral
Completed Stages		\$178.8m	544	544	544	544	FY18	FY22	\$127,000	\$449,000	100%	
Released Stages		\$278.5m	799	617	595	337	FY19	FY28	\$170,000	\$589,000	40%	
Future Stages		\$1,407.8m	3,284	0	0	0	FY24	FY38	TBC	TBC	5%	
Smiths Lane	Nov 11 Clyde North	\$1,569.2m	3,187	1,250	1,198	762	FY19	FY29	\$173,000	\$653,000	MPC - Land & medium density housing	Combination of 100% Mirvac and 50/50 Joint Operation with Supalai
Completed Stages		\$83.1m	319	319	319	319	FY19	FY22	\$173,000	\$459,000	100%	
Released Stages		\$445.5m	1,050	931	879	443	FY21	FY25	\$213,000	\$653,000	60%	
Future Stages		\$1,040.6m	1,818	0	0	0	FY23	FY29	TBC	TBC	2%	
The Eastbourne	Dec 12 East Melbourne	\$460.3m	258	258	258	257	FY19	FY23	\$500,000	\$14.000.000	100% Apartments	PDA with Freemasons
The Eastbourne	Dec 12 East Melbourne	\$460.3m	258	258	258	25/	FYI9	FYZ3	\$500,000	\$14,000,000	100% Apartments	PDA With Freemasons
The Fabric	Jul 20 Altona North	\$457.3m	586	137	128	15	FY22	FY30	\$660,000	\$1,280,000	MPC - Mix of housing and apartments	100% Mirvac
Released Stages		\$156.1m	167	137	128	15	FY22	FY24	\$660,000	\$1,280,000	30%	
Future Stages (MPC)		\$81.2m	80	0	0	0	FY24	FY25	\$845,000	\$1,175,000	0%	
Future Stages (apartments)		\$220.0m	339	0	0	0	FY25	FY30	TBC	TBC	0%	
Tullamore	Jul 15 Doncaster	\$886.0m	913	905	879	784	FY16	FY24	\$380,000	\$2,750,000	MPC - Land, medium density housing and apartme	nts 100% Mirvac
Completed Stages		\$360.7m	352	352	352	352	FY16	FY22	\$540,000	\$1,950,000	100%	
Released Stages		\$270.2m	233	225	222	196	FY17	FY23 ^s	\$980,000	\$2,595,000	90%	
Apartments Building A (Phoenix)		\$92.9m	134	134	134	134	FY19	FY21	\$380,000	\$1,519,000	100%	
Apartments Building B (Folia)		\$79.7m	102	102	102	102	FY21	FY22	\$395,000	\$1,835,000	100%	
Apartments Building C (Forme)		\$82.5m	92	92	69	0	FY23	FY24	\$415,000	\$2,750,000	40%	
Wontime Cauth	hand O Wanting Could	04.057.4	4 747	0		0	FVOC	EVOE	TDO	TDO	0% MPC - Land & medium density housing	PDA with Boral
Wantirna South	Jun 19 Wantirna South	\$1,357.4m	1,717	U	U	U	FY26	FY35	TBC	TBC	0% MPC - Land & medium density nousing	PDA WITH BOTAL
Waverley Park	Dec 01 Mulgrave	\$785.4m	1,319	1,317	1,317	1,317	FY04	FY23	\$225,000	\$1,525,000	MPC - Housing	100% Mirvac
Completed Stages		\$750.4m	1,283	1,283	1,283	1,283	FY04	FY22	\$225,000	\$1,525,000	100%	
Released Stages		\$35.0m	36	34	34	34	FY18	FY23	\$520,000	\$1,200,000	99%	
Woodlea	Nov 06 Rockbank	\$1,975.3m	6,567	4,607	4,558	3,909	FY16	FY33	\$135,500	\$1,088,888	MPC - Land & medium density housing	50% Mirvac 50% Jayaland Corporation
Completed Stages		\$864.5m	3,186	3,186	3,186	3,186	FY16	FY22	\$135,500	\$1,088,888	100%	,
Released Stages		\$489.4m	1,558	1,421	1,372	723	FY20	FY26	\$203,000	\$645,000	60%	
Future Stages		\$621.4m	1,823	0	0	0	FY24	FY33	TBC	TBC	0%	
Yarra's Edge	Docklands	\$1,567.9m	1,526	1,128	1,014	996	FY05	FY28	\$120,000	\$6,000,000	Apartments and townhouses, with mixed use	100% Mirvac
Completed Stages	Apr 11	\$714.4m	664	664	664	664	FY13	FY20	\$500,000	\$6,000,000	100%	
Marina Berths	Mar 04	\$18.1m	149	149	116	116	FY05	FY27	\$120,000	\$285,000	100%	
Voyager - Tower 11	Oct 16	\$303.5m	315	315	234	216	FY22	FY25	\$475,000	\$2,000,000	100%	
Future Stages	-	\$531.9m	398	0	0	0	FY26	FY28	TBC	TBC	0%	

^{1.} Represents Mirvac's share of expected future revenue subject to various factors outside of Mirvac's control such as planning outcomes, market demand and broader market conditions. Includes GST. Subject to rounding.

^{2.} Indicative only and subject to change. Project value and final lot number will depend on planning outcomes, development and construction decisions as well as market demand and conditions, including COVID-19 uncertainties.

^{4.} Construction progress as a percentage of cost, which includes land subdivision but not land acquisition

i. Retail lots expected to settle in the fut

Victoria

31 QUEENS ROAD

MELBOURNE, VIC



Recently purchased, 31 Queens Road is a permit approved site with park frontage and CBD/park views situated in Melbourne's City Fringe. The approved scheme allows for 110 apartments and provides several residents benefits including, residents pool, gym and co-working lounge. It is anticipated to be launched to market in FY23.

Summary Information - In Progress

ACQUISITION/AGREEMENT DATE	May-22
LOCATION	Melbourne
PROJECT VALUE (INCL. GST) ¹	TBC
TOTAL LOTS ¹	110
RESIDENTIAL LOTS SETTLEMENT PERIOD	FY26
OWNERSHIP STRUCTURE	100% Mirvac

^{1.} Indicative only and subject to change. Project value and final lot number will depend on planning outcomes, development and construction decisions as well as market demand and conditions, including COVID-19 uncertainties.

Victoria

699 PARK STREET BRUNSWICK, VIC



699 Park Street is a project located in the inner northern suburb of Brunswick, situated four kilometres north of Melbourne's CBD and with direct frontage to Princes Park. The proposed development features 168 luxury apartments across 2 buildings with a central landscaped courtyard. The project includes a ground floor café, commercial space and heritage building that will be refurbished for future use. The project is currently going through a planning approval process with market launch expected to follow in FY23.

ACQUISITION/AGREEMENT DATE	Jun-21
LOCATION	Brunswick
PROJECT VALUE (INCL. GST) ¹	TBC
TOTAL LOTS ¹	168
RESIDENTIAL LOTS SETTLEMENT PERIOD	FY25
OWNERSHIP STRUCTURE	100% Mirvac

^{1.} Indicative only and subject to change. Project value and final lot number will depend on planning outcomes, development and construction decisions as well as market demand and conditions, including COVID-19 uncertainties.

Victoria

OLIVINE, DONNYBROOK ROAD

DONNYBROOK, VIC



Olivine is located approximately 30 kilometres north of Melbourne's CBD in Donnybrook within the City of Whittlesea municipality. The masterplanned community spans 465 hectares and is expected to deliver circa 4,500 lots over approximately 20 years. Olivine is expected to become home to approximately 11,000 residents and will include a new local town centre, education facilities, health, sports and community infrastructure, whilst 30% of the site will be dedicated to open space and conservation. Hume Anglican Grammar Donnybrook is currently open with students across Prep to Grade 6 and will ultimately expand to a Prep – Year 12 school. The Olivine Community Hub, encompassing a social enterprise café, community space and sales office, opened in 2020, in parallel with Gumnut Adventure Park. The nine hectare active open space precinct is expected to be ready for use in 2022. The Hayes Hill State Government Primary School has now been funded for a Term 1, 2023 opening.

Jun-12	ACQUISITION/AGREEMENT DATE
Donnybrook	LOCATION
\$1,865.1m	PROJECT VALUE (INCL. GST) ¹
4,627	TOTAL LOTS ¹
FY18-FY38	RESIDENTIAL LOTS SETTLEMENT PERIOD
Combination of balance sheet and DMA with Boral	OWNERSHIP STRUCTURE

^{1.} Indicative only and subject to change. Project value and final lot number will depend on planning outcomes, development and construction decisions as well as market demand and conditions, including COVID-19 uncertainties.

Victoria

SMITHS LANE, SMITHS LANE CLYDE NORTH, VIC



Smiths Lane is a 260-hectare site located approximately 55 kilometres south-east of the Melbourne CBD in Clyde North in the City of Casey growth area. The masterplanned community is expected to deliver over 3,100 lots over ten years and be home to over 7,500 residents, with over 56 hectares of public open space planned. It will include a new local town centre, a government primary school, a private primary and secondary school, two active open space precincts with sporting ovals, seven local parks, community facility, wetlands and walking and cycle trails along Cardinia Creek. During 2022, Mirvac entered into an agreement to deliver the Smiths Lane project in partnership with Supalai PCL, a Thai property developer.

	Nov-11
	Clyde North
	\$1,569.2m
	3,187
PERIOD	FY19-FY29
Combination of 100% Mirvac a	nd 50/50 Joint Operation with Supalai

^{1.} Indicative only and subject to change. Project value and final lot number will depend on planning outcomes, development and construction decisions as well as market demand and conditions, including COVID-19 uncertainties.

Victoria

THE EASTBOURNE, ALBERT STREET

EAST MELBOURNE, VIC



The Eastbourne site is approximately 8,200 square metres and is positioned on the footstep of the Fitzroy Gardens in East Melbourne. The Eastbourne completed in mid-2019 and features 258 apartments across two buildings which are serviced by a four-level basement car park and luxurious amenities. This unique development is a distinct addition to East Melbourne and has raised the bar in luxury residential apartment living.

ACQUISITION/AGREEMENT DATE	Dec-12
LOCATION	East Melbourne
PROJECT VALUE (INCL. GST)	\$460.3m
TOTAL LOTS	258
RESIDENTIAL LOTS SETTLEMENT PERIOD	FY19-FY23
OWNERSHIP STRUCTURE	PDA with Freemasons

Victoria

THE FABRIC, BLACKSHAWS ROAD ALTONA NORTH, VIC



The Fabric is an 11.4 hectare urban infill site located in Altona North, nine kilometres west of Melbourne's CBD. The masterplan comprises a total of over 550 dwellings offering 2, 3 and 4-bedroom townhouses and mid-rise apartments. The Fabric townhouses achieve a strong, contemporary architectural style and deliver sustainable outcomes for future residents with all townhouses achieving a 7-star energy rating and provisioned with solar panels and fully electric appliances. Over one hectare of public open space will be delivered, including a main local park, a pocket park and linear trails linking green areas throughout the development.

Summary Information - In Progress

ACQUISITION/AGREEMENT DATE	Jul-20
LOCATION	Altona North
PROJECT VALUE (INCL. GST) ¹	\$457.3m
TOTAL LOTS ¹	586
RESIDENTIAL LOTS SETTLEMENT PERIOD	FY22-FY30
OWNERSHIP STRUCTURE	100% Mirvac

^{1.} Indicative only and subject to change. Project value and final lot number will depend on planning outcomes, development and construction decisions as well as market demand and conditions, including COVID-19 uncertainties.

Victoria

TULLAMORE, DONCASTER ROAD

DONCASTER, VIC



Tullamore is a 47 hectare infill development, comprising vacant land, integrated housing and residential apartments. Located 13 kilometres from Melbourne's CBD, Tullamore is nestled among the highly sought after suburb of Doncaster. Formally the Eastern Golf Course, the project is within close proximity to leading retail, education and transport hubs. Over 30% of Tullamore is devoted to green open spaces, with parks, playgrounds, picnic areas, exercise equipment and walking tracks. Construction of the first apartment building at Tullamore, Phoenix, was completed in 2019. Folia, the second apartment building, completed in late FY21. The third and final apartment building, Forme, is due to be completed in the first half of calendar year 2023.

ACQUISITION/AGREEMENT DATE	Jul-15
LOCATION	Doncaster
PROJECT VALUE (INCL. GST) ¹	\$886.0m
TOTAL LOTS ¹	913
RESIDENTIAL LOTS SETTLEMENT PERIOD	FY16-FY24
OWNERSHIP STRUCTURE	100% Mirvac

^{1.} Indicative only and subject to change. Project value and final lot number will depend on planning outcomes, development and construction decisions as well as market demand and conditions, including COVID-19 uncertainties.

Victoria

WANTIRNA SOUTH, GEORGE STREET

WANTIRNA SOUTH, VIC



Wantirna South is a 171 hectare site located approximately 25 kilometres south-east of the Melbourne CBD. In June 2019, Mirvac and Boral agreed jointly to develop the quarry and brickworks site into a future masterplanned community. The development of this site will include both the rehabilitation from its previous quarrying and brick production use and the rezoning and subsequent subdivision. It is envisaged the community will comprise over 1,700 lots, with the masterplan allowing for a mix of residential land and smaller format townhouses, as well as a potential mixed-use zone comprising of a retail offering and higher density affordable housing. It is anticipated that the community will include over 66 hectares of new parkland, designed to invite and extend the adjacent Dandenong Valley Parklands into the site, and over 12 hectares of local public open space.

Jun-19	ACQUISITION/AGREEMENT DATE
Wantirna South	LOCATION
\$1,357.4m	PROJECT VALUE (INCL. GST) ¹
1,717	TOTAL LOTS ¹
FY26-FY35	RESIDENTIAL LOTS SETTLEMENT PERIOD
PDA with Boral	OWNERSHIP STRUCTURE

^{1.} Indicative only and subject to change. Project value and final lot number will depend on planning outcomes, development and construction decisions as well as market demand and conditions, including COVID-19 uncertainties.

Victoria

WAVERLEY PARK, GOODISON COURT

MULGRAVE, VIC



Waverley Park is a masterplanned community located in the south-eastern suburb of Mulgrave, approximately 23 kilometres from Melbourne's CBD. The site, which is over 80 hectares, was previously an Australian Rules Football venue. The oval, and a portion of the stadium, have been retained and converted into a retail precinct and sporting facilities. The 6.8 hectare lake and wetlands amenity, including an adventure playground, opened to the public in mid-2021.

ACQUISITION/AGREEMENT DATE	Dec-01
LOCATION	Mulgrave
PROJECT VALUE (INCL. GST) ¹	\$785.4m
TOTAL LOTS ¹	1,319
RESIDENTIAL LOTS SETTLEMENT PERIOD	FY04-FY23
OWNERSHIP STRUCTURE	100% Mirvac

^{1.} Indicative only and subject to change. Project value and final lot number will depend on planning outcomes, development and construction decisions as well as market demand and conditions, including COVID-19 uncertainties.

Victoria

WOODLEA, LEAKES ROAD ROCKBANK, VIC



Woodlea is a 711 hectare, greenfield masterplanned community, situated 29 kilometres west of Melbourne's CBD in Aintree (formerly Rockbank) within the City of Melton municipality. The community will accommodate approximately 20,000 residents upon completion, with close to 10,000 residents currently residing at Woodlea. Community amenity includes numerous parks, a dog park, private childcare and Council community hub (350+ childcare/kindergarten places, maternal health), social enterprise cafe, adventure park and a 10 hectare sporting precinct. The development comprises land lots, as well as a medium-density product built by Mirvac. Bacchus Marsh Grammar primary school and the State Government primary school, Aintree Primary School, are operational and at full capacity. The Local Town Centre, Woodlea Town, opened in March 2021 and is anchored by Coles, alongside 17 specialty tenancies and an allied health precinct and gym.

ACQUISITION/AGREEMENT DATE	Nov-06
LOCATION	Rockbank
PROJECT VALUE (INCL. GST) ¹	\$1,975.3m
TOTAL LOTS ¹	6,567
RESIDENTIAL LOTS SETTLEMENT PERIOD	FY16-FY33
OWNERSHIP STRUCTURE	50% Mirvac 50% Jayaland Corporation

^{1.} Indicative only and subject to change. Project value and final lot number will depend on planning outcomes, development and construction decisions as well as market demand and conditions, including COVID-19 uncertainties.

Victoria

YARRA'S EDGE, LORIMER STREET DOCKLANDS, VIC



Yarra's Edge is a 14-hectare site located on the north facing bank of the Yarra River in Melbourne's Docklands. Mirvac commenced works at Yarra's Edge in 1999 and on completion, the precinct will include around 2,300 dwellings¹, with a component of retail, commercial space and a marina. The next premium residential offering at Yarra's Edge, Tower 9, has recently received planning approval and is anticipated to be released to market in FY23.

Summary Information - In Progress

ACQUISITION/AGREEMENT DATE	Various (from 2004)
	,
LOCATION	Docklands
PROJECT VALUE (INCL. GST) ¹	\$1,567.9m
TOTAL LOTS ¹	1,526
RESIDENTIAL LOTS SETTLEMENT PERIOD	FY05-FY28
OWNERSHIP STRUCTURE	100% Mirvac

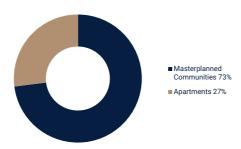
^{1.} Indicative only and subject to change. Project value and final lot number will depend on planning outcomes, development and construction decisions as well as market demand and conditions, including COVID-19 uncertainties.

WESTERN AUSTRALIA

Mirvac Share Expected Revenue¹ \$0.6 billion



Pipeline Lots² 1,382 lots



In Progress

	ACQUISITION/ AGREEMENT DATE LOCATION	PROJECT VALUE (INCL. GST) ²	TOTAL LOTS ²				SETTLEMENT DATE ³		CURRENT PRICE RANGE		CONSTRUCTION		
PROPERTY				RELEASED	EXCHANGED	SETTLED	FROM	то	FROM	то	PROGRESS ⁴	DESCRIPTION	OWNERSHIP STRUCTURE
Claremont	Jan 15 Claremont	\$152.7m	233	233	233	233	FY19	FY22	\$399,000	\$1,495,000		Apartments	100% Mirvac
Grandstand		\$91.5m	142	142	142	142	FY19	FY22	\$399,000	\$1,165,000	100%		
Reserve		\$61.2m	91	91	91	91	FY19	FY21	\$495,000	\$1,495,000	100%		
Henley Brook	Nov 18 Henley Brook	\$162.3m	626	122	89	79	FY22	FY27	\$185,000	\$325,000		MPC - Land	100% Mirvac
Released Stages		\$44.6m	172	122	89	79	FY22	FY24	\$185,000	\$325,000	58%		
Future Stages		\$117.7m	454	0	0	0	FY23	FY27	TBC	TBC	0%		
Iluma Private Estate	Dec 14 Bennett Springs	\$166.3m	625	551	477	448	FY18	FY24	\$125,000	\$359,000		MPC - Land	100% Mirvac
Completed Stages		\$50.9m	118	118	118	118	FY18	FY21	\$171,000	\$348,000	100%		
Released Stages		\$104.5m	465	433	359	330	FY18	FY24	\$125,000	\$359,000	73%		
Future Stages		\$10.9m	42	0	0	0	FY23	FY24	TBC	TBC	0%		
Madox	Feb 16 Piara Waters	\$118.9m	398	383	300	292	FY18	FY24	\$165,000	\$410,000		MPC - Land	100% Mirvac
Completed Stages		\$78.6m	88	88	88	88	FY18	FY22	\$188,000	\$385,000	100%		
Released Stages		\$40.3m	310	295	212	204	FY18	FY24	\$165,000	\$410,000	73%		
ONE71 Baldivis	Dec 13 Baldivis	\$76.5m	412	299	244	243	FY16	FY28	\$144,000	\$268,000		MPC - Land	100% Mirvac
Completed Stages		\$24.6m	126	126	126	126	FY16	FY22	\$144,000	\$268,000	100%		
Released Stages		\$37.0m	205	173	118	117	FY16	FY28	\$145,000	\$245,000	76%		
Future Stages		\$14.9m	81	0	0	0	FY24	FY28	TBC	TBC	0%		
Osprey Waters	Dec 13 Mandurah	\$84.4m	462	462	457	456	FY14	FY23	\$109,000	\$250,000		MPC - Land	100% Mirvac
Completed Stages		\$68.0m	375	375	375	375	FY14	FY19	\$109,000	\$239,000	100%		
Released Stages		\$16.4m	87	87	82	81	FY14	FY23	\$147,000	\$250,000	100%		
The Peninsula	Feb 03 Burswood	\$867.8m	820	529	476	443	FY07	FY27	\$385,000	\$13,395,000		Apartments, medium density housing & land	100% Mirvac
Completed Stages		\$490.8m	443	443	443	443	FY07	FY22	\$385,000	\$13,395,000	100%		
Ador		\$98.1m	86	86	33	0	FY25	FY25	\$485,000	\$2,775,000	0%		
Future Stages (apartments)		\$278.8m	291	0	0	0	FY26	FY27	TBC	TBC	0%		

^{1.} Represents Mirvac's share of expected future revenue subject to various factors outside of Mirvac's control such as planning outcomes, market demand and broader market conditions. Includes GST. Subject to rounding.

^{2.} Indicative only and subject to change. Project value and final lot number will depend on planning outcomes, development and construction decisions as well as market demand and conditions, including COVID-19 uncertainties.

^{4.} Construction progress as a percentage of cost, which includes land subdivision but not land acquisition.

Western Australia

CLAREMONT, CORNER GRAYLANDS ROAD & KYLE WAY CLAREMONT, WA



Acquired in 2015 as part of the WA State Government's redevelopment of the Claremont North East Precinct, the Claremont project is located nine kilometres south-west of the Perth CBD. Claremont by Mirvac comprises 233 unique apartments across two stages (Grandstand and Reserve) set around the periphery of the iconic Claremont Oval. In 2019, the project won the UDIA Award for Excellence in Marketing for the Rent to Buy Campaign.

Jan-15	ACQUISITION/AGREEMENT DATE
Claremont	LOCATION
\$152.7m	PROJECT VALUE (INCL. GST)
233	TOTAL LOTS
FY19-FY22	RESIDENTIAL LOTS SETTLEMENT PERIOD
100% Mirvac	OWNERSHIP STRUCTURE

Western Australia

HENLEY BROOK, PARK STREET HENLEY BROOK, WA



Henley Brook is a masterplanned community located 22 kilometres north-east of the Perth CBD in Perth's fastest growing corridor and within the municipality of the City of Swan. The 33.5 hectare site will comprise over 600 land lots¹.

ACQUISITION/AGREEMENT DATE	Nov-18
LOCATION	Henley Brook
PROJECT VALUE (INCL. GST) ¹	\$162.3m
TOTAL LOTS ¹	626
RESIDENTIAL LOTS SETTLEMENT PERIOD	FY22-FY27
OWNERSHIP STRUCTURE	100% Mirvac

^{1.} Indicative only and subject to change. Project value and final lot number will depend on planning outcomes, development and construction decisions as well as market demand and conditions, including COVID-19 uncertainties.

Western Australia

ILUMA PRIVATE ESTATE, MARSHALL ROAD

BENNETT SPRINGS, WA



Iluma Private Estate is a masterplanned community within the City of Swan's urban growth corridor, approximately 15 kilometres north-east of Perth's CBD. The 44 hectare site will ultimately provide over 600 residential dwellings¹ linked by a series of central linear public open spaces and parks.

ACQUISITION/AGREEMENT DATE	Dec-14
LOCATION	Bennett Springs
PROJECT VALUE (INCL. GST) ¹	\$166.3m
TOTAL LOTS ¹	625
RESIDENTIAL LOTS SETTLEMENT PERIOD	FY18-FY24
OWNERSHIP STRUCTURE	100% Mirvac

^{1.} Indicative only and subject to change. Project value and final lot number will depend on planning outcomes, development and construction decisions as well as market demand and conditions, including COVID-19 uncertainties.

Western Australia

MADOX, NICHOLSON ROAD PIARA WATERS, WA



Madox is a masterplanned community located 22 kilometres south east of the Perth CBD and is intended to deliver close to 400 lots¹. The central open space has now been completed and the public primary school located within Madox opened in January 2022.

ACQUISITION/AGREEMENT DATE	Feb-16
LOCATION	Piara Waters
PROJECT VALUE (INCL. GST) ¹	\$118.9m
TOTAL LOTS ¹	398
RESIDENTIAL LOTS SETTLEMENT PERIOD	FY18-FY24
OWNERSHIP STRUCTURE	100% Mirvac

^{1.} Indicative only and subject to change. Project value and final lot number will depend on planning outcomes, development and construction decisions as well as market demand and conditions, including COVID-19 uncertainties.

Western Australia

ONE71 BALDIVIS, BALDIVIS ROAD BALDIVIS, WA



One71 Baldivis is a masterplanned community located 40 minutes from Perth's CBD in the southwest corridor. The site is approximately 30 hectares and is expected to contain over 400 lots¹ at completion.

ACQUISITION/AGREEMENT DATE	Dec-13
LOCATION	Baldivis
PROJECT VALUE (INCL. GST) ¹	\$76.5m
TOTAL LOTS ¹	412
RESIDENTIAL LOTS SETTLEMENT PERIOD	FY16-FY28
OWNERSHIP STRUCTURE	100% Mirvac

^{1.} Indicative only and subject to change. Project value and final lot number will depend on planning outcomes, development and construction decisions as well as market demand and conditions, including COVID-19 uncertainties.

Western Australia

OSPREY WATERS, BRIDGEWATER BOULEVARD MANDURAH, WA



Osprey Waters is a masterplanned community located 50 minutes south of the Perth CBD and will deliver over 450 lots¹. Additionally, the site will deliver 15 hectares of quality, landscaped public open space, 2.2 hectares of spectacular foreshore reserve, retained natural bushland, boardwalks, walking trails, playgrounds and other community spaces.

ACQUISITION/AGREEMENT DATE	Dec-13
LOCATION	Mandurah
PROJECT VALUE (INCL. GST) ¹	\$84.4m
TOTAL LOTS ¹	462
RESIDENTIAL LOTS SETTLEMENT PERIOD	FY14-FY23
OWNERSHIP STRUCTURE	100% Mirvac

^{1.} Indicative only and subject to change. Project value and final lot number will depend on planning outcomes, development and construction decisions as well as market demand and conditions, including COVID-19 uncertainties.

Western Australia

THE PENINSULA, THE CIRCUS BURSWOOD, WA



This 17 hectare site is located within the town of Victoria Park on the Burswood Peninsula, approximately five kilometres east of Perth's CBD and strategically located near the Crown Casino and Optus Stadium. To date, Mirvac has delivered five Apartment towers, a series of midrise buildings, as well as land and built form lots. The newest stage, Ador by Mirvac is a boutique apartment project consisting of 86 luxury apartments, located on the western edge of Mirvac's master planned community, The Peninsula Burswood. In 2022, Burswood won both the Precinct Rejuvenation and Pioneering categories in the WA Apartment Advocacy awards.

ACQUISITION/AGREEMENT DATE	Feb-03
LOCATION	Burswood
PROJECT VALUE (INCL. GST) ¹	\$867.8m
TOTAL LOTS ¹	820
RESIDENTIAL LOTS SETTLEMENT PERIOD	FY07-FY27
OWNERSHIP STRUCTURE	100% Mirvac

^{1.} Indicative only and subject to change. Project value and final lot number will depend on planning outcomes, development and construction decisions as well as market demand and conditions, including COVID-19 uncertainties.

Important Notice



Mirvac Group comprises Mirvac Limited (ABN 92 003 280 699) and Mirvac Property Trust (ARSN 086 780 645). This Property Compendium has been prepared by Mirvac Limited and Mirvac Funds Limited (ABN 70 002 561 640, AFSL number 233121) as the responsible entity of Mirvac Property Trust (collectively "Mirvac" or "Mirvac Group"). Mirvac Limited is the issuer of Mirvac Limited ordinary shares and Mirvac Funds Limited is the issuer of Mirvac Property Trust ordinary units, which are stapled together as Mirvac Group stapled securities. All dollar values are in Australian dollars (A\$).

The information contained in this Property Compendium has been obtained from or based on sources believed by Mirvac Group to be reliable. To the maximum extent permitted by law, Mirvac, its affiliates, officers, employees, agents and advisors do not make any warranty, express or implied, as to the currency, accuracy, reliability or completeness of the information in this Property Compendium or that the information is suitable for your intended use and disclaim all responsibility and liability for the information (including, without limitation, liability for negligence).

This Property Compendium is not financial advice or a recommendation to acquire Mirvac Group stapled securities and has been prepared without taking into account the objectives, financial situation or needs of individuals.

Before making an investment decision prospective investors should consider the appropriateness of the information in this Property Compendium and Mirvac Group's other periodic and continuous disclosure announcements lodged with the Australian Securities Exchange having regard to their own objectives, financial situation and needs and seek such legal, financial and/or taxation advice as they deem necessary or appropriate to their jurisdiction.

To the extent that any general financial product advice in respect of the acquisition of Mirvac Property Trust units as a component of Mirvac Group stapled securities is provided in this Property Compendium, it is provided by Mirvac Funds Limited. Mirvac Funds Limited and its related bodies corporate, and their associates, will not receive any remuneration or benefits in connection with that advice. Directors and employees of Mirvac Funds Limited do not receive specific payments of commissions for the authorised services provided under its Australian Financial Services Licence. They do receive salaries and may also be entitled to receive bonuses, depending upon performance. Mirvac Funds Limited is a wholly owned subsidiary of Mirvac Limited.

This Property Compendium contains certain "forward looking" statements. The words "anticipated", "expected", "projections", "forecast", "estimates", "could", "may", "target", "consider" and "will" and other similar expressions are intended to identify forward looking statements. Forward looking statements, opinions, valuations and estimates provided in this Property Compendium are based on assumptions and contingencies which are subject to change without notice, as are statements about market and industry trends, which are based on interpretations of current market conditions. Forward-looking statements including projections, indications or guidance on future earnings or financial position and estimates are provided as a general guide only and should not be relied upon as an indication or guarantee of future performance. There can be no assurance that actual outcomes will not differ materially from these statements. To the full extent permitted by law, Mirvac Group and its directors, officers, employees, advisers, agents and intermediaries disclaim any obligation or undertaking to release any updates or revisions to the information to reflect any change in expectations or assumptions.

An investment in Mirvac Group stapled securities is subject to investment and other known and unknown risks, some of which are beyond the control of Mirvac Group, including possible delays in repayment and loss of income and principal invested. Mirvac does not guarantee any particular rate of return or the performance of Mirvac Group nor does it guarantee the repayment of capital from Mirvac Group or any particular tax treatment.

Past performance information given in this Property Compendium is given for illustrative purposes only and should not be relied upon as (and is not) an indication of future performance.

This Property Compendium is not an offer or an invitation to acquire Mirvac Group stapled securities or any other financial products and is not a prospectus, product disclosure statement or other offering document under Australian law or any other law. It is for information purposes only.

The information contained in this Property Compendium is dated 30 June 2022, unless otherwise stated.



Contact Us

MIRVAC GROUP

Level 28, 200 George Street, Sydney NSW 2000

mirvac @mirvac

mirvac.com

+61 2 9080 8000

investor.relations@mirvac.com



Heritage Lanes, 80 Ann Street, Brisbane

FY22 PROPERTY COMPENDIUM

