



8 November 2021 133 Castlereagh Street Sydney NSW 2000 www.stockland.com T 02 9035 2000

STRATEGY UPDATE – BUILDING ON OUR STRENGTHS

Stockland (ASX:SGP) will today present an update on the Group strategy by Tarun Gupta, Managing Director and Chief Executive Officer. A copy of the presentation is attached.

The presentation will be webcast at 10.00am (AEDT) with registration available at <u>https://www.stockland.com.au/investor-centre/key-dates/strategy-update</u>.

ENDS

This announcement is authorised for release to the market by Ms Katherine Grace, Company Secretary.

Investor enquiries:

Ian Randall General Manager – Investor Relations 0476 583 634

Media enquiries:

Germaine Graham Senior Manager Media Relations 0429 260 767

Stockland

Stockland Corporation Ltd ACN 000 181 733 Stockland Trust Management Ltd ACN 001 900 741 AFSL 241190 as Responsible Entity for Stockland Trust ARSN 092 897 348

Stockland (ASX:SGP) was founded in 1952 and has grown to become one of Australia's largest diversified property groups – owning, developing and managing a large portfolio of shopping centres, residential communities, workplace and logistic assets and retirement living villages. Stockland is consistently rated as one of the most sustainable real estate companies in the world by the Dow Jones Sustainability World Index (DJSI). Stockland is also an Employer of Choice for Gender Equality, as recognised by the Workplace Gender Equality Agency.



Strategy update: Building on our strengths

8 November 2021



We acknowledge the Traditional Custodians of the land on which we meet, work and live. We pay our respects to First Nation Elders past, present and emerging and the care they have given this country. Stockland is committed to supporting organisations and individual Aboriginal and Torres Strait Islander people.

Artwork created by Maurice Mickelo



Agenda

Strategy update

Tarun Gupta Managing Director & CEO

Communities

Andrew Whitson CEO, Communities

Commercial Property Louise Mason CEO, Commercial Property

Financial framework

Tarun Gupta & Tiernan O'Rourke

Executing the strategy

Stockland

Tarun Gupta Managing Director & CEO



Strategy update

Tarun Gupta



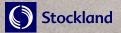
176

Our purpose

84 I

We believe there is a better way to live

Stockland Baringa skate park, QLD



Strong platform for growth

Our purpose

We believe there is a better way to live



metrics at 30 June 2021

>80%

Customer Satisfaction¹

>80%

AFR Top 100 Graduate **Employer Awards**



Stockland

Across Retail shopper satisfaction, Residential, Retirement Living, Workplace, Logistics, Life Sciences &

Source: 2021 Chief Executive Women Senior Executive census.

#1

Strengths

- Strong culture, brand and customer focus
- Leader in Residential
- Creator of connected communities
- End to end multi sector capability
- Large, nationally diversified land bank
- Leading ESG track record
- Strong balance sheet

Opportunities

- Decisive and dynamic portfolio management
- Build leading capability in new growth areas
- Leverage fiduciary mindset to grow capital partnerships
- Execution speed and focus



4 major trends that underpin our strategy



Stockland

• New sites for mixed-use precincts expected

as part of post-COVID recovery

Strategic priorities and targets

Leading creator and curator of connected communities

Dynamically **reshape** portfolio

1, 88

- Extend Residential leadership
- Reduce exposure to Retail and Retirement Living
- Scale Workplace and Logistics
 - Primarily via conversion of existing opportunities secured at attractive points of the cycle
 - Capital efficient approach for incremental acquisition opportunities and pipeline restocking

Accelerate delivery in our core business

- Deliver \$33bn³ secured development pipeline:
 - \$12bn+⁴ of high quality incomeproducing and fee generating investment assets
 - \$21bn Masterplanned Communities (MPC) pipeline with strong embedded margins
- Optimise land bank to highest value uses
- Leverage cross-sector capabilities to generate mixed-use opportunities

generate mixed-use op

Scale capital

partnerships

- Scale institutional capital partnerships in each sector
- Improve return on capital and operating leverage
- Generate new sources of recurring management fees and grow funds under management (FUM)
- Facilitate conversion of development pipeline into FUM and rental income while maintaining a strong balance sheet position

Sustainable long term growth

- High quality recurring income business with sustainable growth
- Customer excellence
- Digital innovation and ESG focus
- Preferred employer and developer of real estate talent

Grow Residential, Workplace & Logistics: From **50% to 70%+** of NFE^{1,2} Down-weight Retail and Retirement Living: From **50% to <30%** of NFE^{1,2} Development: targeting commencement of >80% of our \$12bn+⁴ Investment pipeline within 5 years

Grow FUM and management income

Recurring income: 60%^{1,5} of total at 6-9% ROIC⁶

Development income: 40%^{1,5} of total at 14%-18% ROIC⁶

- 1. Indicative five year target. All forward looking statements are based on current expectations about future events and are subject to risks, uncertainties and assumptions that could cause actual results to differ materially from the expectations expressed in or implied by such statements.
- . Net Funds Employed, calculated as Book Value excluding non-cash items such as deferred land payables and cost-to-complete provisions.
- . Total development pipeline, includes projects in early planning stages, projects with planning approval and projects under construction across both Commercial Property and Communities businesses.
- **Stockland** 4. Forecast value on completion.
 - Recurring income includes Property NOI and Management income, net of divisional overheads. Development income includes realised development gains and profit on sale of inventories, net of divisional overheads and before interest and tax.
 Indicative return on invested capital target. ROIC calculations: Recurring return includes all Recurring income plus revaluation gains. Development return comprises Development income. Recurring and Development capital defined on slide 28.

Dynamically reshape portfolio

A

Leverage our expertise to become Australia's leading Residential developer, owner and manager

- Consolidate market leading position in MPC
- Scale Land Lease Communities into market leadership
- Invest in and grow apartments business; explore BtR

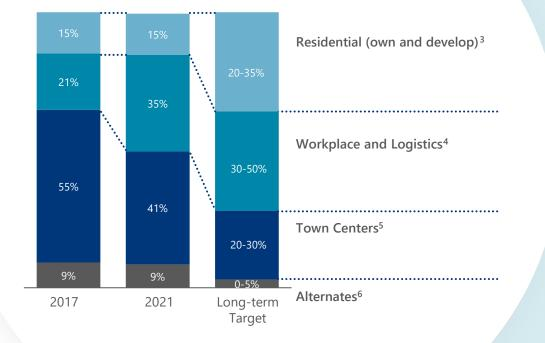
B Accelerate and scale Workplace and Logistics pipeline

- Accelerate \$9bn+1 secured development pipeline with attractive embedded returns
- Build-to-own to access high quality rental income, enhanced market position and management income from third party capital partnerships

Recycle capital from Retail and Retirement Living into higher growth opportunities

- Reduce capital exposure to Retirement Living and Retail through divestments and capital partnerships
- Redeploy capital toward Residential, Workplace
 and Logistics

Target capital allocation % of portfolio²

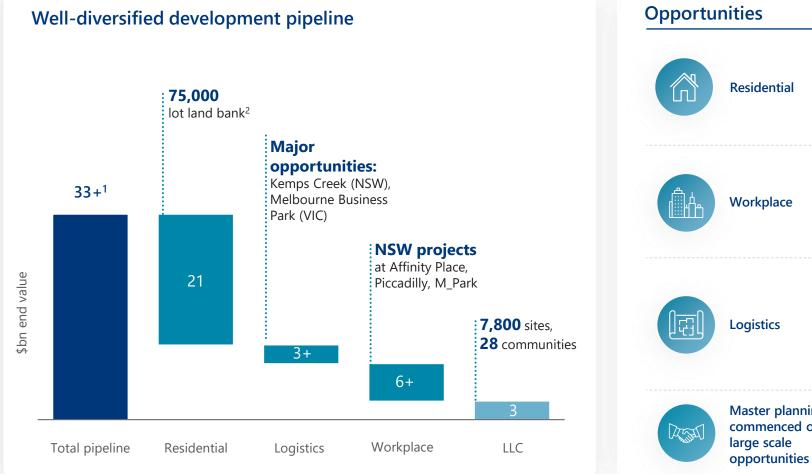




- Forecast value on completion. By Net Funds Employed.
 - Residential category includes MPC, Townhomes, apartments build to sell (BtS), BtR, Land Lease Communities.
- 4. Workplace and Logistics category includes Workplace, Logistics, Technology, Life Sciences.
- 5. Town Centre category includes regional, sub-regional, urban and Essentials retail.
- Alternates category includes Retirement Living, Social Infrastructure.

Accelerate delivery in our core business

\$33bn¹ development pipeline + extensive land bank



MPC and Townhomes: near term outlook strong • Land Lease Communities: \$3bn pipeline Residential comprising 7,800 sites · Apartments: BtS/BtR: Build scale for long-term growth Progress NSW projects at M_Park, Piccadilly⁵, and Affinity Place⁵, in Workplace partnership with third party capital • \$3bn+ pipeline³, of which \$1.6bn is either in active development or well progressed in planning Development opportunities accumulated Logistics prior to significant growth in land values Accelerate capture of strong embedded returns Including Yennora (NSW), Brooklyn (VIC), Master planning Triniti (NSW), St Leonards (NSW) commenced on

controlled land

• Maximising the value of our ~60m sqm⁴ of



- 1. Total development pipeline, includes projects in early planning stages, projects with planning approval and projects under construction across both Commercial Property and Communities businesses
- At 30 June 2021.
 Forecast value on completion.
 - 4. Includes land on which existing assets are located.
 - 5. Development commencements are subject to acceptable financial metrics, pre-commitment levels and market conditions

Scale capital partnerships

Focus on sector/thematic programmatic partnering

Our approach to capital partnerships

- Leverage our strengths in asset creation to accelerate development pipeline
- Initial focus on large scale partnering on sectors/thematic
- Improve ROIC and operating leverage
- Create new recurring management fees investment, development, project, property and leasing management
- Target high co-ownership (25-50%) to access new rental income to replace Retirement Living and Retail funds from operations (FFO) over time
- Consider core and value adding partnerships as the platform grows

at
ct to
ination
etail

Digital, innovation and ESG





Sustain long-term growth through customer excellence and digital innovation

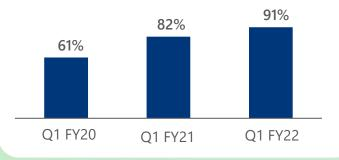
Strong digital platform

Dreamcatcher¹

Designed to help customers visualise and style their home early in the buying journey



Share of Communities enquiries originated digitally 2 % of total



Our strategy for success

Lead in digitally-enabled customer experience across sectors:

- Leading digital residential end-to-end customer experience
- Deep customer insights
- Enhance Retail and Workplace tenant proposition

Create asset advantage through the property lifecycle:

- Acquisition data intelligence
- Predictive leasing
- Innovative sustainable building design and data

Already delivering on our priorities

~\$930m 90%

Sales completed virtually end to end to Q1 FY22³ of total enquiries originated digitally across Communities business in FY22

~70%

Reduction in cost per enquiry⁴

~58min

Average time spent engaging with Dreamcatcher by customers who enquire Digital sessions on Dreamcatcher¹ since launch⁵

195k +

Stockland

Proprietary online platform designed to help buyers visualise and style their home early in the buying process.
 Originated via either website form, live chat or social.
 Cumulative sales value completed virtually end-to-end through lockdown to Q1 FY22.
 From November 2018 to June 2021.

December 2020.

Stockland is an ESG leader with a global top 5 position

2017

Announced Australia's largest retail

Only Australian company listed on CDP

rooftop solar program to date

Well positioned to meet investor expectations and growing ESG momentum

Issued Australia's first corporate Green Bond

Launched first Reconciliation Action Plan

Awarded Australasian 'Integrated Report' of the Year

2014

.....

calculator

2015

First Green Star rated retirement village

Established Stockland CARE Foundation

Developed industry-first biodiversity

First Green Star Performance rating for a retail portfolio

2016

First city-scale Green Star Communities rating at Aura (QLD)

10 Year Sustainability Achievement Award from NSW Office of Environment and Heritage

Stockland Wetherill Park (NSW) awarded Australia's Best Sustainable Development by the Property Council of Australia

First Australian property group to adopt Taskforce on Climate-related Financial Disclosures (TCFD)

target

2019

\$75m debt facility with CEFC

GRESB Global Sector Leader -

to achieve net zero 2030

Listed Office/Retail

2018

Winner Property Council **Diversity Award 2020**

Ranked 6th globally on Equileap Gender Equality Index

Released first Modern **Slavery Statement**



Launched Stockland 2030 Sustainability Strategy

Announced Net Zero Carbon 2028 Commitment

Signed the SBTi UN Race to Zero Business Ambition for 1.5 degC

WGEA employer of choice for 7th consecutive year



Stockland

Source: DJSI: Dow Jones Sustainability Index | MCSI ESG Rating range CCC (Laggard) to AAA (Leader) | SBTi: Science Based Target Initiative.

Climate A-List

Elevate ESG leadership as a competitive advantage and value creator

ESG leadership priorities:



Accelerate commitment to sustainable development and a carbon positive, green portfolio



social impact



Reflect ESG leadership commitments throughout strategy with robust governance and disclosure

Already delivering on our priorities

Net Zero

UN Race to Zero

Brought forward Net Zero Carbon Commitment two years to 2028

Committed to develop Science Based Targets including Scope 3

\$50m

Community investment and development since FY15

\$10m

Indigenous procurement in FY21

Emissions intensity reduction since 2006 across Commercial Property portfolio

28%

69%

Total electricity use comes from onsite rooftop solar

Green Star Home Australian 1st

First Australian developer to receive a Green Star Homes Designed assessment



Communities

Andrew Whitson



on Greens. QLD

Leveraging our position as Australia's leading residential developer

Key priorities



Extend Residential leadership

- Maintain leadership in MPC
- Build a sustainable apartments business
- Leverage residential expertise to unlock mixed use opportunities

Grow Land Lease Communities

- Targeting a doubling of settlement volumes by FY24 with further growth from ramp up of project launches
- Expand portfolio through extensive land bank and acquisitions
- Capital solution at appropriate time



Scale Apartments business

- Position for recovery of apartment market
- Explore change-of-use opportunities across portfolio
- Explore BtR opportunities



Optimise returns via a capital solution for Retirement Living

• Capital to be redeployed toward growth opportunities

Leverage MPC strength into adjacencies

Become a leader in Land Lease Communities; create recurring income

Broaden customer reach

Retirement Living capital solution



Market-leading MPC business provides platform for growth



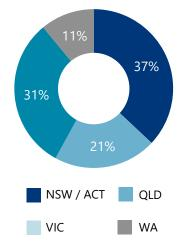
Brand

- Number 1 MPC brand in Australia
- Brand built on the quality of the communities we have created for over 60 years
- Strong customer satisfaction at 93%¹

Scale

- Market share 3x that of our nearest competitor
- Economies of scale to deliver our product at lower cost
- Ability to invest in digital innovation to increase lead generation and sales productivity
- Deep understanding of what our customers want

Land bank² % of total book value



75,000

Lot land bank²

10 years

Average age of land bank²

Strong embedded margins



Our strategy for success

- Australia's leading developer of MPC
- Proven track record of managing residential cycles via well-timed restocking and project launch strategies
- Deep customer and market insights
- Extensive existing capabilities in acquisition, design, delivery and marketing
- Proven ability to expand into adjacent opportunities, such as Townhomes
- 75,000² lot, largely capital efficient MPC land bank provides strong embedded margins and opportunities for alternative uses

Leveraging MPC capability to become a leader in Land Lease Communities

Key investment drivers

- Over 50s is the fastest growing demographic, with underserviced housing options
- Services the lifestyle demands of the market
- Simple customer proposition
- Strong development returns with high quality longer term recurring income
- Cashflow positive during development
- Development operating profit margins comparable to Residential, >15% greenfield, >10% in development
- High quality recurring income, growing at 3.0-3.5%pa

Pipeline launches¹ to accelerate from FY23-24

	Community	Remaining sites	FY22	FY23	FY24	FY25	FY26	FY27+
In development	Halcyon Greens (QLD)	200						
	Halcyon Rise (QLD)	300						
	B by Halcyon (QLD)	300						
	Halcyon Bayside (QLD)	380						
	Stockland Aura (QLD)	240						
	Stockland Minta (VIC)	180						
	Subtotal in development	1,600						
In planning	FY23	1,200		err				
launch dates	FY24	2,150						
	FY25	400	Significant ramp-up in project launches over FY23-24		in.			
	FY26+	950						
	Subtotal in planning	4,700						
	Total pipeline	6,300						



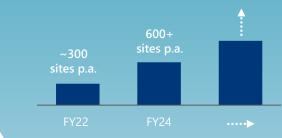


Our strategy for success

- Leverage existing MPC capability
- Step change in scale and capability post Halcyon acquisition
- Total portfolio of 7,800 sites to be augmented by further additions from within MPC pipeline and on-market purchases
- Opportunity to introduce third party capital at appropriate time
- Targeting ~300 settlements in FY22. Expecting to double over the next two years with significant FY23-24 project launches to drive further volume growth

Projected growth

Targeted settlement volumes

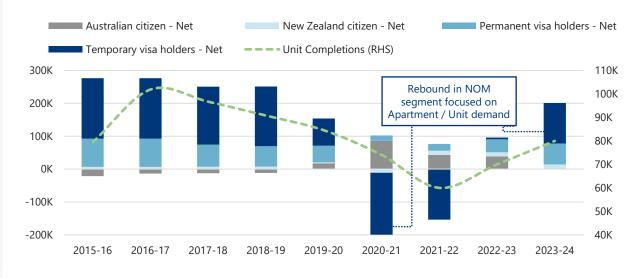


Building a sustainable apartments business

Key investment drivers

- Historically, apartments demand has been driven by migration, with strong preference for high-density dwellings
- Long term urbanisation trend to return post COVID disruption
- Net overseas migration expected to recover from 2023
- Current price gap of 1.5x¹ between detached and attached dwellings at widest point on record
- · Government policy driving future increases in dwelling density
- Improved competitive environment with reduced footprint of offshore developers

Net overseas migration & unit commencements



Source: Centre for Population, ABS, Stockland research





Our strategy for success

- Position for recovery of apartment market via site acquisitions
- Convert existing pipeline of ~300 apartments²
- Explore change of use opportunities within controlled land bank and portfolio
- Leverage Stockland brand equity and key enabling skills
- Deepen delivery capability to complement existing project management expertise and recent senior hires
- Utilise third party capital where appropriate
- Exploring potential for entry into BtR sector over time

Commercial Property

Louise Mason





Commercial Property

Key priorities



Accelerate \$9bn+ Workplace and Logistics pipeline¹

- \$3bn+ Logistics pipeline¹ secured at attractive points of the cycle
- Deliver \$6bn+ Workplace pipeline¹, in partnership with third party capital

	الله		
\sim	3	1	
\sim	,		

Reposition Town Centre portfolio

- Accelerate non-core disposals
- Core portfolio well positioned: low discretionary exposure; abovebenchmark productivity and sales growth; sustainable occupancy costs



Focus Optimise Essentials retail portfolio

- Increased investor appetite for high quality, non-discretionary retail
- Grow existing \$1bn+ portfolio further from opportunities within MPC pipeline
- Explore capital partnership at appropriate time



Maximise the value of our asset base

- Explore alternate uses and densification opportunities
- Further upside across Retail and Logistics land bank

Up to 50% allocation to Workplace and Logistics

75%+ sales exposure to Essential retail categories

Optimise Essentials retail portfolio

Highest and best use of all sites



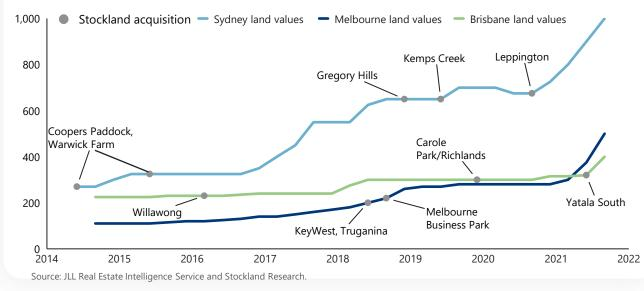
Accelerate Logistics pipeline

Delivering our \$3bn+ pipeline¹

Key investment drivers

- Tenant demand for well located, modern facilities underpinned by structural factors:
 - Scope for Australian e-commerce penetration to increase in line with international peers
 - Ongoing supply chain reconfiguration
- Sustained investor demand ---> record low cap rates ---> doubling of Western Sydney land values since 2017
- Rental growth has accelerated in land-constrained markets
- Divergence between markets likely to become more pronounced given land supply and tenant demand differentials

Land bank acquired at attractive points of the cycle² \$ per square meter

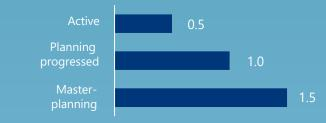


Our strategy for success

\$

- We have grown our Logistics portfolio by over 90% since 2016 and plan to achieve significant growth over the next 5 years
- Targeting activation of over 50% of existing pipeline within 3 years.
- \$3bn+ Logistics pipeline¹: project margins underpinned by material land price growth since site acquisition
- Capital partnerships to explore additional largescale development opportunities, driving:
 - Third party management income
 - Additional investment income and development margin

Stockland Logistics pipeline¹ \$bn





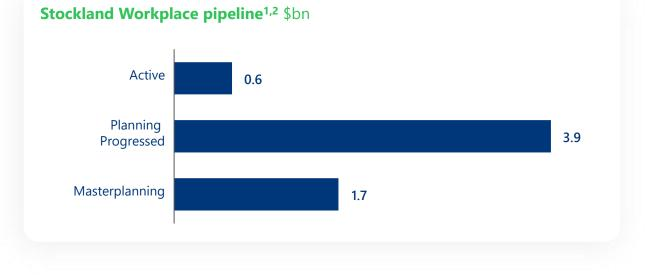
Total development pipeline, includes active projects, projects with progressed planning and projects under masterplanning.

Grow new generation Workplace portfolio

Delivering our \$6bn+ pipeline¹

Key investment drivers

- Strong fundamental demand for office long term driven by white collar jobs growth
- Hybrid remote work likely to persist long term; however emerging evidence suggests that most workers will want to work in the office at least 3 days per week
- Shift in how office space is used with increased demand for curated prime grade office space with premium fit out and amenities



1. Forecast value on completion

2 Total development pipeline, includes active projects, projects with progressed planning and projects under masterplanning.



Our strategy for success

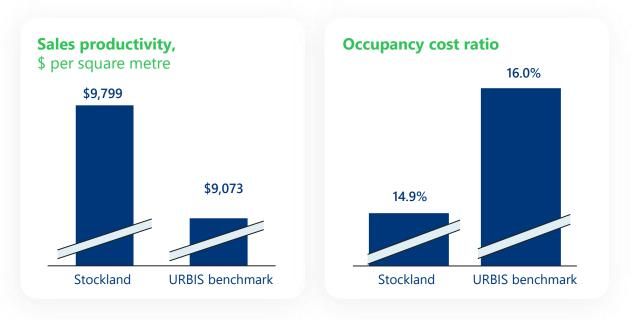
(\$

- Ideally positioned to create the workplace of the future
 - Flexible, collaborative space with high degree of amenity and a focus on wellbeing and sustainability
- Life Sciences and Technology segments leveraged to strong underlying market growth drivers
- Dynamic capital allocation depending on market conditions
 - Office: focused on CBD and strong suburban locations
 - Life Sciences and Technology: opportunities across existing asset base, leveraging existing tenant relationships
- M_Park (NSW) Stage 1 (\$600m+ end value) underway. Total end value \$2bn+ - explore a programmatic partnership
- Affinity Place (NSW) (~\$1.2bn end value) development application approval expected December 2021
- Piccadilly (NSW) (~\$2.7bn end value) planning proposal supported by NSW Government and City of Sydney Council; progressing to design competition

Reposition our Town Centres portfolio

Key investment drivers

- Increased investor appetite for high quality, low discretionary retail assets
- Structural changes to retail and pandemic experience have underlined the role of physical retail in driving omni-channel growth and in-person experiences
- Portfolio has demonstrated resilience throughout pandemic, reflecting low exposure to discretionary sales along with sustainable occupancy costs
- Rental levels for our portfolio re-based to sustainable levels



Our strategy for success

\$

- Target a 20-30% capital allocation to Retail, down from 41%
- High quality portfolio post active repositioning and \$1.2bn of non-core disposals over last 3 years
- Low (~25%) sales exposure to discretionary categories
- Core portfolio characterised by combination of: leading market share in catchment; trade area growth; development / re-mixing opportunities.
- Small remainder of non-core assets; disposal to be accelerated
- Explore capital partnership for Essentials portfolio at appropriate time



Stockland

Financial strategy

Tarun Gupta / Tiernan O'Rourke





Financial strategy

Disciplined framework to maintain financial strength

Stockland

mberton Beach. V



Sector capital allocation¹

Workplace & Logistics	30-50%
Residential (for sale and ownership)	20-35%
Town Centres	20-30%
Alternates	0-5%

Capital allocation by activity¹

Recurring	70-80%
Development	20-30%

3 Income mix¹

Recurring	60%
Development	40%

A Returns on invested capital¹

Recurring	6-9%
Development	14-18%

5 Capital structure¹

Gearing (% Debt/TTA)	20-30%
Look-through gearing ²	<35%
Credit Rating (S&P/Moody's)	A-/A3
Distributions (% FFO)	75-85%



Key points:

- Maintain and reinforce strong financial position
- Introduce third party capital to provide improved return on capital and future recurring management income
- Focus on high cash generation and high quality recurring income
- Introduce ROIC discipline

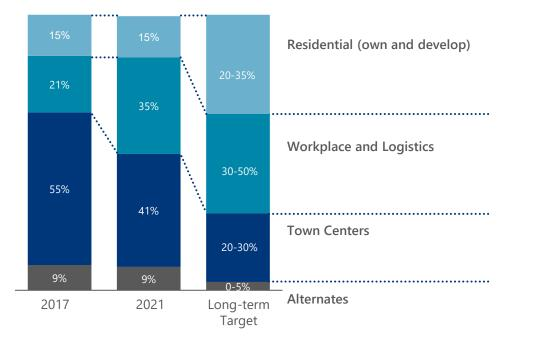
 Indicative five year target. All forward looking statements are based on current expectations about future events and are subject to risks, uncertainties and assumptions that could cause actual results to differ materially from the expectations expressed in or implied by such statements.

2. Look through gearing reflects the ratio of net borrowings to total assets adjusted for the borrowings of investment vehicles.

Target capital allocation

Maximise risk adjusted returns

Capital allocation by type % of portfolio¹



- Reweight to Residential (ownership and for sale), Workplace and Logistics
- Down-weight Retail and Retirement Living

Capital allocation by type % of portfolio¹ Recurring • Wholly owned investment properties • Ownership stakes in

- Ownership stakes in investment partnerships
- Develop to own inventories
- Ownership stakes in develop to own partnerships

Development

• Build to sell development inventories

Long-term target

20-30%

70-80%

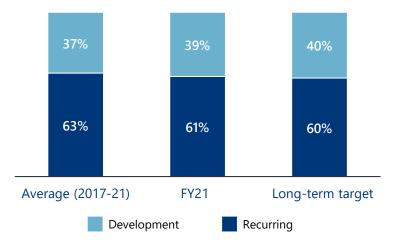
- Maintain focus on high capital allocation to generate recurring income
- Development capital to generate enhanced returns
- Execute capital partnerships for new origination and generate management fees



Target income mix

Focus on high quality recurring income

Income targets Earnings mix¹ % of total



- Focus on generating high quality rental income supplemented by recurring management income
- Development earnings in capital partnership cash backed and FFO recognition only on partnership share (Stockland share to be booked in Net Tangible Assets)

Introduce ROIC discipline ROIC² %



- Development Recurring
- Introduction of ROIC discipline and targets for the business
- No change to development project level hurdle rates
- Focus on generating high quality recurring income, supplemented by growth from disciplined development activity
- 1. Recurring income includes Property NOI and Management income, net of divisional overheads. Development income includes realised development gains and profit on sale of inventories, net of divisional overheads and before interest and tax.



2. Indicative return on invested capital target. ROIC calculations: Recurring return includes all recurring income plus revaluation gains. Development return comprises Development income. Recurring and Development capital defined on slide 28.

Maintain strong financial discipline

Balance sheet:

Maintain gearing target 20-30%

Look through gearing¹ <35%

Cash flow:

Recognition of partnering profits aligned to cash flow

- No recognition of uplift on retained portion of projects in FFO
- Fees and profits on formation of partnerships to be aligned to project cash flows

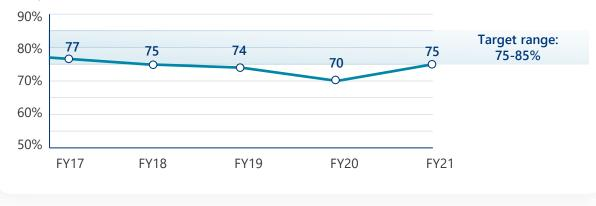
Distribution:

Distribution pay out policy retained at 75-85% of FFO

Balance sheet gearing%



Payout ratio %





Executing the strategy

Tarun Gupta





Multi-year transition to execute the strategy

Reshape

Short term

Refocus & transition

- Extend residential leadership across MPC, Land Lease Communities and build apartments capability and pipeline
- Accelerate Workplace & Logistics pipeline; conversion into investment earnings
- Reduce Retirement Living & Retail exposure to recycle capital into growth sectors
- Form capital partnerships and build platform for growth
- Build capability in investment management; execution and delivery of development pipeline
- Continue to enable digital customer experiences and data capabilities
- Accelerate ESG leadership roadmap



Optimise



Convert pipeline into quality income

- Capital partnerships providing emerging recurring earnings and growing FUM
- Capital reallocation to growth sectors; adapt portfolio as market conditions evolve
- Accelerate and commence masterplan expansion of land bank assets to provide future income growth
- Growing pipeline to provide future growth in own and develop Residential and Workplace and Logistics sectors
- Expanded digital innovation in line with sector strategies

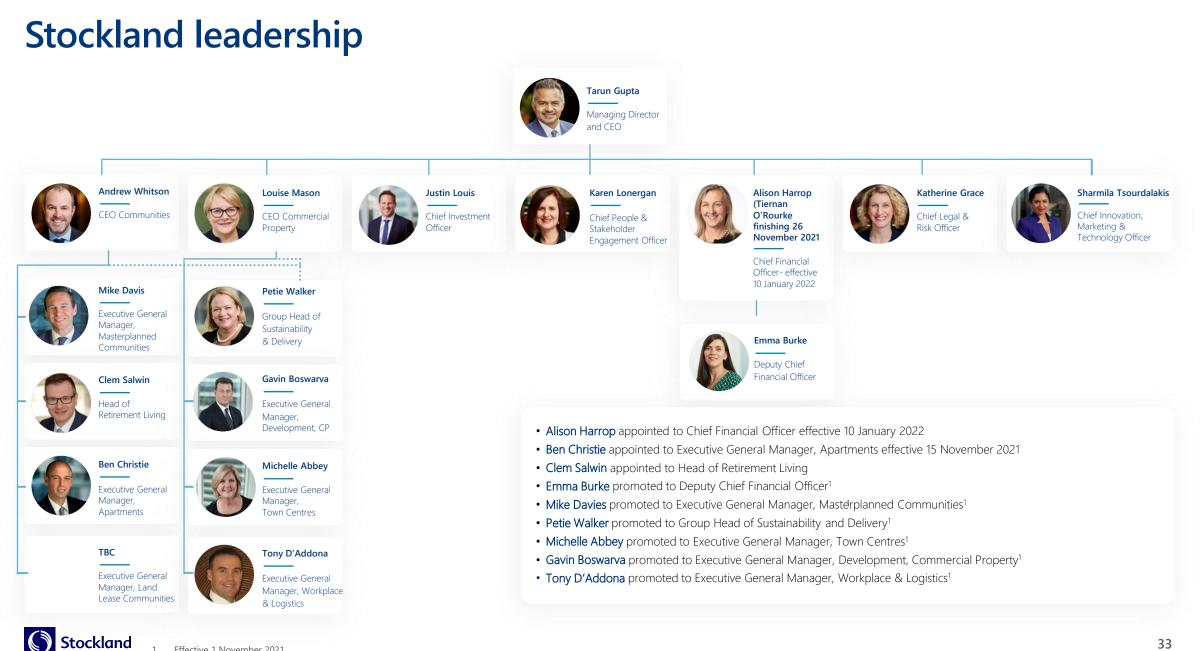


Sustainable Growth

Long term

Leading creator and curator of connected communities

- Leading residential owner & developer
- High quality recurring income business
- Established capital partnerships; recurring management income
- Returns aligned with targets; strong balance sheet
- ESG leadership
- Digital leadership and at-scale innovation
- Preferred employer and developer of real estate talent



Conclusion & key messages



Dynamically reshape portfolio towards sectors supported by long term trends



Accelerate delivery in our core business

Scale institutional capital partnerships in each sector



Stockland

Rigorous execution focus and pace while building enterprise capabilities

Maintaining strong financial position and capital discipline



FY22 outlook

FY22 estimated **FFO per security forecast** in the range of **34.6 to 35.6** cents.

We expect the FFO skew to 2H22 to be greater in FY22 than in recent years. This reflects a combination of: the concentration in 1H22 of Retail rental abatement; a more material than usual skew to 2H22 in Residential settlement volumes; and recognition of previously flagged Retirement Living village disposal profits in 2H22.

Distribution per security is forecast to be within our target payout ratio of **75% to 85%** of FFO.





Current market conditions remain uncertain and challenging with sporadic lockdowns, border closures and community transmission of COVID-19. We have seen some positive signs in trading conditions since the relaxation of COVID-19 restrictions across NSW and Victoria as evidenced by:

- October 2021 Residential enquiries remain strong and in line with September 2021 levels
- Net sales of 800 in October 2021 (2,700 financial year to date) reflecting continued strength in underlying demand and strong take up of additional sales releases in NSW
- Commercial Property rent collection at 84% for 1Q22
- 99% of Retail stores now trading
- Continuing momentum from a strong 1Q22, 128,491 sqm of leases now executed year to date and an additional 20,650 sqm under signed head of agreement across the Workplace and Logistics portfolio during October 2021

The FY22 outlook is also underpinned by the following business assumptions:

Residential settlement around

6,400 lots

Retail rent collection returning to levels experienced prior to recent lockdowns towards the end of CY21

Residential operating profit margin

~18%

Land Lease Communities delivering

~300 sites

in FY22

All forward-looking statements are subject to no material change in market conditions; including the level of community transmission, the impact of restrictions including state border closures, lockdowns and other impacts from COVID-19 on the economy, broader community and business performance.

35

Stockland Corporation Limited

ACN 000 181 733 Stockland Trust Management Limited ACN 001 900 741; AFSL 241190 As responsible entity for Stockland Trust ARSN 092 897 348

LEVEL 25 133 Castlereagh Street SYDNEY NSW 2000

Important Notice

This Presentation has been prepared and issued by Stockland Corporation Limited (A.C.N 000 181 733) and Stockland Trust Management Limited as Responsible Entity for Stockland Trust (ARSN 092 897 348) ("Stockland"). Whilst every effort is made to provide accurate and complete information, Stockland does not warrant or represent that the information included in this Presentation is free from errors or omissions or that it is suitable for your intended use.

This Presentations may contain forward-looking statements, including statements regarding future earnings and distributions that are based on information and assumptions available to us as of the date of this Presentation. Actual results, performance or achievements could be significantly different from those expressed in, or implied by these forward looking statements. These forward-looking statements are not guarantees or predictions of future performance, and involve known and unknown risks, uncertainties and other factors, many of which are beyond our control, and which may cause actual results to differ materially from those expressed in the statements contained in this Presentation.

Current market conditions remain challenging with ongoing lockdowns and/or restrictions and community transmission of COVID-19. All forward looking statements are provided on the basis that the vaccination roll out continues nationally and COVID-19 restrictions continue to ease by the end of CY21.

The information provided in this Presentation may not be suitable for your specific needs and should not be relied upon by you in substitution of you obtaining independent advice. To the maximum extent permitted by law, Stockland and its respective directors, officers, employees and agents accepts no responsibility for any loss, damage, cost or expense (whether direct or indirect) incurred by you as a result of any error, omission or misrepresentation in this Presentation. All information in this Presentation is subject to change without notice. This presentation does not constitute an offer or an invitation to acquire Stockland stapled securities or any other financial products in any jurisdictions, and is not a prospectus, product disclosure statements or other offering document under Australian law or any other law.

This announcement is authorised for release to the market by Ms Katherine Grace, Stockland's Company Secretary.

