



Centuria Capital No. 2 Fund **Secured Redeemable Notes Offer**

Important notices

Centuria

Important information

This presentation has been prepared, authorised and is issued by Centuria Funds Management Limited ACN 607 153 588 as trustee for the Centuria Capital No.2 Fund ABN 24 858 616 727 (CC2F) in relation to the proposed issue by CC2F of secured, redeemable notes (Notes) to raise approximately \$100 million with the ability to raise more or less (Offer). The Offer is made under a prospectus dated 22 March 2021 lodged with the Australian Securities and Investments Commission by CC2F (Prospectus).

All information and statistics in this presentation are current as at the date of this presentation unless otherwise specified. It contains selected summary information and does not purport to be all inclusive, comprehensive or to contain all of the information that may be relevant, or which a prospective investor may require, in evaluations for a possible investment in the Notes. It should be read in conjunction with the Prospectus, which is available at www.Centurialnvestor.com.au/NoteOffer.

An investment in Notes is subject to investment and other risks, some of which are beyond the control of CC2F. Recipients should have regard to their relevant risks when making their decision regarding the Offer and should make their own enquiries and investigations regarding all information in this presentation and the Prospectus.

Notes are not bank deposits. There is a risk that investors could lose some or all of their money.

The recipient acknowledges that circumstances may change and that this presentation may become outdated as a result. This presentation and the information in it are subject to change without notice. CC2F is not obliged to update this presentation.

All dollar values are in Australian dollars (AU\$) unless otherwise indicated.

Not an offer

This presentation is provided for general information purposes only. It is not a product disclosure statement, prospectus, pathfinder document or any other disclosure document for the purposes of the Corporations Act and has not been, and is not required to be, lodged with the Australian Securities and Investments Commission. It should not be relied upon by the recipient in considering the merits of CC2F or the acquisition of Notes.

The information contained in this presentation does not constitute financial product advice or any recommendation. Before making an investment decision, the recipient should consider its own financial situation, objectives and needs, and conduct its own independent investigation and assessment of the contents of this presentation, including obtaining investment, legal, tax, accounting and such other advice as it considers necessary or appropriate. This presentation has been prepared without taking into account any person's individual investment objectives, financial situation or particular needs. It is not an invitation or offer to buy or sell, or a solicitation to invest in or refrain from investing in, Notes or any other investment product. The information in this presentation has been obtained from and based on sources believed by CC2F to be reliable. Past performance is not an indication of future performance.

Foreign jurisdiction restrictions

No action has been or will be taken to register the Notes or otherwise permit the offer of Notes in any jurisdiction outside of Australia and New Zealand.

The distribution of this investor presentation and the offer or sale of Notes may be restricted by law in certain jurisdictions. Nothing in this presentation is to be construed as authorising its distribution, or the offer or sale of Notes, in any jurisdiction other than Australia or New Zealand. Notes may not be offered or sold, indirectly or directly, in any jurisdiction except under circumstances that will result in compliance with any applicable law or regulations. Persons who receive this presentation outside of Australia and New Zealand must inform themselves about and observe all such restrictions.

This presentation does not constitute an offer to sell, or the solicitation of an offer to buy, any securities in the United States and may not be distributed or released in the United States. The Prospectus, the Notes offered under the Offer and the irrevocable and unconditional guarantee of the Notes given by Centuria Capital Limited have not and will not be registered under the U.S. Securities Act of 1933, as amended (Securities Act), or under the securities laws of any state or other jurisdiction of the United States, and Notes may not be offered or sold, directly or indirectly, in the United States except in compliance with the registration requirements of the Securities Act and any other applicable securities laws of any state or other jurisdiction of the United States. This presentation may not be distributed or released in the United States

Contents of this presentation

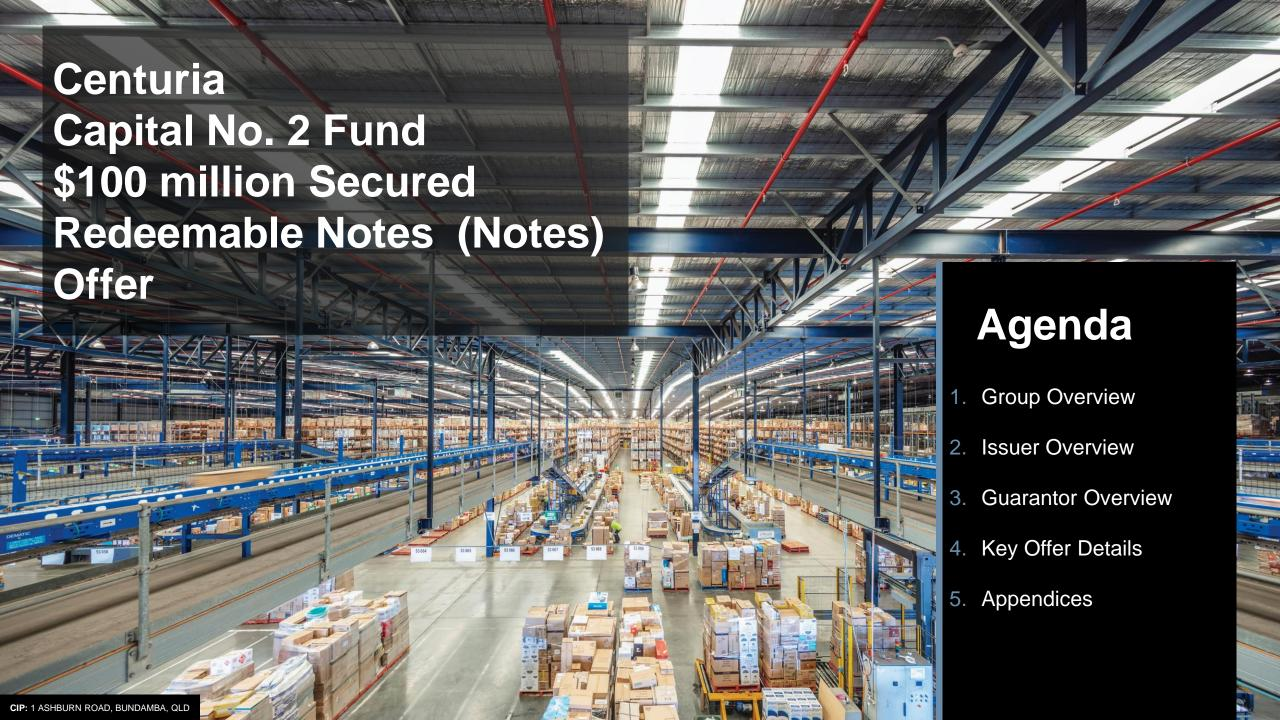
National Australia Bank Limited ACN 004 044 937, Westpac Institutional Bank (a division of Westpac Banking Corporation ACN 007 457 141), Morgans Financial Limited ACN 010 669 726 and Shaw and Partners Limited ACN 003 221 583 are the joint lead managers to the Offer (Joint Lead Managers). To the maximum extent permitted by law, CC2F, the Joint Lead Managers and their respective related bodies corporate and their respective officers, directors, employees, advisers, partners, affiliates and agents (together, the Beneficiaries) make no representation or warranty, express or implied, as to the accuracy, completeness, timeliness or reliability of the contents of this presentation. To the maximum extent permitted by law, none of the Beneficiaries accept any liability (without limitation, any liability arising from fault or negligence) for any loss whatsoever arising from the use of this presentation or its contents or otherwise arising in connection with it. CC2F and the Joint Lead Managers reserve the right to withdraw the Offer or vary the timetable for the Offer without notice, subject to the Corporations Act and ASX Listing Rules.


Non-IFRS financial information

Certain financial information or data included in, or incorporated by reference into, this presentation are non-IFRS financial information under the Australian Accounting Standards. Non-IFRS measures do not have standardised meanings prescribed by the Australian Accounting Standards and may not be comparable to similarly titled measures presented by other entities, nor should they be construed as an alternative to other financial measures determined in accordance with Australian Accounting Standards. Investors are cautioned not to place undue reliance on any non-IFRS financial information included in this presentation.

Forward looking statements

This presentation may contain forward looking statements, guidance, forecasts, estimates, prospects, projections or statements in relation to future matters (Forward Statements). Forward Statements can generally be identified by the use of forward looking words such as "anticipate", "estimates", "will", "should", "could", "may", "expects", "plans", "forecast", "target" or similar expressions. Forward Statements including indications, guidance or outlook on future revenues, distributions or financial position and performance or return or growth in underlying investments are provided as a general guide only and should not be relied upon as an indication or guarantee of future performance. No independent third party has reviewed the reasonableness of any such statements or assumptions. None of the Beneficiaries represent or warrant that such Forward Statements will be achieved or will prove to be correct or gives any warranty, express or implied, as to the accuracy, completeness, likelihood of achievement or reasonableness of any Forward Statement contained in this presentation. Except as required by law or regulation, CC2F assumes no obligation to release updates or revisions to Forward Statements to reflect any changes. The recipient should note that this presentation may also contain pro forma financial information. Any pro forma financial information provided is for illustrative purposes only and should not be relied upon as, and is not represented as being indicative of, CC2F's future financial condition and/or performance.





Group Overview

Centuria Capital Group: A leading Australasian property funds manager

Centuria

Market capitalisation¹ of \$1.6bn Included in the S&P/ASX300 Index

\$10.2bn GROUP AUM

LISTED REAL ESTATE

\$4.8bn

Centuria Office REIT ASX:COF

\$2.1bn | \$2.4bn | \$0.3bn

Centuria Industrial REIT ASX:CIP

Asset Plus Ltd² NZX:**APL**

UNLISTED REAL ESTATE

\$4.5bn

Unlisted NZ single asset funds & APF

\$1.4bn

NZ Industrial Fund

\$0.4bn

Centuria Fixed Term Funds

\$1.6bn

Centuria Diversified Property Fund

|\$0.2bn|\$0.8bn|

Centuria Healthcare Real Estate³

Centuria

Healthcare

Property Fund

INVESTMENT BONDS

|\$0.9bn

Centuria Life

Centuria Investment Bonds

Guardian Friendly Society \$0.6bn

CNI Co-Investments on balance sheet

\$219m4 (19.9%) Centuria Office REIT ASX:COF

\$254m⁴ (15.1%) Centuria Industrial REIT ASX:CIP

\$24m⁴ (19.99%) Asset Plus Ltd NXZ:APL

\$114m

Unlisted property and debt investments

\$32m

Properties held for development

Note: All figures above are in Australian dollars (currency exchange ratio of AU\$1.0705). Numbers presented may not add up precisely to the totals provided due to rounding. All figures unless otherwise stated throughout this presentation are as at 31-Dec-20.

- Based on CNI closing price at 31-Dec-20.
- 2. Includes 6-8 Munroe Lane, Albany, Auckland, NZ valuation on an as if complete basis.
- 3. Includes commenced development projects valued on an as if completed basis.
- 4. Based on the respective close prices for COF, CIP and APL at 31-Dec-20. Includes ownership by associates of Centuria Capital Group.

~80% Australia and ~20% New Zealand geographic diversification

QLD 23%

58 properties valued at \$2,094m

NSW 21%

41 properties valued at \$1,873m

ACT 4%

5 properties valued at \$389m

VIC 18%

27 properties valued at \$1,612m

TAS 0%

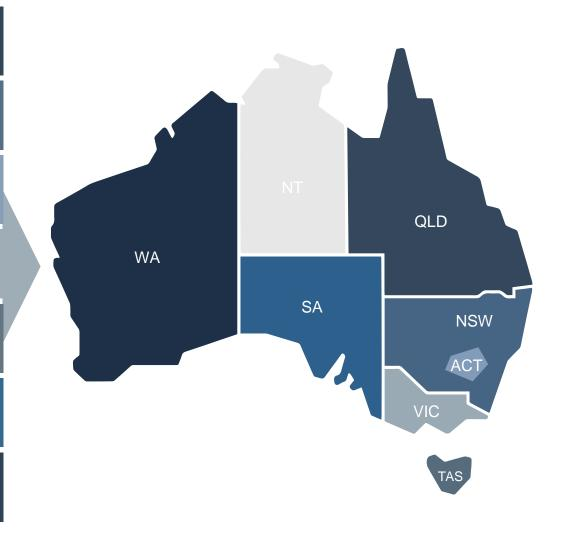
1 property valued at \$6m

SA 5%

7 properties valued at \$417m

WA 8%

22 properties valued at \$717m



AUCKLAND 16%

28 properties valued at \$1,069m

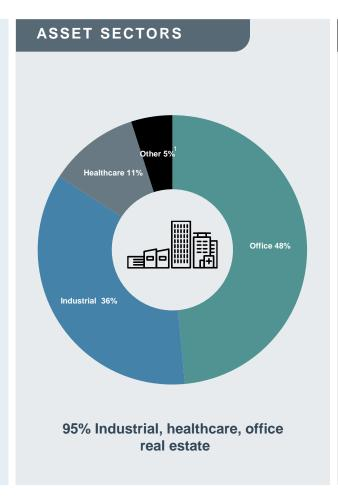
OTHER 6%

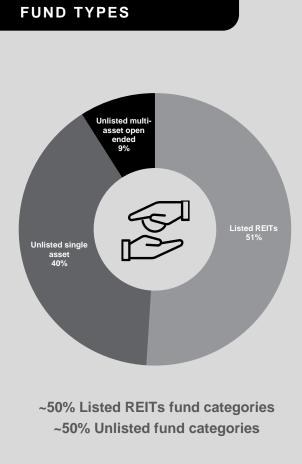
27 properties valued at \$447m



Compelling sectors, diverse fund types and capital sources

GEOGRAPHIES New Zealand 21% Australia ~80% Australia ~20% New Zealand



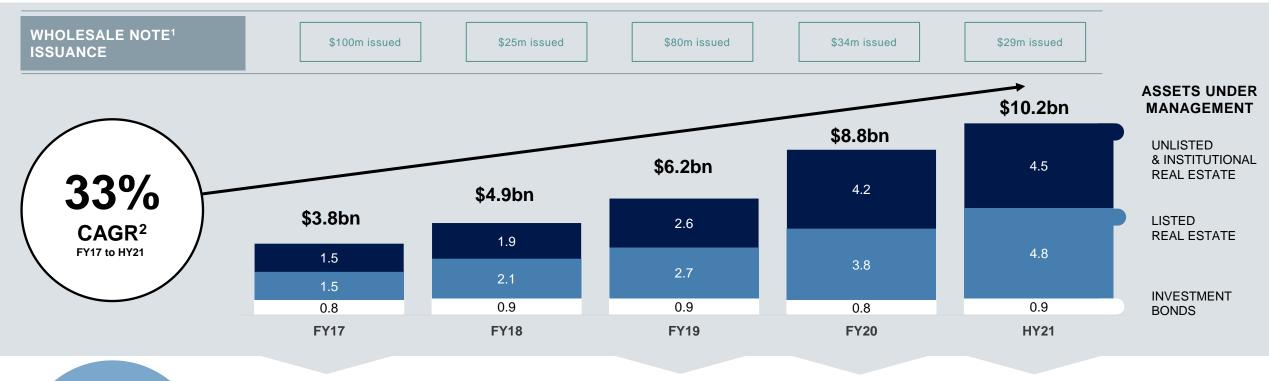




Platform expansion to \$10.2bn (+16% in HY21)

Centuria

Dual growth strategy of direct real estate & corporate acquisitions



S5.5bn of transformational initiatives



Hines

OCT 2018 / REAL ESTATE
\$645m

HEATHLEY

MAY 2019 / CORPORATE
\$620m





2. CAGR calculated from 30-Jun-17 to 31-Dec-20

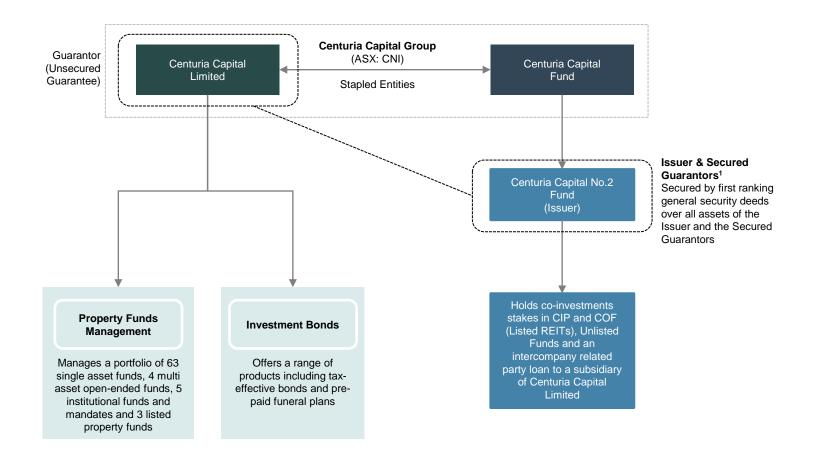
^{1.} The Issuer has previously issued unlisted, Australian dollar denominated notes to institutional and other wholesale market investors (Wholesale Notes).



SECTION TWO

Issuer Overview

Centuria Capital No. 2 Fund (Issuer) and Centuria Capital Group



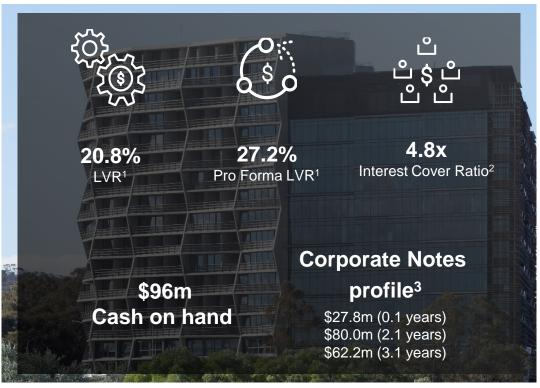
Centuria Capital No.2 Fund is a 100% owned subsidiary of Centuria Capital Fund, which is one of the stapled entities constituting CNI.

The Issuer was established in 2016 upon the initial stapling of shares in Centuria Capital Limited with units in Centuria Capital Fund (which created CNI) and was established primarily to hold strategic equity investments in a number of listed property investments managed by Centuria Capital Group entities, including Centuria Industrial REIT (ASX:CIP) and Centuria Office REIT (ASX:COF), which are Australia's largest domestic pure play industrial and office REITs listed on the ASX.

The Fund also holds investments in unlisted Centuria Capital Group managed funds.

^{1.} Secured Guarantors are Centuria Capital No.2 Industrial Fund and Centuria Capital No.2 Office Fund.

Issuer Balance Sheet and Investments



- 1. LVR calculated based on the Secured Debt (Corporate Notes in the table above) to the Total Tangible Assets of the Relevant Trusts of
- 2. The ratio of EBITDA to Finance Charges for the prior 12-month period for the Centuria Group.
- 3. Based on face value (as at Mar-21).
- 4. The Centuria Capital No. 2 Fund historical financial information presented above has been sourced from the reviewed consolidated financial statements of Centuria Capital No. 2 Fund for the six months ended 31-Dec-20.
- 5. The Notes offer of \$100m net of \$2.5m in expected offer costs will result in an increase in cash of \$97.5m with a corresponding increase in borrowings. The offer costs of \$2.5m comprise brokers' fees \$1.5m, legal advisory fees \$0.3m, regulatory lodgement and approval fees \$0.3m. ASX listing fees \$0.2m and other costs amounting to \$0.2m.
- 6. Repayment of \$27.8m relates to Wholesale Notes maturing in Apr-21. The remainder of the funds raised will be used in supporting the Centuria's REIT co-investment programme, strategic acquisitions and to accelerate the growth of the unlisted property funds
- 7. Post-balance date on 4-Mar-21, Centuria Capital No. 2 Fund issued additional capital to its immediate parent entity, Centuria Capital Fund. This resulted in an increase in issued capital of \$86.7m and a corresponding decrease in its intercompany loan balances owing to Centuria Capital Fund.

	Pro	forma Histori			Impact of equ	ity issuance
(\$m)	31 Dec-20 (Actual) ⁴	Notes Issue ⁵	Repayment of Wholesale Notes ⁶	31 Dec 20 Pro Forma Historical	Equity Issuance Post 31 Dec 20 ⁷	31 Dec 20 Post Equit Issuance
Assets						
Cash and cash equivalents	96.0	97.5	(27.8)	165.7	-	165.
Receivables	13.9	-	-	13.9	-	13.
Equity Accounted Investments	31.6	-	-	31.6	-	31.
Investment Properties	155.8	-	-	155.8	-	155.
Financial Assets at fair value	618.6	-	-	618.6	-	618.
Property held for development	1.3	-	-	1.3	-	1.
Total Assets	917.2	97.5	(27.8)	986.9	-	986.
Liabilities						
Payables	93.3	-	-	93.3	(86.7)	6.
Interest rate swaps at fair value	0.8	-	-	0.8	-	0.
Corporate Notes ⁸	167.1	97.5	(27.8)	236.8	-	236.
Other Borrowings	83.9	-	-	83.9	-	83.
Total Liabilities	345.1	97.5	(27.8)	414.8	(86.7)	328.
Non controlling interests	40.9	-	-	40.9	-	40.
Net Assets	531.2	-	-	531.2	86.7	617.
Loan to Value Ratio (LVR)	31 Dec-20 (Actual) ⁴	Notes Issue ⁵	Repayment of Wholesale Notes ⁶	31 Dec 20 Pro Forma Historical	Equity Issuance Post 31 Dec 20 ⁷	31 Dec 20 Post Equit Issuance
Total Assets	917.2	97.5	(27.8)	986.9	-	986.
Less: Investment properties not part of security pool	(155.8)	-	-	(155.8)	-	(155.8
Add back: Investments in controlled properties at fair value	29.0	-	-	29.0	-	29
Adjustment to total assets from controlled properties and fair value adjustments	12.2	-	-	12.2	-	12
Adjusted Total Tangible Assets	802.6	97.5	(27.8)	872.3	-	872
LVR (%)	20.8%			27.2%		27.2
LVR Covenant (%)	65.0%			65.0%		65.0

^{8.} Corporate Notes relate to previously issued Wholesale Notes and Notes.

Issuer Security Pool Asset Reconciliation

Centuria

Notes secured by c.\$800 million of Tangible Assets

Co-Investment (\$m)	Ownership (%)	Units Held (m)	Unit Price (\$)	Carrying Value 31-Dec-20	Indicative Distribution Income <i>Prior 12 months</i>
Financial Assets				618.6	39.5
Centuria Industrial REIT ¹	10.59%	58.3	\$3.09	180.2	9.5
Centuria Office REIT ¹	14.78%	76.0	\$2.14	162.7	13.1
Centuria Healthcare Direct Medical Fund No. 2	8.38%	12.5	\$1.07	13.3	0.7
Other investments	Various	n/a	n/a	9.7	0.2
Other related party investments	Various	n/a	n/a	3.4	0.8
Interest bearing related party loan	n/a	n/a	n/a	249.3	15.2
Equity Accounted Investments				31.6	1.5
Centuria Diversified Property Fund	24.27%	22.8	\$1.39	31.6	1.5
Other				111.2	0.3
Cash, Cash Equivalents and Receivables				109.9	0.3
Property Held For Developments				1.3	-
Total				761.4	41.3
Add: Investments in controlled properties at fair value				29.0	-
Adjustment to total assets from controlled properties and fair value adjustments				12.2	-
Adjusted Total Tangible Assets				802.6	41.3

Note: All figures above are in Australian dollars. Numbers presented may not add up precisely to the totals provided due to rounding.

^{1.} Based on the respective close prices for COF and CIP as at 31-Dec-20. Excludes interests held through Benefit Funds.

Listed real estate: A platform of pure-play and value-add REITs





Includes associates of Centuria Capital Group

Based on the respective COF, CIP and APL close prices on 31-Dec-20



COF:

Australia's largest pure play office REIT

- HY21 FFO of 11.2cpu, distributions of 8.3cpu delivered
- FY21 FFO guidance of 19.4-19.9 cpu, distribution guidance of 16.5cpu


KEY METRICS		HY21	FY20
Number of assets	#	23	23
Book value	\$m	2,032.4	2,053.3
WACR	%	5.90	5.93
NLA	sqm	304,413	304,586
Occupancy by income	%	91.5	98.2
WALE by income	yrs	4.5	4.7
Average NABERS energy rating (by value)	Stars	4.8	4.8
Average NABERS water rating (by value)	Stars	4.0	_3
Gearing ¹	%	33.22	34.5
Interest Cover Ratio	Times	7.62	6.3
Weighted average debt expiry	Year	2.8 ²	3.3




CIP: Australia's largest domestic pure play industrial REIT

- HY21 FFO of 8.8cpu, distributions 8.5cpu delivered
- FY21 FFO guidance increased to no less than 17.6cpu, distribution guidance of 17.0cpu

KEY METRICS		HY21	FY20
Number of assets	#	59	50
Book value	\$m	2,399	1,602
WACR	%	5.42	6.05
GLA	sqm	1,047,685	945,611
Average asset size	sqm	17,757	19,298
Occupancy by income	%	97.7	97.8
WALE by income	yrs	9.8	7.2
Gearing ¹	%	29.6	27.2
Interest Cover Ratio	Times	5.8	5.2
Weighted average debt expiry	Year	3.3	3.3



- Gearing is defined as total borrowings less cash divided by total assets less cash and goodwill
- 2. Adjusted to include the proceeds from the sale of 465 Victoria Avenue, Chatswood NSW
- 3. Not reported



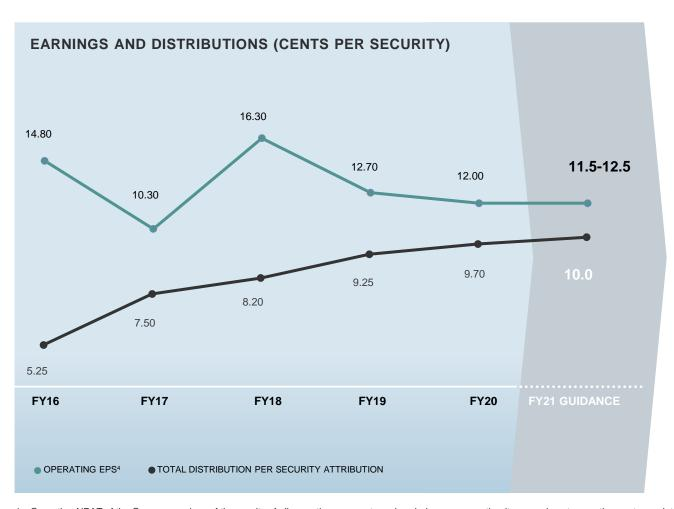
SECTION THREE

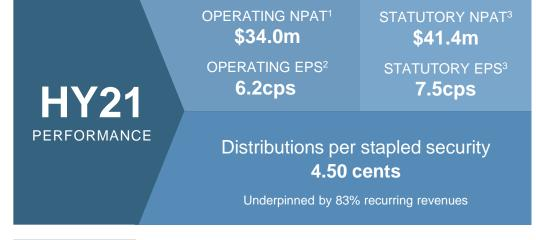
Guarantor Overview

Centuria Capital Group HY21 earnings and distributions

Centuria

FY21 Distribution guidance upgraded to 10.0cps







Operating earnings per stapled security range 11.5 - 12.5 cents

(up 9.1% from initial FY21 guidance4)

Distributions per stapled security upgraded to 10.0 cents

(up 17.6% from initial FY21 guidance⁵)

- 1. Operating NPAT of the Group comprises of the results of all operating segments and excludes non-operating items such as transaction costs, mark to market movements on property and derivative financial instruments, the results of Benefit Funds. Controlled Property Funds and share of equity accounted net profit in excess of distributions received.
- 2. Operating EPS is calculated based on the Operating NPAT of the Group divided by the weighted average number of securities.
- 3. Attributable to CNI securityholders.
- 4. Initial FY21 operating EPS guidance of 10.5 11.5 cents announced on 12-Aug-20. Upgraded FY21 EPS guidance range of 11.5-12.5cps announced on 22-Oct-20. FY21 guidance % increase based on upgraded FY21 guidance midpoint of 12.0cps.
- 5. Initial FY21 DPS guidance of 8.5 cents announced on 12-Aug-20. FY21 DPS guidance upgraded to 9.0cps on 22-Oct-20. FY21 DPS guidance upgraded to 10.0cps on 10-Feb-21.

Expanded platform enhances fee generation for the Centuria Capital

Centuria

Group HY21 operating recurring revenue of 83%



Operating Profit by Segment	HY21 (\$m)	HY20 (\$m)	
Property funds management ¹	20.6	17.6	
Performance fees	13.6	21.5).
Co-investments earnings	17.4	15.3	· ·
Investment bonds management	0.6	1.3	
Corporate segment	(6.3)	(5.5)	
Operating profit before interest and tax	45.9	50.2	
Finance costs ²	(6.2)	(6.9)	
Operating profit before tax	39.7	43.3	
Operating tax expense	(5.7)	(9.9)	···.,
Operating profit after tax ³	34.0	33.4	
Operating EPS (cents per stapled security) ⁴	6.2	8.1	·····

Profit increase of 17% reflects larger real estate platform

HY21 performance fee income in line with expected fund expiry dates. \$0.4m of performance fee cash collected in HY21. \$22.3m of latent un-recognised performance fees

Continued returns from re-investment strategy to support core earnings growth

Decline in earnings due to lower prevailing interest rates impacting capital guaranteed product returns

Lower tax expense due to lower performance fee contribution

Reflects lower performance fee contributions and change in weighted average number of securities⁵

- Excluding performance fees.
- 2. Excluding reverse mortgages borrowing costs.
- 3. Operating NPAT of the Group comprises of the results of all operating segments and excludes non-operating items such as transaction costs, mark to market movements on property and derivative financial instruments, the results of Benefit Funds, Controlled Property Funds and share of equity accounted net profit in excess of distributions received
- 4. Operating EPS is calculated based on the Operating NPAT of the Group divided by the weighted average number of securities.
- 5. Weighted average number of securities at 31-Dec-20: 548,716,231 (at 31-Dec-19: 413,183,062).

Recycling larger Centuria Capital Group Balance Sheet to grow platform



Operating Balance Sheet	HY21 (\$m)	FY20 (\$m)
Assets		
Cash and cash equivalents	168.0	149.5
Receivables	124.6	65.5
Financial assets	584.8	523.1
Other assets	10.3	12.4
Deferred tax assets	37.6	39.5
Property held for development	32.3	31.3
Equity accounted investments	33.4	33.0
Right of use asset	20.0	21.4
Intangible assets	281.0	280.1
Total Assets	1,292.0	1,155.8
Liabilities		
Payables	50.8	70.7
Borrowings	194.5	180.3
Interest rate swap at fair value	33.9	32.8
Call/Put option liability	21.1	17.2
Lease liability	21.7	22.6
Provisions, deferred tax and other liabilities	44.7	41.5
Total Liabilities	366.7	365.1
Non controlling Augusta interests	-	56.4
Net assets	925.3	734.3
NAV (\$/per security¹)	1.54	1.44
Operating gearing ratio ²	2.4%	3.1%

^{1.} Number of securities on issue at 31-Dec-20: 600,236,123 (at 31-Dec-19: 448,839,027).

^{2.} Gearing ratio is calculated based on (operating borrowings less cash) divided by (operating total assets less cash).



SECTION FOUR

Key Offer Details

Key Secured Redeemable Note Terms Applicants should read the Prospectus in full for all the offer terms and risk factors

Issuer	Centuria Funds Management Limited as trustee of the Centuria Capital No. 2 Fund	
Secured Guarantors	Centuria Investment Holdings Pty Ltd as trustee of the Centuria Capital No.2 Office Fund; and Centuria Investment Holdings Pty Ltd as trustee of the Centuria Capital No.2 Industrial Fund	
Security	Notes are secured under first ranking security over the assets of the Issuer and certain subsidiaries of the Issuer	
Guarantee	The Issuer's obligation to repay the Notes and pay Interest is guaranteed by Centuria Capital Limited (ASX:CNI)	
Size of Offer	\$100 million with the ability to raise more or less	
Indicative Maturity Date	20 April 2026	
Interest rate	Floating interest rate equal to the Bank Bill Rate plus the Margin	
Indicative Margin	[4.25% - 4.50%]	
Interest payments	Quarterly in arrears	
Convertible	No	
Redemption and repayment	 By Issuer: On Optional Redemption Dates: 18 months prior to Maturity Date at 101%; 12 and 6 months prior to the Maturity Date at 100% On certain Asset Disposals On a Tax event By noteholder: On a Change of control event at 105% 	
Financial covenants	 Maximum loan to valuation ratio of 65%; Interest cover ratio greater than 2.0 (tested at the Centuria Capital Group level if additional financial indebtedness is incurred by the Issuer) 	
Negative pledge	The Notes will have the benefit of a negative pledge given by the Issuer and Secured Guarantors	
Ranking	The Notes will rank equally among themselves, with the Wholesale Notes and in priority to all unsecured obligations of the Issuer, except liabilities mandatorily preferred by law	
Eligible investors	Retail investors in Australia and New Zealand	
Disclosure document	Prospectus under chapter 6D Corporations Act	
Listing	Application has been made for admission of the Issuer to the Official List as an ASX Debt Listing and for Notes to be quoted on ASX	

Key Dates

KEY DATES FOR THE OFFER	DATE
Record Date for Eligible Securityholders	7.00pm on 12 March 2021
Prospectus Date	22 March 2021
Bookbuild to determine the Margin	29 March 2021
Announcement of the Margin	29 March 2021
Lodgement of Replacement Prospectus with ASIC	30 March 2021
Opening Date for the Offer	30 March 2021
Closing Date for the Securityholder Offer	5.00pm on 14 April 2021
Closing Date for the Broker Firm Offer	5.00pm on 14 April 2021
Issue of Notes	20 April 2021
Notes begin trading on ASX (normal settlement basis)	21 April 2021
Expected dispatch of holding statements	22 April 2021

This timetable is indicative only and may change. The Issuer, in consultation with the Joint Lead Managers, reserves the right to vary any and all of the above dates and times without notice (including, subject to the ASX Listing Rules and the Corporations Act), to close the Offer early, to extend the Offer Period, to accept late Applications (either generally or in particular cases), or to cancel or withdraw the Offer, in each case without notifying any recipient of this Prospectus or Applicants. If the Offer is cancelled or withdrawn before the issue of Notes, then all Application Money will be refunded in full (without interest) as soon as practicable in accordance with the requirements of the Corporations Act.

Investors are encouraged to submit their Applications as soon as possible after the Offer opens.

Unless otherwise indicated, all times are Sydney time.

KEY DATES FOR NOTES	DATE
First Interest Payment Date ¹	20 July 2021
Maturity Date	20 April 2026

^{1.} Interest Payments are scheduled to be paid quarterly in arears on the Interest Payment Date seing 20-Jul, 20-Oct, 20-Jan, and 20-Apr each year. If any Interest Payment Date is not a Business Day, then the Interest Payment Date will occur on the next Business Day.

Key Risks associated with Notes

Applicants should read the Prospectus in full including Section 6 – Risks for more information on Risks associate with the Notes

1.1	
Topic	Summary
Shortfall on winding-up	 There may be a shortfall of funds to pay all amounts ranking senior to or equally with Notes in an event of a winding-up of the Issuer. This would result in Noteholders not receiving any payment if claims ranking senior to Notes were not satisfied in full, or otherwise not receiving payment in full.
Changes in Interest Rate	 The Interest Rate is a floating rate, equal to the sum of the Bank Bill Rate plus the Margin. The Bank Bill Rate will fluctuate and therefore the Interest Rate will fluctuate. Over the term of the Notes, the Interest Rate may be lower or higher than the initial Interest Rate on the Issue Date. If the Interest Rate decreases, there is a risk that the return on Notes may become less attractive compared to returns on other investments, including investments that carry fixed interest rates. The Issuer does not guarantee any particular rate of return on Notes.
Redemption of Notes by Issuer	 The Redemption Amount may be less than the current market value of Notes at the time of redemption. The timing of redemption of Notes may not accord with a Noteholder's individual financial circumstances or tax position.
Limited rights for Noteholders to request or require redemption	 Noteholders have no right to request or require redemption of Notes before 20 April 2026 (the Maturity Date), unless an Event of Default occurs and is subsisting, and other conditions are met, or on a Change of Control Event and other conditions are met. Unless redeemed by the Issuer, Noteholders can only realise their investment in Notes by a sale on ASX, a private sale (off-market) or on the Maturity Date. There is a risk that the sale price on ASX or under private sale will be less than the Issue Price or market value of Notes. Brokerage fees may also be payable if Notes are sold through a broker.
No limitation on issuing equal ranking securities	• Subject to compliance with certain financial covenants contained in the Terms and in the terms of the Wholesale Notes, the Directors are at all times authorised to issue further notes (whether redeemable or not) or other securities that rank equally with or behind Notes, whether in respect of distributions or dividends, ranking on a winding-up or otherwise.

Topic	Summary
The market price for Notes may fluctuate	 The market price of Notes may fluctuate and they may trade below the Face Value due to various factors, including investor perceptions, global economic conditions, interest rates, credit spreads, movements in the market price of senior or other subordinated debt.
Liquidity of trading in the Notes is not certain	 The Issuer will apply for admission to the Official List and for Notes to be quoted on ASX. However, Notes will have no established trading market when issued and a trading market may never develop. Insufficient liquidity may have an adverse effect on a Noteholder's ability to sell their Notes and Notes may trade at a market price below their Face Value.
Noteholders' enforcement rights may be restricted	• Enforcement of Noteholders' rights requires the taking of action by the Trustee. The Trustee is not bound to take any action under the Note Trust Deed unless it is directed to do so in writing by the requisite number of Noteholders. The Trustee's liability is limited and the Trustee will be indemnified against any expense or liability that it may incur by acting in its capacity as trustee of the Centuria Capital Retail Note Trust out of the Note trust established under the Note Trust Deed.
The Issuer may fail to pay Face Value, Interest or other amounts	 There is a risk that the Issuer may not pay when scheduled or default on payment of some or all of the Face Value, Interest or other amounts payable on Notes. If the Issuer does not pay the amount owing, Noteholders may lose some or all of the money invested in Notes.
The Issuer may alter the Terms under certain circumstances	Subject to the Terms, the Issuer may, without the consent of the Noteholders, alter the Terms in certain circumstances.
There may be tax consequences from investing in Notes	 An investment in the Notes has taxation consequences for Noteholders, which will depend on their individual circumstances. A general description of the Australian and New Zealand taxation consequences of investing in Notes is set out in the Prospectus, however, the relevant taxation authority may take a different view to the conclusions set out in Prospectus.

Key Risks associated with the Issuer and Centuria Capital Group

Applicants should read the Prospectus in full including Section 6 – Risks for more information on Risks associate with the Issuer and Centuria Capital Group

Topic	Summary
Property sector risks	 Centuria Capital Group is subject to the prevailing property market conditions in the sectors in which each of the funds under the management of Centuria Capital Group operates and the jurisdiction in which each of its funds' assets are located. The demand for property as an asset class changes over time and can be influenced by general economic factors such as interest rates and economic cycles.
Property liquidity	 The property assets to which Centuria Capital Group and the funds managed by Centuria Capital Group are exposed are, by their nature, illiquid investments. There is a risk that Centuria Capital Group may not be able to realise property assets within a short period of time or may not be able to realise property assets at valuation including selling costs, which could materially adversely affect the financial performance of Centuria Capital Group.
Realisation risk	 The ongoing value of properties held by funds managed by Centuria Capital Group may fluctuate due to a number of factors. There is no guarantee that a property will achieve a capital gain on its sale or that the value of the property will not fall as a result of the assumptions on which the relevant valuations are based proving to be incorrect.
Regulatory Risk	 Centuria Capital Group operates in a highly regulated environment and it, and the Centuria Capital Group funds management business is subject to a range of industry specific and general legal and other regulatory controls. Regulatory breaches may affect Centuria Capital Group's operational and financial performance, through penalties, liabilities, restrictions on activities and compliance and other costs.
COVID-19	The real estate sector has been affected by relief measures in response to COVID-19 (which, depending upon the relevant jurisdiction, include eviction moratoriums, restrictions on rent increases, entitlements to rent renegotiations and obligations to act in good faith). These relief measures may individually or collectively have an adverse impact on the financial performance of the Centuria Capital Group and the Issuer.

Торіс	Summary
Funds management	 Centuria Capital Group manages a number of funds on behalf of third party investors. The majority of Centuria Capital Group's income is derived from fees calculated with reference to the value of funds under the management of its funds management business. Centuria Capital Group's financial performance may be adversely affected if it was not able to appropriately respond to the risks affecting the funds management business.
Reliance on third party equity	As a fund manager, growth in Centuria Capital Group's earnings may be affected by the ability of Centuria Capital Group to establish new listed or unlisted funds.
Co-Investments	 Centuria Capital Group's long term strategy is to continue holding co-investments in a number of the funds it manages. Such investments are subject to the general investment risks outlined above.
Funding	 Centuria Capital Group and funds managed by its funds management business rely on access to various sources of capital, along with the refinancing and/or variation of existing debt facilities. An inability to obtain the necessary funding or refinancing on acceptable terms and at commercial rates or a material increase in the costs of such funding may have an adverse effect on Centuria Capital Group's performance or financial position.
Acquisition risks	 Centuria Capital Group has a significant potential acquisition pipeline that it is pursuing in order to drive future growth of the business. There is no guarantee that Centuria will be able to execute all current or future acquisitions. If current or future acquisitions are not successfully integrated with Centuria Capital Group's existing business, the financial performance of Centuria Capital Group could be materially adversely affected.



SECTION FIVE

Appendices

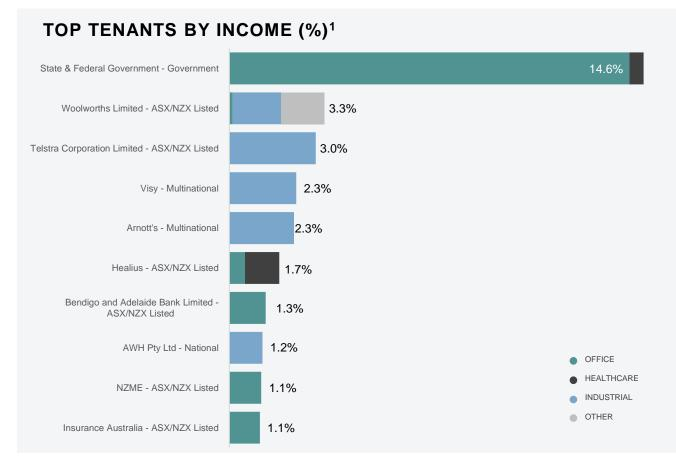
Quality assets generating broad Group income streams

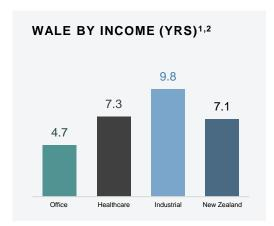
Centuria

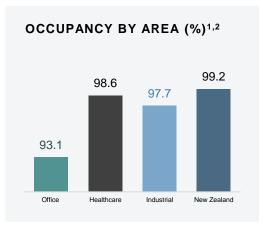
Integrated management capabilities lead to strong asset management success

FUNDS DEVELOPMENT ASSET LEASING **FACILITIES PROPERTY TRANSACTION MANAGEMENT MANAGEMENT** MANAGEMENT **MANAGEMENT** MANAGEMENT **MANAGEMENT** MANAGEMENT



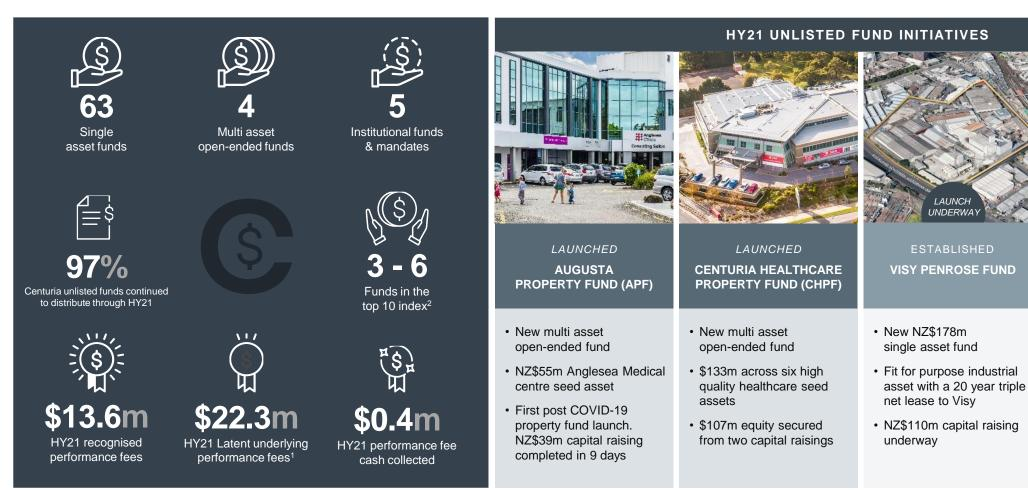






Unlisted real estate: Expanding platform for our investor networks

Centuria



UNDERWAY ESTABLISHED

- **CENTURIA INDUSTRIAL INCOME FUND (CIIF)**
- New \$63m fixed term industrial fund
- 3 quality Australian industrial properties
- · \$40m capital raising oversubscribed

- 1. The underlying property funds managed by Centuria Capital Group have accrued total performance fees of \$43.8m as at 31-Dec-20. \$21.3m of this amount has been recognised life to date with the latent unrecognised performance fees being \$22.3m.
- 2. At least three funds in the Top 10 in The Property Council of Australia Unlisted Retail Quarterly Property Fund Index to 31-Dec-20 each previous quarter for the last eighteen quarters (overall investment for the twelve months to the end of each quarter).

A record half year of Group expansion

Centuria

Strong performance despite COVID-19 global pandemic

CORPORATE

HY21 EARNINGS & DISTRIBUTIONS DELIVERED

GROUP AUM EXPANSION TO \$10.2bn (HY21 +16%) Strong corporate acquisition contributions

INCREASED MARKET RELEVANCE

REAL ESTATE

STRONG HY21 REAL ESTATE AUM EXPANSION

RECORD HALF FOR ACQUISITIONS

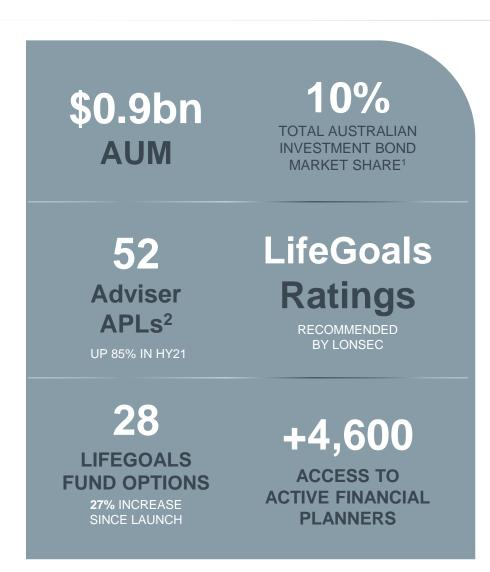
LISTED & UNLISTED REAL ESTATE MOMENTUM

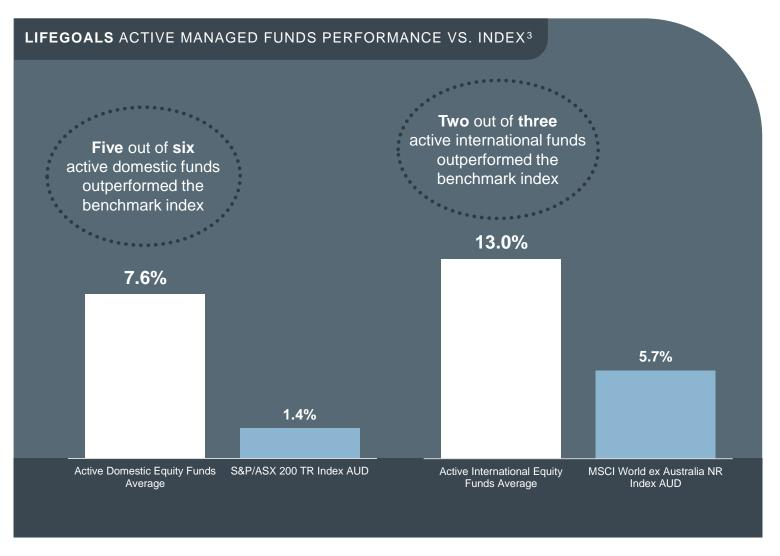
- HY21 operating EPS of 6.2cps (FY21 guidance¹ 11.5-12.5cps)
- HY21 DPS of 4.5cps (FY21 guidance upgraded to 10.0cps, +17.6% on initial² guidance)
- Centuria Industrial REIT AUM expanded to \$2.4bn (+50%)
- Centuria Healthcare AUM expanded to \$0.9bn (+29%)
- NZ AUM expanded to \$2.1bn (+24%)
- CNI GICS re-classification to Diversified Real Estate
- MSCI small cap index inclusion
- CNI is well positioned for inclusion in the S&P/ASX200 Index
- Significant growth to \$9.3bn (+16%)
- Listed real estate to \$4.8bn (+18%)
- Unlisted real estate to \$4.5bn (+7%)
- \$1.5bn across 24 industrial, healthcare and development assets
- (ASX:CIP) and (ASX:COF) distributions delivered in line with FY21 guidance
- CIP FY21 FFO earnings guidance upgraded, S&P/ASX200 Index inclusion
- \$0.5bn of industrial and healthcare secured across four unlisted funds



- 1. Initial FY21 operating EPS guidance of 10.5-11.5 cents announced on 12 August 2020. Upgraded FY21 EPS guidance range of 11.5-12.5cps announced on 22-Oct-20.
- 2. Initial FY21 DPS guidance of 8.5 cents announced on 12-Aug-20. FY21 DPS guidance upgraded to 9.0cps on 22 October 2020. FY21 DPS guidance upgraded to 10.0cps on 10-Feb-21.

Investment bonds: Transforming contemporary bond options





^{1.} QDS report 30-Sep-20.

^{2.} Approved product lists.

^{3.} Lonsec Research Pty Ltd.

Continuing to build out Centuria LifeGoals

Centuria

ASSETS UNDER MANAGEMENT

	HY21	FY20	HY21 CHANGE (%)	HY20
Prepaid funeral plans (Guardian) ¹	551.0	520.9	5.8%	550.0
Capital Guaranteed (Centuria Life)	159.8	166.8	-4.2%	182.4
Unitised Bonds (Centuria Life)	132.5	127.3	4.1%	147.7
Centuria LifeGoals	23.2	20.9	11.0%	4.4
TOTAL	866.5	835.9	3.7%	884.5

FLOWS HY21

APPLICATIONS	REDEMPTIONS
14.9	-18.8
0.6	-7.3
2.7	-3.8
2.9	-0.9
21.1	-30.8



CENTURIA LIFEGOALS FUND MANAGERS





























MI





Select ESG commitments across Centuria's platform





- 26% of COF's portfolio produces solar electricity
- Solar panels at 4 healthcare assets annual emission reduction equivalent to removing 370 cars or planting ~85,200 trees
- Assessing opportunities for healthcare portfolio further solar panel installations and rainwater tanks
- CIP Hoepner Street development on target to be certified as one of the first 5 Star, Green Star as-built industrial properties in Australia
- 13 Garden Street, Eveleigh, NSW achieved first Centuria 6 Star NABERS energy rating
- 6 Munroe Lane, Albany, NZ development assessing opportunities for a 5 Star, Green Star Rating
- Eastgate, Christchurch, NZ seismic assessment completed



- Launch of Centuria values
- Approximately \$150,000 raised for St Lucy's Special Education School in 2020
- Over 300 volunteer hours undertaken by Centuria employees in 2020
- Supporting Keystone New Zealand Property Education Trust, assisting students undertaking property related tertiary studies
- Three new LifeGoals Funds launched with ESG investment approach and philosophy
- Centuria Property Services established a COVID-19 taskforce for business continuity, ongoing tenant engagement and wellbeing



- Enhancing board diversity and independence re-constitution of CPFL and CP2L responsible entity boards
- Modern slavery policy review underway human rights and modern slavery across Centuria's supply chain
- Integration of Augusta progressing ahead of schedule despite COVD-19 operating impacts
- FY21 and FY22 updated STI and LTI structure introduced for senior executives
- Updated Group diversity policy